Architecture Research 2014, 4(1A): 15-26 DOI: 10.5923/s.arch.201401.03

Trends in Urbanisation: Implication for Planning and Low-Income Housing Delivery in Lagos, Nigeria

Akunnaya Pearl Opoko*, Adedapo Oluwatayo

Department of Architecture, Covenant University, Ota, Ogun State, Postcode 110001, Nigeria

Abstract Urbanization is a global phenomenon which is currently sweeping through developing countries like a wild fire. As a result of the magnitude and speed of urbanization in these countries many governments appear overwhelmed and unable to cope with its challenges. Consequently, basic infrastructure and services are rarely provided as urban growth proceeds haphazardly with severe threats to the well-being of the people and society. Lagos, Nigeria is one of the largest urban areas in the developing world which is currently grappling with the challenges of urbanization especially in the area of housing provision. The present work has been motivated by the current severe inadequate housing in Lagos. It is based on extensive literature review and archival retrieval of historical documents. The paper identified some salient features of the urbanization process in Lagos, Nigeria and the challenges they pose to adequate housing. These include rapid population growth and changing demographic structure; poverty and unemployment; difficulties in accessing housing delivery inputs; and lack of adequate capacity on the part of government. The paper further examined the implications of these challenges for providing housing especially for poor households and concluded that urbanization of developing cities if properly managed should bring about economic and social development.

Keywords Urbanization, Low-income, Households, Housing delivery, Lagos

1. Introduction

Urbanisation is not a recent phenomenon. Since the early 1800s, movements of people especially from the rural areas to more urban areas have been recorded [1]. Consequently, population of people residing in urban areas increased from 13% in 1900 to 49% in 2005 [2]. Numerically, this represented a move from 220 million people in 1900 to 3.2 billion people in 2005. By 2011, there were already 480 cities with populations in excess of one million as against 80 of such cities in 1950. Currently, more than half of the world's population lives in cities [3], [2]. More than three billion people currently reside in urban centers and this figure is expected to rise to five billion by 2050. Perhaps most striking is the fact that most of the population growth in the coming decades will occur in low- and middle-income countries [1]. Africa is reportedly a late starter in the urbanization race [4]. However, it is urbanizing at such an alarming rate that predictions suggest Africa will enter the urban age around 2030 when half of Africans will live in urban areas [5], [4]. Nigeria is notably the most populous African nation and predicted to drive this population growth [6]. At current growth rate, one of its cities, Lagos will be the

Urbanization is driving the economies of most of the nations of the world especially developed nations [8]. Living in cities offers individuals and families a variety of opportunities [2]. It brings with it possibilities of improved access to jobs, goods and services for poor people in developing countries and beyond as globalization connects cities world-wide [1]. Being hubs for civilizations and culture and with their unquestionable potential, they are expected to offer employment, shelter, stability, prosperity, security, social inclusion and more equitable access to the services. All these, according to [5] would make lives safer, healthier, sustainable and more convenient.

Urbanization in developing countries has followed a different trajectory from the above premise, leaving many overwhelmed urban residents and their governments in frustration, despair and confusion [9]. The physical manifestations of rapid urbanization in many developing countries like Nigeria are often chaotic and reflective of the profound and far-reaching demographic, social and economic transformations occurring in these countries. Unfortunately, the opportunities of urbanization are lost due to lack of adequate resources, basic infrastructure, services and well-conceived planning [5]. Urbanization process in consequently Africa has been described "pseudo-urbanization" [9]. It is in the light of this that this paper examines the urbanization phenomenon and its

third largest city in the world with a population of over 24m by 2020 [7].

^{*} Corresponding author: pearlopoko@yahoo (Akunnaya Pearl Opoko) Published online at http://journal.sapub.org/arch Copyright © 2014 Scientific & Academic Publishing. All Rights Reserved

implications for low-income housing in Lagos, Nigeria. This has become necessary in view of the critical role housing plays in the life of an individual and society at large. Housing provides shelter for man and his belongings from inclement weather and intruders.

2. The Nature and Scope of Urbanisation

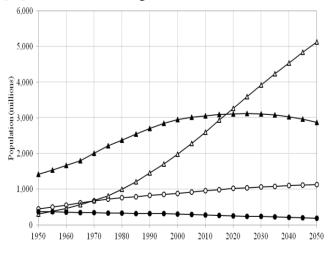
Urbanization is a global phenomenon that has transformed and continues to alter landscapes and the ways in which societies function and develop [3]. Cities offer the lure of better employment, education, health care, and culture; and they contribute disproportionately to national economies [8]. Urbanization is one of the major demographic and economic phenomena in developing countries, with important consequences for economic development, energy use, and well being [2]. According to [10], definitions of "urban" vary from country to country. Basically, urbanization is the shift from a rural to an urban society, and involves an increase in the number of people in urban areas during a particular period [8], [2]. The United Nations Habitat in 2006 described it as the increased concentration of people in cities rather than in rural areas [11]. Urbanization is the outcome of social, economic and political developments that lead to urban concentration and growth of large cities, changes in land use and transformation from rural to metropolitan pattern of organization and governance. Urbanization also finds expression principally in outward expansion of the built-up area and conversion of prime agricultural lands into residential and industrial uses. This process usually occurs when a nation is still developing. The trend toward urbanization is a worldwide phenomenon, [2].

According to [12], London was the major city of the world in the nineteenth century, being the first to reach the population of one million, a feat not attained by Paris until the mid-nineteenth century, New York until 1871, Berlin until 1880 and Vienna until 1885. Outside Europe the largest cities were Tokyo and Beijing. Today, the distribution of the world's largest cities is markedly different being dominated by cities in developing countries. UN (2012) revealed that by 2011 only three cities from the developed countries, namely Tokyo (37.2 million), New York (20.4 million) and Los Angeles (13.4 million) were among the world's top twenty cities. Lagos (11.2 million), Nigeria was ranked 19th.

Literature suggests three features which distinguish the current trend of global urbanization. Firstly, it is taking place mainly in developing countries; secondly it is occurring rapidly and thirdly the severance of its occurrence and impact appear unevenly distributed across the globe, as [13] observed. Between 2011 and 2030, it is projected that the urban population of Ukraine will decline by 2 million and that of Bulgaria by 0.2 million [6]. Similarly, between 2030 and 2050, more countries like Japan, the Russian Federation, the Republic of Korea and Ukraine will experience varying degrees of reductions in their urban populations. Thus while

many developed countries are either growing very slowly or are on the decline, populations of developing countries are growing rapidly [14]. The world urban population is expected to increase by 72 per cent by 2050, from 3.6 billion in 2011 to 6.3 billion in 2050. Virtually all of the expected growth in the world population will be concentrated in cities of developing countries whose population is projected to increase from 2.7 billion in 2011 to 5.1 billion in 2050 [6]. Lagos, Nigeria, for example is projected to have a population of 18.9 million which will place it as the 11th most populous city. This implies that most of the expected urban growth will actually take place in developing countries. Unfortunately, these are the countries that are ill-equipped to handle such enormous surge in population. Consequently, majority of the population increase will be accommodated via informal strategies.

Amongst continents and even within a country or a city. urban growth is not uniform. Although the world has attained the 50% urbanization in 2007, Asia will achieve that feat by 2020, while Africa is likely to reach the 50 per cent urbanization rate benchmark in 2035 [6]. According to the 2011 Revision of the World Urbanization Prospects the urban areas of the world are expected to gain 1.4 billion people between 2011 and 2030, 37 per cent of which will come from China (276 million) and India (218 million). The report predicts that between 2030 and 2050 another 1.3 billion people will be added to the global urban population. With a total addition of 121 million people, Nigeria will be the second major contributor next to India (270 million). Together, these two countries are expected to account for 31 per cent of urban growth during 2030-2050 [6]. Such rapid growth of the population of the less developed regions, [10] combined with the near stagnation of the population in the more developed regions implies that the gap in the number of urban dwellers between the two will continue to increase [14]. This is evident in Figure 1.



−O—More developed regions - Urban population — Less developed regions - Urban population

→ More developed regions - Rural population → Less developed regions - Rural population

Figure 1. Urban and Rural Populations by Development Group, 1950-2050. Source: UN (2012)

2.1. Major Causes of Urbanization

Several factors are responsible for urbanization. These include population dynamics, economic growth, legislative designation of new urban centers and increases in densities of rural trading centers. Early urbanization was attributed to the push and pull factors of rural-urban migration. Early migrants, usually males, went to the city in search of job and better life. Even in modern times, the lure of the city and the opportunities it should offer continue to be a major driving force of urbanization in many countries, [13], [15], [2]. In Africa, most people move into the urban areas because they are 'pushed' out by factors such as poverty, environmental degradation, religious strife, political persecution, food insecurity and lack of basic infrastructure and services in the rural areas or because they are 'pulled' into the urban areas by the advantages and opportunities of the city including education, electricity and water.

Over the years, it has been argued that urban growth is attributable to natural growth, [13], [15], and [16]. [16] identifies demographic trends especially declining mortality rates in most developing countries which have not been matched by a corresponding decline in fertility. According to [15], research indicates that natural increase can be responsible for about 60% of urban population growth in some developing countries. While acknowledging that urban populations are still growing in sub-Saharan Africa, in many cases rapidly, [10] concurs that such growth is largely attributable to natural increase as births exceed deaths in towns, especially among the poorest sections of the population. The large-scale rural-urban migration required to generate sustained increases in urbanization levels has evaporated since the 1980s. On the contrary, [13] argues that "because rates of natural increase are generally slightly lower in urban than in rural areas, the principal reasons for rising levels of urbanization are rural-urban migration, the geographic expansion of urban areas through annexations, and the transformation and reclassification of rural villages into small urban settlements". Natural increase is fuelled by improved medical care, better sanitation and improved food supplies, which reduce death rates and cause populations to

grow. Data from various countries however strongly suggest that current urban population increase may after all be due to natural increase, [17]. The United Nations report asserts that many countries embarked on policies aimed at modifying the spatial distribution of their population by reducing migrant flows to large cities. Consequently, by 1976, 44% of developing countries reported implementation of such policies and by 2011, 72% of developing countries had put in place measures aimed at curbing rural-urban migration [17]. A third reason for urban growth is the reclassification of rural areas as urban or a change in the criteria for "urban" or annexation [13]. Over time, some rural areas accumulate sufficient population to qualify them to be classified as urban. In recent times the proportion of migrants to towns and cities who leave again - a phenomenon known as circular migration – has increased significantly [10]. Confronted by economic insecurity and other hardships worse than where they came from, [10] note that people behave as rationally in Africa as anywhere else. Rationality may therefore dictate relocation back to the rural area or even another urban area.

2.2. Overview of Urbanisation in Nigeria

Available data on urbanization in Nigeria is largely conflicting (Gould 1995; Adepoju 1995; Oucho 1998). Abiodun (1997) opines that such data constrains effective discuss. UN-Habitat and the World Bank are the most frequently cited sources of urban population statistics. However, their data are sometimes misleading and appear exaggerated as opined by Potts (2012. In Nigeria, virtually every census since 1952 has been highly contested (Potts, 2012). This is perhaps due to both political and economic reasons. Economically, federal statutory allocation to states is influenced by their population. Thus states with reportedly low populations are disadvantaged in resource allocation from the federal level. Politically, in the democratic setting politics is a game of numbers and political parties controlling large population can be at an advantage. Population is also one of the indices upon which parliamentary representation is based. Despite the controversies, available data give sufficient indications of Nigeria's urban status.

Cities of Cities of Cities of Urban Urban Cities of over Year **Total Population** 20,000 or 100,000 or 500,000 or Population Population (%) 1,000,000 more more more 1921 18,720,000 890,000 4.5 10 1931 20,956,000 1,343,000 6.7 24 2 1952/54 30,402,000 3,701,000 10.2 54 7 1963 55,670,000 10,702,000 19.2 183 24 2 1972 78.927.000 19,832,000 25.1 302 38 3 356 62 14 1984 96,684,000 31,906,000 33.0 1991 101,900,000 37.0 589 68 23 37,703,000 1999 110,650,000 43,500,000 41.0 774 76 28 5 2006 140,431,790

Table 1. Population of Nigeria (1921-2006)

Source: adapted from (Aniah, 2001; NBS, 2009)

Long before the British colonial administration in Nigeria, there were already in existence fairly large human settlements [18]. These were mainly driven by trade (including slave trade) and administration. However, pre-independence Nigeria had a very low urban population as well as urban population growth [19] as seen in Table 1. As at 1921, only ten Nigerian settlements had urban status and by 1931 only two cities, Lagos and Ibadan had populations in excess of a hundred thousand people each. Post-independence Nigeria witnessed more rapid rate of urbanization. Nigeria since independence has become an increasingly urbanized and urban-oriented society. By the early 1960s the cities of Lagos and Ibadan had populations in excess of half a million people each, [19], [20], [21]. In addition, there were twenty four cities with populations of not less than a hundred thousand people.

However, it was not until the period between 1970 and 1995 that Nigeria witnessed an unprecedented high level of urbanization reputedly the fastest urbanization growth rate in the world at the time [22]. By 1991, Nigeria was reportedly 37% urbanized. The rapid growth rate of urban population in Nigeria was spurred by the oil boom prosperity of the 1970s and resultant massive development projects in the country which catalysed a great influx of people into urban areas. [19] summarized factors responsible for high urbanization in Nigeria as follows:

- The oil boom of the 1970s and early 1980s;
- Government policies which resulted in the creation of new states and local government areas;
 - Creation of a new federal capital territory in Abuja;
 - Establishment of new universities; and
- Large scale government sponsored construction projects including sea ports, refineries and steel companies.

In 1990 there were twenty-one state capitals in Nigeria, with estimated populations of at least 100,000 inhabitants each which were projected to double every fifteen years (U.S. Library of Congress, 2013). According to [23] 43.5% of the Nigeria people lived in urban areas as at 2000 with predictions that the urban population will hit the 50% mark by the year 2010 and 65% by 2020, given an annual urban population growth of 5.5%.

Like what obtains in other developing countries, rapid urban growth in Nigeria has outpaced capacity of government to plan for it. Often, growth occurs so quickly that government officials do not have relevant statistics needed for sustainable development. Another constraint has been dwindling national resources which have further been depleted by massive and uncontrolled corruption. Consequently development is meager, insufficient and not associated with the commensurate economic growth and effective redistributive measures required to alleviate poverty and create economic opportunities needed to improve living standards and quality of life of the people [24], [4].

A crucial aspect of this is that city growth and expansion

in Nigeria has been largely uncontrolled [25], [24], and [26] thus compounding problems in Nigerian. These problems include inadequate and poor housing; slum areas; inadequate water supply; waste disposal; traffic and human congestion; high rates of unemployment and underdevelopment; poverty; crime and other social problems [21], and [7]. Although studies have shown that the problem of housing is universal, [27], [28] and [29] opine that it is more critical in developing countries like Nigeria because of its magnitude and lack of resources to tackle it. About 60-70% of Nigerian urban dwellers live in slums [30].

Nigeria is highly vulnerable to the impact of climate change [31]. Virtually every Nigerian city is vulnerable to natural or man-made disasters. The poor however have greater difficulties recovering from disasters. In August 1988 for instance, 142 people died, 18,000 houses were destroyed and 14,000 farms were swept away when the Bagauda Dam collapsed following a flash flood. Urban flooding occur in towns located on flat or low lying terrain especially where little or no provision has been made for surface drainage, or where existing drainage has been blocked with waste, refuse and eroded soil sediments. Extensive flooding is a phenomenon of every rainy session in Lagos and other cities [20]. The frequent overflow of the Bar Beach since 1990 poses a threat to the prime property areas of the Ahmadu Bello Way, Victoria Island, Lagos [20]. Only recently in late 2012, many parts of Nigeria experienced an unprecedented mass flooding which reportedly destroyed several lives and properties including farm lands and livestock. Governments of affected states are still grappling with resettlement of surviving victims and resultant food shortage occasioned by the disasters.

Nigeria's socio-economic and environmental indicators show very poor performance across the board. Poverty is an acute problem in Nigeria. Nigeria has one of the highest poverty rates in sub-Saharan Africa and the third largest number of poor in the world, after China and India [32]. Although at 3%, extreme poverty was virtually non-existent in Nigeria's urban areas in 1980, [33] reports that by 1996 about one quarter of the urban population was poor. Urban poverty levels increased from 28% in 1980 to 66% in 1996. 55% of urban residents currently live on less than one dollar a day in purchasing power parity terms (32). According to [32], in 2000 the maternal mortality rate in Nigeria was estimated at 800 deaths per 100,000 live births. Life expectancy is the most common indicator of health conditions in a country. Life expectancy in Nigeria was 44.9 years in 2003, down from 47.5 years in 1999. This is one of the lowest in the world, below those of Ghana (54.4 years) and Cameroon (48.0 years) [32].

3. Method of the Study

The bulk of data used for this paper was obtained from archival materials. This was complimented by observations and professional experience garnered in Lagos as both a researcher and teacher in the field of housing and urban development spanning almost three decades. The foregoing provided ample data needed to elucidate the salient features of urbanization in Lagos and how this has impacted on housing for the poor. Similar methodology has been adopted by Daramola and Ibem, (2010) and Ilesanmi, (2010).

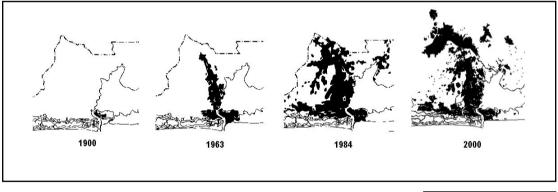
4. The Study Setting

With a total landmass of approximately 3,345 square kilometres, which represents almost 0.4% of the total land area of Nigeria, Lagos is the smallest state in the country [23], [34]. Lagos has a long history predating colonial period. It grew as a trade centre and seaport in the 15th century, [35]. However pre-colonial Lagos was mainly a fishing and farming settlement in the 17th century [36]. Owing to its physical characteristics, it became an important slave-exporting port in the eighteenth century [36]. With the advent of British colonial rule in West Africa, Lagos was among the pre-colonial cities that were favoured by the prevailing political and economic order [36]. From independence, Lagos was the capital of Nigeria [34] until 1991 when the seat of federal government was moved to Abuja. It has however remained as the industrial and commercial hub of the country [37] and thus, attracts a good number of in-migrant and immigrant settlers. In addition to being the Federal Capital it was also a State in its own right, created on May 27, 1967 by virtue of the State Creation and Transitional Provisions of Decree No. 14 of 1967.

5. Growth of Lagos

Although controversies continue to trail Lagos population figures, there is a general concensus that population growth of Lagos has been very rapid [38], [39] and [39], [36], [40] and [41]. The city of Lagos has expanded dramatically since the colonial era, when it became the administrative headquarters of the country [23]. Expansion has not only been demographic but also spatial as frantic efforts are made to reclaim land from the ocean [36]. Figure 2 shows the growth of metropolitan Lagos between 1990 and 2000.

The urban population in Lagos State grew from 267,400 in 1952 to 665,246 in 1963 at a rate of over 8.6% per annum [34]. United Nations statistics reveal that in 1995, Lagos became the world's 29th largest urban agglomeration, with 6.5 million inhabitants and steadily moved up to the 23rd position in 2000 with 8.8 million people [4]. By 2002 Lagos metropolitan population had hit the 10 million population mark [4]. The World Urbanization Prospects 2011 Revision rated Lagos as the 19th most populous city in the world in 2011 with a population of 11.2million people and projected that by 2025, Lagos will overtake several other cities to become the 11th most populous city in the world with a population of 18.9 million [6]. Earlier predictions had indicated that the population of Lagos will rise to 16 million inhabitants by 2015 [4]. The population of Lagos and its average annual rate of change for the period between 1970 and 2025 are presented in Table 2.






Figure 2. Growth of Lagos from 1900 to 2000. Source: Abiodun (1997)

 Table 2. Population of Lagos and its Average Annual Rates of Change for 1970-2025

	Popul	ation		Average annual rate of change					
	(mill	ions)		(percentage)					
1970	1990	2011	2025	1970-1990	1990-2011	2011-2025			
1.4	4.8	11.2	18.9	6.08	4.08	3.71			

Source: (UN, 2012)

A look at the average annual rate of change shows a reduction from 6.08% for the period 1970-1990 to 3.71% for the period 2011-2025. Never the less, Lagos is tipped as one of the fastest growing cities [6]. This is more so when substantial natural increase as well as actual numbers are considered. [39] opine that such a city will double in size in 23 years even without in-migration. [2] attributes the rapid growth of Lagos largely to rural-urban migration. There are however indications of increased circular migration out of Lagos [42], which suggests that inflows must have been largely countered by outflows [39].

6. Urbanisation Challenges in Lagos

As the pace of urbanization and urban growth proceed almost unabated in Lagos, the State government's capacity to manage the consequences of undesirable urban trends decreased due to inadequate funding and institutional capacities [13], [7]. This is evident in poor services delivery, lack of adequate and affordable housing, proliferation of slums, chaotic traffic conditions, poverty, social polarization, crime, violence, unemployment and dwindling job opportunities [5]. The social, economic and environmental effects of these failures fall heavily on the poor, who are excluded from the benefits of urban prosperity.

6.1. Housing

Construction of houses has not kept pace with urban expanding populations leading to overcrowding and congestion in slums. In some areas of Lagos, the cost of living has forced residents to live in low quality slums and shanty houses [2]. Slums are areas of concentrated disadvantage. Life in slums is characterized by serious problems of environmental pollution, lack of access to the basic social services, poverty, deprivation, crime, violence and general human insecurity and life-threatening risks and diseases [30], [11], [43] reported that a 1981 World Bank assisted urban renewal project identified 42 "blighted areas" in the Lagos metropolis alone which over the years have risen to over 100 [44], [45]. Growth of slums has been attributed to public negligence and unabated population increase [34]. According to [21] 1.6 million new housing units were required between 1985 and 2000 and another 1.9 million units would be needed between 2000 and 2015. Thus a total of 3.5 million new units were estimated for the 1985-2015 period to adequately house Lagos residents.

According to [44] and [46] the housing deficit in Lagos is currently estimated to be 5 million housing units representing 31% of the estimated national housing deficit of 18 million [44]. Consequently, the available few housing is expensive and unaffordable especially by poor households who are constrained to resort to informal housing

procurement processes. Inability to afford better housing also force majority of residents to live in one room units. A 1970 Nigerian Government Urban Survey showed that 70% of the households in Lagos lived in one-room housing units [47]. By 2007, the figure had marginally risen to 72.3%, [48]. Percentage of Lagos households residing in one room however reduced to 68.1% the following year. This form of housing is depleting fast due to its unattractiveness to landlords in terms of economic gains and management challenges. The impact of rent control law recently introduced in the State is yet to be felt. It is expected to restrict the rent charged to tenants thereby allowing existing tenants to remain in place thus reducing resident turnover. In the past, such laws have been ineffective serving rather to reduce investment in building maintenance, construction of new housing. As deterioration of non-viable buildings continue, they fall into the hands of developers or higher income people who redevelop them to suit the tastes of higher income tenants. This process of property filtering known as gentrification has been reported in parts of Lagos by [34].

6.2. Demographic and Socio-Economic Characteristics of the Lagos Population

It has been suggested that urbanisation is both a mirror of broad socio-economic changes in society and an instrument of socio-economic change. It affects societal organizations, the nature of work, demographic structures within and without the family, people's lifestyles and choices. The socio-economic characteristics statistics will assist in providing a better understanding of the likely patterns and trends of urban change [13]. Nigeria has a very young population [21]. Table 3 shows that 35.7% of the Lagos population falls below the age of 15 years while another 27.6% falls within the 15-29 years bracket.

The master plan of Lagos was reportedly based on a projection of an average of 6.3 persons per household [21]. More recent data indicates that average household size appears to be on the decline from 4.28 persons/households in 2004 to 3.8 persons per households in 2008 [48]. This can be attributed to parents having fewer children on average as well as a gradual disintegration of the bonds which held members of the extended family together as nuclear family is gradually becoming the norm rather than the exception. In addition, due to the observed trend of career pursuit and late marriage, many young people are establishing homes which understandably are small in size. A reduced household size also implies more household formation and the need for more housing units. Constrained by availability and affordability, Lagos residents have gone into various housing sharing arrangements sometimes involving persons without any blood or marital relationship.

Table 3. Distribution of Persons in Households by Age Group, 2007 in Lagos

Age group (years)	0-4	05-14	15-29	30-44	45-59	60-64	65-69	70+
Percentage (%)	13.6	22.1	27.6	21.2	9.8	1.7	1.2	2.9

Source: NBS (2009)

In Nigeria, real minimum wages fell by 90% between 1981 and 1990 [10]. Most urban dwellers in Nigeria spend between 60-80% of their earnings on rents [49]. Unemployment is on the increase in Lagos. The National Manpower Board labour force sample survey in 1974 recorded an unemployment rate of 7.2% for metropolitan Lagos. Data in Table 4 shows that unemployment rate varied between 2004 and 2008. However there are strong indications that it has been on the rise since 2008 [48] with university graduates unemployment reaching 25% in cities such as Lagos. This situation has brought untold hardship to residents, the magnitude of which according to [10] dwarfs hardships being experienced in Europe and America since 2008

Table 4. Unemployment Level In Lagos (2004-2008)

Year	2004	2005	2006	2007	2008
Unemployment (%)	16.1	6.5	15.5	10.2	19.5

Source: (NBS, 2009)

Many households' members in the city are predominantly employed in the informal sector, mostly engaged in small businesses on a subsistence basis. Home-based enterprises in this case play an important role in contributing to households' incomes, and providing some level of social protection. Incomes in the informal settlements of the city are low, intermittent and uncertain. Its continuing growth can be attributed to the decline in formal sector employment, the manufacturing sector, and private sector formal employment. While the informal sector has always been part of the urban economy in Africa in general and Lagos in particular, many urban residents are now involved in "multiple livelihood strategies", as people are compelled to employ diversified means of income generation through the acquisition of additional jobs. This practice is not only limited to those in the informal sector, but also by those sections of the population dependent on fixed wages. As a result, the informal sector is no longer the preserve of the poor, but also includes professionals, administrators and other highly ranked formal sector employees.

6.3. Living and Environmental Conditions

Living conditions are worse among poor households living in the informal settlements with population density of about 20, 000 persons per square kilometre in the built-up areas, occupancy ratio of 8–10 persons per room and 72.5% of households living in one-room apartments [44]. In such settlements conditions are far from acceptable and constitute health hazard to the residents [50], [51]. By 2006, only 18.6% of Lagos households had access to treated water;

38.2% had flush toilets and 72.7% disposed refuse by unauthorized methods [48]. Serious overcrowding has also been observed with about four persons per room [34]. Overcrowding has adverse effects on sanitation and health, [52]. Low socio-economic status is known to be associated with a higher prevalence of major depression, substance abuse, and personality disorders Garbage and waste disposal problems in Lagos have aggravated long standing problems of seasonal flooding and sewage backup [32]. Land excavations and reclamation activities in parts of Lagos pose serious threat to the environment escalating incidences and severity of flooding. The problems of industrial pollution are enormous. Nigeria has about 5,000 registered industrial facilities and some 10,000 small scale industries operating illegally within residential premises [20]. Many of these are located in Lagos. They contribute to pollution through poor operational methods and waste management. According to the World Bank Report of 1990, the long term loss to Nigeria from environmental degradation was estimated to be about US\$5 billion annually or the equivalent of the nation's annual budget [20].

Due to its peculiar terrain, Lagos has been experiencing severe flooding. This has however been worsened by rising sea levels and other issues attributable to climate change. Urbanisation contributes significantly to climate change [14]. According to [15], rising sea levels due to global warming will take a heavy toll on cities because many are located on low ground close to the sea; 40% of the world's population lives within 65km (40 miles) of the sea. Lagos falls within this group. Lagos is essentially built on poorly drained marshlands [22]. Water is the most significant topographical feature in Lagos State, since water and wetlands cover more than 40% of the total land area within the State and an additional 12% is subject to seasonal flooding [23]. Poor people in developing countries are particularly vulnerable to floods, landslides, extreme weather and other natural disasters as they are more likely to live on dangerous floodplains, river banks, steep slopes and reclaimed land, and their housing is less likely to survive a major disaster [15].

7. Implications for Planning and Housing Development

The urbanization trend in a city of the developing world like Lagos poses serious challenges for housing development. Housing is of significance because of its role in the socio-economic and political life of not only the individual but society at large. Some of these challenges are highlighted below:

- Rapid population growth and changing demographic structure;
 - Poverty and unemployment;
 - Growth of slums and informal settlements;
 - Lack of capacity on the part of government;
- Difficulties in accessing housing delivery input (land, finance, building materials and labour);
 - Prohibitive standards; and
 - Environmental issues including climate change.

These challenges have serious implications on the quality and quantity of housing demand in Lagos some of which are discussed below:

7.1. Rapid Population Growth and Changing Demographic Structure

A closer look at the demographic data of Lagos reveals the following: a fast growing population; a predominantly young population; smaller household size; and preference for individualism. The combined implication of the above is the demand for more housing units to cater for the shelter needs of the resulting households. In doing this the current trend of smaller household size needs to be taken into consideration. However, it should also be noted that a household made up of predominantly young people will grow. Such young households are composed of young persons who are leaving parental homes to start off life on their own. The accommodation needs of such persons, especially when fund is scarce will normally be basic and compact. However with time they get settled and venture into marriage and child bearing. As their household size increase over the household lifecycle, more household space becomes needful. Thus while housing units may be initially small, changes over the household lifecycle demand for flexibility. Flexibility provides a household room to adjust as family circumstances and needs change over time. Inability to achieve this subjects a growing household to housing stress which can trigger mental and psychological disorders. On the alternative a household may be compelled to adjust to such stress by relocation to a more appropriate accommodation.

7.2. Poverty and Unemployment

Government economic policies and programmes especially since the oil crisis of the 1980s have combined to erode the purchasing power of the average Nigerian. Not only has the national currency systematically been devalued, subsidies on basic items like fuel have been gradually removed and taxes and tariffs increased upward. Both public and private sectors have laid off some of their employees in a bid to reduce operational costs. Within the period, several industrial concerns have closed down while those still in business operate at levels far below their installed capacities. Lagos has a high proportion of both the unemployed and poor who come there with hopes of improving their conditions. This is because Lagos has remained the commercial capital of the country with more concentration of businesses than any other city in the country. Poverty and unemployment in the city has created and reinforced social exclusion.

The UN Habitat [11] has cautioned that rising inequality in many parts of the world will generate tension and even conflict in cities and towns and therefore calls for social inclusion in cities like Lagos. Housing development especially for the poor has enormous capacity for redistribution of resources through creation of employment and income generation opportunities. These would normally be realized by utilizing opportunities created by the huge forward and backward linkages for which housing has been generally acclaimed. In addition, poverty raises the issue of whether for rental affordability of housing owner-occupation. The current situation where residents spend up to 70% of their income on housing does not augour well for the social stability of the city. Inability to pay for accommodation has led to the incidence of homelessness and conversion of the under of fly-over-bridges for residence in Lagos. Such shelter is often made from recycled materials like cardboards, posters, nylon, zinc and even clothing.

7.3. Growth of Slums and Informal Settlements

A major feature of the Lagos urban landscape is the proliferation of slums and informal settlements. These have evolved in response to government inability to provide adequate housing for the teeming population. These slums and informal settlements provide accommodation for majority of the people and are usually the first point of call for new migrants. However, they are urban manifestations of government neglect and lack. They evolve haphazardly on precarious locations prone to flooding, rising damp, building collapse, fire outbreak and epidemics [23]. Because of its limited landmass and difficult terrain characterized by marshy wetlands and high water table, suitable land for building is scarce in Lagos. Reclaimed land from ocean is usually beyond the reach of the poor. Building in difficult terrain requires careful planning as well as strict adherence to safety standards. The poor rarely comply with these. Proactive moves by government will curb the emergence of informal settlements. Such intervention will anticipate the directions of city growth and thereafter move in to plan the layout and provide basic infrastructure prior to people moving in. this way the chaos that is usually evident in informal settlements will be minimized. In addition, while government need not get involved in direct construction of houses, it should provide the guidelines for development and ensure compliance of the people through effective monitoring. Most of the houses in informal settlements are characterised by single storey house types depicting horizontal densification. Due to low floor area ratios in the emerging house types the capacity of the government authorities to efficiently and effectively supply needed services is further constrained.

7.4. Lack of Capacity on the Part of Government

Political will is crucial to any government programme

aimed at improving the living standard and quality of life of the people. To be able to provide the regulatory structure needed for housing, government capacity ought to be enhanced technically and morally. The number of qualified staff in Lagos is grossly inadequate to cope with the magnitude of housing development envisaged in the city. Tempo of current manpower development drive in the State should be increased to meet up with demand. Corruption is a worrisome cankerworm of the Nigerian society. However, it must not be allowed to mar professionalism and integrity.

7.5. Difficulties in Accessing Housing Delivery Inputs

As a result of the high cost of renting accommodation and the idiosyncrasies of shylock landlords, the average urban resident in Nigeria prefers to own his residence. This preference is observed to be very strong among Lagos residents. [53] has observed several other benefits of homeownership which include: creation of greater stability in the community, reduction of the tendency to vandalism and violent protests, enhancement of patriotic ardour and love for one's home and community as well as facilitating the process of civic engagement with the affairs of the community and local government. Nonetheless, [44] found that about 60% of residents are tenants and have to pay rent as high as 50-70% of their monthly incomes. Thus access to decent housing whether on rental or owner-occupier basis has however remained a fleeting dream for many Lagos residents. This is mainly attributable to the difficulties encountered in accessing vital housing inputs like land, finance, building materials and labour.

In spite of reforms in the housing finance sector which led to the establishment of the National Housing Fund in 1992, strengthening of the Federal Mortgage Bank and the formation of Primary Mortgage Institutions (PMIs) to advance and manage loans to contributors, housing finance remains a key bottle neck to housing delivery in Nigeria [49], [52]. According to [44] as at December, 2010, a total sum of N50.68 billion was approved out of which N23.89 billion representing 47% was disbursed to 16, 468 applicants through 57 PMIs. The average amount approved is equivalent to N1, 450, 692 (US\$9, 359) per beneficiary. Significant numbers of Nigerians who are mainly in the informal sector of the economy were denied participation from this scheme because of low deposit mobilization, inability to track their monthly income and lack of formal titles to their land holdings. Mortgage financing and mortgage-backed securities exist in Nigeria at the moment in the rudimentary state at best. At present, a typical home

buyer will have to make a down payment that range between 20 to 50% of the purchase price and then pay off the loan balance within 5 years. The problem of inadequate housing for the citizens in Lagos is further aggravated by the declining budgetary allocation for housing by the government. [44] found that in 2000, N667 million representing 4.05% of Lagos State budget was earmarked for housing while N776 million representing 1.42% was budgeted in 2005. Of N224.6 billion total budget for the year 2010, only N6 billion representing 2.7% was earmarked for housing.

Owing to rapid urbanisation, access to land for housing development has become an almost insurmountable challenge. Land prices have been rising extraordinarily in the urban areas since the 1970s' occasioned by the oil boom then and high rates of demand due to explosive urbanization. In recent years, the price of land has risen exponentially, making it unaffordable to many low and middle-income earners. Land is a major component in housing provision and delivery. Without land, houses cannot be built. Due to high cost of land, the urban poor are pushed to inaccessible locations for land, areas prone to disasters (steep slopes, rocky areas, too close to river channels, etc), and engage in minute subdivision of land and building below minimum standards. The problem of affordable housing in Nigeria is further exacerbated by the constraints imposed by the Land Use Act, a moribund and repressive Act that hinders mortgage financing and creates enormous obstacles to private sector involvement in the housing industry and which has constrained the transfer of titles and made mortgage finance extremely difficult. As a result of the Land Use Act, obtaining a Certificate of Occupancy (popularly known as C of O) has become a big time avenue for large scale corruption. Other constraints with land administration identified by [54] include regulatory and planning controls for building and construction that constrain the efficient utilization of the land, as well as high inflation rates in the Nigerian economy. These distortions are further exacerbated in Lagos by the city's limited land supply and immense population density. Consequently, land speculation is very high. Similarly, fraudulent land transactions whereby a piece of land is sold to multiple unsuspecting buyers by unscroupolous land owners called 'omo oniles' is becoming increasingly rampantas reported by [34]. As suggested by [2006] reforms in land, capital and labour markets must be expedited to increase the inflow of capital from institutional sources and private sector.

Table 5. Price of Cement in Lagos (1986 - 2010)

	Year	1986	1987	1988	1989	1990	1992	1994	1996	1997	1999	2005	2010
ſ	Price (N)	23.50	23.00	23.00	40.00	40.00	65.00	180.00	430.00	420.00	470.00	1150.00	1800.00

Sources: Akinmoladun and Oluwoye (2007); Oshodi (2010)

The rising cost of building materials has negatively affected urban development projects and the construction of housing. [44] reported that the rate of price increase for sharp sand between 1997 and 2005 ranged from N2,300 to N12,000. Price hike for an essential material in housing construction like cement rose from N23.50 per bag in 1986. N420 in 1997, N1, 150 in 2005 to N1, 800 in 2010, as shown in Table 5. During the same period, [44] found that the purchasing power of average resident in Lagos have declined with non commensurate income wage and commitment of over 40% of income to housing expenditure against the United Nations recommended 20%. Building materials used in the country are mainly imported at the expense of scarce foreign exchange. They are thus subject to inflationary trends in the economy. Of the over 11 million metric tonnes of cement required yearly in Nigeria, less than 50% is produced locally while the rest is imported. Prevalence of imported building materials can be attributed to the average Nigerian taste for imported materials and the lack of indigenous capacity to produce the needed quantity of materials. Besides, lending institutions would normally consider houses constructed of local materials as bad business either in the case of applying for loan to build the house or using such a house as collateral.

8. Recommendations

The extent of the housing shortage in Lagos is enormous. The inadequacies are far-reaching and the deficit is both quantitative and qualitative. Urgent multi-faceted intervention is needed to address the situation since housing is affected by policies in other sectors.

8.1. Planning and Regulatory Framework

Planning should be proactive and backed by reliable data. State agencies responsible for establishing new towns should open up new areas serviced with relevant infrastructure in order to tackle the growth of informal settlements. In selecting locations, precarious sites prone to natural disasters like floods should be avoided while effective strategies aimed at combating the possible dangers posed by climate change are also taken into account. In order to make the plots affordable to poor households, mixed developments catering for all income groups are advocated where profits made from the medium and high income groups would be used to subsidise the cost of low-income plots. Differential standards in plot size will also help to make plots affordable to the poor. Generally, while standards should aim at ensuring safety and sound construction, it should not restrict the potential opportunities of the poor to generate income within their neighbourhoods.

8.2. Finance

Hitherto, majority of households have relied on their savings to access housing due to the weaknesses of the Nigerian housing market. The National Housing Fund which was expected to facilitate easy access to mortgage has proved to be a huge disappointment. There is a need to reorganize the National Housing Fund in order to make it more responsive to the needs of the people. Banks and other financial institutions should be mandated to set aside a percentage of their loanable funds to low-income households. Such directives should be monitored to ensure compliance.

8.3. Building Materials

In order to address the issue of availability and affordability of building materials, concerted effort should be made at encouraging use of local building materials. Although this has been incorporated into the National Housing Policy, it has not yet been sufficiently translated to reality. Aside from enormous savings from foreign exchange, use of local building materials will enhance the indigenous technological base of the country. Government support for the cottage production of local building materials, components, fixtures, and fittings will reduce cost of housing construction while creating employment and income generation opportunities for urban residents. Small neighbourhood workshops often have cost advantages because of the low cost of transportation from the production centre or workshop to the building site. Such production centres and workshops can be established on co-operative basis and also serve as display and skill acquisition centres. To facilitate the use of such materials, appropriate standards should also be formulated for them.

8.4. Building Designs and Construction

Several of the housing quality issues experienced in housing can be attributed to lack of use of adequately trained professionals generally known as quacks. Currently, draughtsmen who fall into this group are allowed to design certain categories of buildings. Such practice should not be encouraged. Activities of quacks have contributed significantly to the growth of slums in Lagos. Building designs and construction should take into account climatic, environmental and socio-economic characteristics of the people in order to ensure safety, comfort, affordability and livability among others.

9. Conclusions

Urbanization is a inevitable process which unfortunately was not anticipated and planned for. The challenges posed by urbanization in a city like Lagos are many but not insurmountable. Tackling such challenges will require good knowledge of the characteristics of the people accessing the city as well as accurate projections of future urban growth. While housing should not be treated in isolation, sustained effort including adequate budgetary allocations and strengthening of relevant agencies are required to address the protracted housing challenge.

REFERENCES

- [1] Muggah, R. (2012): Researching the Urban Dilemma: Urbanization, Poverty and Violence, IDRC, Ottawa.
- [2] O'Neill, B. C., Ren, X., Jiang, L., Dalton, M. (2012): The effect of urbanization on energy use in India and China in the iPETS model Energy Economics xxx xxx–xxx.
- [3] Griffith, C. (2009): Introduction to the Issue UGEC Viewpoints | No. 2 | September 2009.
- [4] UN-Habitat (2004): State of the World's Cities: Trends in Sub-Saharan Africa Urbanization & Metropolitanization UN-HABITAT SOWC/04/RB/4.
- [5] Celik, A. P., Zyman, R. and Mahdi, R. (eds.), (2009): Sustainable Urbanization in the Information Age ST/ESA/ PAD/SER.E/137, Department of Economic and Social Affairs Division for Public Administration and Development Management United Nations New York, New York.
- [6] United Nations (2012): World Urbanization Prospects The 2011 Revision Highlights ESA/P/WP/224 Department of Economic and Social Affairs Population Division United Nations New York.
- [7] Dung-Gwom, J. Y., Hirse, S. O. and Pwat, S. P. (2008): Four Year Strategic Plan For Urban Development And Housing In Plateau State (2008-2011) Submitted To The Plateau State Strategic Plan Committee.
- [8] Trivedi, J. K., Sareen, H. and Dhyani, M. (2008): Rapid urbanization - Its impact on mental health: A South Asian perspective, *Indian Journal of Psychiatry*, 50(3), pp161–165.
- [9] Lwasa, S. (2009): Managing City Growth and Development in the Context of Environmental Changes within Sub-Saharan Africa. UGEC Viewpoints | No. 2 | September 2009.
- [10] Potts, D. (2012): Whatever Happened to Africa's Rapid Urbanisation? Africa Research Institute.
- [11] UN-Habitat (2006): State of World's Cities 206/07: The Millennium Development Goals and Urban Sustainability; 30 Years of Shaping the Habitat Agenda, Earthscan, London.
- [12] Gould, W. T. S. (1995): Migration and Recent Economic and Environmental Change in Baker, J. and Akin Aina, T. (eds.), The migration experience in Africa, Nordiska Afrikainstitutet, Uppsala.
- [13] Cohen, B. (2006): Urbanization In Developing Countries: Current Trends, Future Projections, And Key Challenges For Sustainability Technology, *Society*, 28, pp63–80.
- [14] The International Federation of Surveyors (FIG), (2010): Rapid Urbanization and Mega Cities: The Need for Spatial Information Management Research study by FIG Commission (FIG).
- [15] Thomas S. (2008): Urbanization as a driver of change The Arup Journal 1/2008 pp58-67 Trivedi, J. K., Sareen, H. and Dhyani, M. (2008): Rapid urbanization Its impact on mental health: A South Asian perspective, Indian Journal of Psychiatry, 50(3) pp161–165.
- [16] Watson, C. (1993): Trends in World Urbanisation Proceedings of the First International Conference on Urban Pests.
- [17] United Nations, (2009): World Population Monitoring:

- Focusing on Population Distribution, Urbanization, Internal Migration and Development, A Concise Report, (ST/ESA/SER.A/284, Sales No. E.09.XII.3), United Nations, New York.
- [18] Mabogunje, A.L (2004), The New National Policy on Housing and Urban Development and its Implications, HUD Perspectives, July 2004, pp14-15.
- [19] Aniah, EJ (2001): the Role of secondary cities in regional economic development in Nigeria. *Journal of environmental sciences* 4(2), pp112-119.
- [20] FGN (1997): Nigeria: Country Profile Implementation Of Agenda 21: Review Of Progress Made Since The United Nations Conference On Environment And Development, 1992 Information Provided By The Government Of Nigeria To The United Nations Commission On Sustainable Development Fifth Session 7-25 April 1997 New York.
- [21] Rotimi M. A. (2003): Trends In Industrial And Residential Development In Nigeria: Implications For Health And Safety. An Invited Paper Presented At The 39th National Conference/Scientific Workshop Of The Environmental Health Officer Association Of Nigeria (EHOAN), October, 2003.
- [22] United States Library of Congress (2013): Nigeria Urbanization Source: U.S. Library of Congress. accessed 13th February 2013.
- [23] Agbola, T. and Agunbiade, E. M. (2009): Urbanization, Slum Development And Security Of Tenure: The Challenges Of Meeting Millennium Development Goal 7 In Metropolitan Lagos, Nigeria In de Sherbiniin, A., A. Rahman, A. Barbieri, J.C. Fotso, and Y. Zhu (eds.) Urban Population-Environment Dynamics in the Developing World: Case Studies and Lessons Learned, Committee for International Cooperation in National Research in Demography (CICRED), Paris.
- [24] Oyesiku, O.O. (2002): From Womb to Tomb, 24th Inaugural Lecture, Olabisi Onabanjo University, Ago-Iwoye, 27th August.
- [25] Egunjobi, L. (2002): Planning the Nigerian Cities for Better Quality of Life, in Onakomaiya S.O. & Oyesiku O.O. (eds), Environment, Physical Planning and Development in Nigeria, Department of Geography and Regional Planning, Olabisi Onabanjo University, Ago-Iwoye, Nigeria, pp. 89-107.
- [26] Olanrewaju, D.O. (2004): Town planning: A veritable means for poverty reduction, Inugural Lecture Seris 38, delivered at The Federal University of Technology, Akure on 26th October, 2004.
- [27] Aina, T. (1990): Petty landlords and poor tenants in a low-income settlements in Metropolitan Lagos, Nigeria, Amis, P. and Lloyd, P.C. (eds.), Housing Africa's Urban Poor, International African Institute, pp87-102.
- [28] Lawanson, T. O. (2005): Challenges of Sustainability and Urban Development in Nigeria: Reviewing the Millennium Development Goals. In Fadare W. et al. (eds), Globalization, Culture and the Nigerian Built Environment, 2, Obafemi Awolowo University, Ile-Ife, Nigeria.
- [29] Olotuah, A. O. and Bobadoye, S. A. (2009): Sustainable Housing Provision for the Urban Poor: A Review of Public Sector Intervention in Nigeria, *The Built and Human Environment Review*, 2, pp51-63.

- [30] Dung-Gwom, J.Y. & Oladosu, R.O. (2004), 'Characteristics and physical panning implications of slums in Jos', Jrl. of Envron. Sciences Vol 8(2), 118-127.
- [31] Olorunfemi, F. (2009): Urban Vulnerability and Adaptation to Climate Change: Key Issues and Challenges for Nigeria. UGEC Viewpoints | No. 2 | September 2009.
- [32] United States Agency for International Development (USAID) (2006): Nigeria Economic Performance Assessment 2006 USAID, Abuja.
- [33] Potts, D. (2011): Challenging the myths of urban dynamics in sub-Saharan Africa: the evidence from Nigeria. Environment, Politics and Development Working Paper Series, Paper No. 39, Department of Geography, King's College London.
- [34] Nwanna, C. R. (2012): Gentrification in Lagos State: Challenges and Prospects British *Journal of Arts and Social Sciences*, 5(2).
- [35] Ilesanmi, A. O. (2010): Urban sustainability in the context of Lagos mega-city Journal of Geography and Regional Planning, 3(10), pp. 240-252.
- [36] Owoade, A. O. (2007): Rapid Urbanization and Coping Strategies: The Case of Lagos, Nigeria, Thesis submitted to the Department of Urban Planning and Environment Division of Urban and Regional Studies Kungliga Tekniska Högskolan Stockholm, June 2007.
- [37] Adepoju, A. (1995): Migration in Africa: an overview, in Baker, J. and Aina, A. T. (eds.), The migration experience in Africa, Nordiska Afrikainstitutet, Uppsala.
- [38] Abiodun, J. O. (1997): The challenges of growth and development in metropolitan Lagos. In C. Rakodi (ed.), The urban challenge in Africa: growth and management of its large cities. United Nations University Press, New York, 153-176.
- [39] Potts, D. (2008): Recent Trends In Rural-Urban And Urban-Rural Migration In Sub-Saharan Africa: The Empirical Evidence And Implications For Understanding Urban Livelihood Insecurity. Department of Geography, King's College London Paper 6 http://www.kcl.ac.uk/school s/sspp/geography/research/epd/working.html.
- [40] Akinmoladun, O. I. and Oluwoye, J. O. (2007): An assessment of why the problems of housing shortages persist in developing countries: A case study of Lagos metropolis, Nigeria. *Pakistan Journal of Social Sciences*, 4(4), pp589-598.
- [41] Akiyode, O. O. (2012): Urbanization and Human Security In Developing Economy Mega-City: A Case Study Of Lagos, Nigeria *Journal Of Sustainable Development And Environmental Protection*, 2(3), p76.
- [42] Arene, C. and Mkpado, M. (2002): Counter-urbanization and agricultural input productivity in Imo State of Nigeria, Journal of Agricultural and Rural Development in the Tropics and Sub-Tropics, 103(2) pp117-23.

- [43] Daramola, A. and Ibem, E. O. (2010): Urban Environmental Problems in Nigeria: Implications for Sustainable Development. Journal of Sustainable Development in Africa Volume 12, No.1.
- [44] Oshodi L. (2010): Housing, Population and Development in Lagos, Nigeria http://Oshlookman. Wordpress.Com/2010/11 /24/Urban-Spaces-Innovation-Usi-Intervention-In-Lagos-Ho using-Crisis/ Posted November 24, 2010.
- [45] Fadare, W. and Oduwaye, L. (2009): Rebranding Lagos through Regeneration in SCHRENK, M.; POPOVICH, V. V.; ENGELKE, D. and ELISEI, P.(eds.) Proceedings REAL CORP 2009 on Strategies, concepts and technologies for planning the urban future held in Tagungsband Sitges, 22-25 April 2009.
- [46] Ibem, E. O. (2011): Public-Private Partnership (PPP) in Housing Provision in Lagos Megacity Region, Nigeria, International, *Journal of Housing Policy*, 11(2), pp.133-154.
- [47] Oucho, J. (1998): 'Recent internal migration processes in sub-Saharan Africa: determinants, consequences and data adequacy issues', in R. E. Bilsborrow (ed.), Migration, Urbanization, and Development: New Directions and Issues, United Nations Population Fund (UNFPA) and Kluwer Academic Publishers, New York, pp. 89-120.
- [48] National Bureau of Statistics, (NBS), (2009): annual Abstract of Statistics, 2009, National Bureau of Statistics, Abuja.
- [49] Nubi, T.O. (2002), Housing Finance in Nigeria: Need for Re-engineering, National Research Council, Cities transformed: demographic change and its implications in the developing world, Washington, DC: National Academies Press; 2003.
- [50] United Nations Environmental programme, UNEP, (2002): Africa environment outlook: Past, present and future perspectives, http://www.grida.no/aeo/209.htm 9/12/04.
- [51] Rakodi, C., (2005): Land for housing in African cities: Are informal delivery systems institutionally robust and pro-poor? A paper prepared to the World Bank Urban Research Symposium, Brasilia, 4-6 April, School of Public Policy, University of Birmingham.
- [52] Ajanlekoko, J.S. (2001): Sustainable housing development in Nigeria: The financial and infrastructural implication, paper presented at the International Conference on Spatial Information for Sustainable Development, Nairobi, Kenya 205 October 2001.
- [53] Mabogunje, A. L. (1968): Urbanization in Nigeria; London: University of London Press Ltd.
- [54] Banire, M. A.(2009): School Advocacy Programme- A Lagos Best Practice Strategy To Combat Climate Change presentation at the 3rd C40 Large Cities Climate Summit On Achievement and Challenges In The Fight Against Climate Change. The Shilla, Seoul 18TH -21ST MAY, 2009.