

BRIEFING PAPER

Number 07671, 9 March 2020

Tackling the under-supply of housing in England

By Wendy Wilson Cassie Barton

Contents:

- 1. How much new housing does England need?
- 2. Trends in housing supply
- 3. Increasing supply in England: barriers and solutions
- 4. Housing White Paper: additional proposals

Contents

Sum	mary	3
1. 1.1 1.2 1.3	How much new housing does England need? Defining housing need Household projections for England What affects housing need beyond household growth? Affordability of existing housing Is new supply meeting housing need?	7 7 8 10 10
2.1 2.2 2.3 2.4 2.5	Trends in housing supply Growth in housing supply Components of new housing supply Long-term trends in house building Housing starts and completions House building by type of developer Profile of new builds in England Expenditure on housing	13 13 14 18 18 18 21 22
3. 3.1 3.2	Increasing supply in England: barriers and solutions The local authority and housing association contribution Land supply and capturing value Is land banking a problem? Release of public sector land for housing Direct commissioning New Towns and Garden Cities	24 26 35 38 39 44 45
3.3 3.4 3.5 3.6	Funding infrastructure The planning system Planning conditions Section 106 agreements and the Community Infrastructure Levy Viability tests Resourcing authorities' planning capacity Delivering a variety of sites for development The duty to cooperate and housing market areas Incentives to develop: speeding up and monitoring build-out rates Better use of green belt land Support for SME developers The construction industry	47 50 51 52 54 56 57 58 59 64 67
3.0	Labour market and skills Innovation in construction The Farmer Review's recommendations 2016	70 70 72 73
4. 4.1 4.2 4.3	Housing White Paper: additional proposals A standard method for calculating housing need A housing delivery test Build to rent	76 76 77 79

Cassie Barton Sections 1 and 2 Wendy Wilson Sections 3 and 4

Summary

Estimates have put the number of new homes needed in England at up to 345,000 per year, accounting for new household formation and a backlog of existing need for suitable housing. In 2018/19, the total housing stock in England increased by around 241,000 homes. This was 9% higher than the year before – and the amount of new homes supplied annually has been growing for several years – but is still lower than estimated need.

Housing need manifests itself in a variety of ways, such as increased levels of overcrowding, acute affordability issues, more young people living with their parents for longer periods, impaired labour mobility resulting in businesses finding it difficult to recruit and retain staff, and increased levels of homelessness.

The 2015 Government set out an ambition to deliver 1 million net additions to the housing stock by the end of the Parliament, which was expected to be in 2020. Net additions include, for example, conversions and changes of use. Critics said that the figure did not take account of the backlog of housing need. The House of Lords Select Committee on Economic Affairs concluded in Building More Homes (2016), that the target "was not based on a robust analysis" and went on to recommend that the housing crisis required the development of at least 300,000 new homes annually "for the foreseeable future." In addition to questioning whether a target of 1 million homes is ambitious enough, there was some doubt over whether the number was achievable.

The Conservative Government elected in 2017 had a manifesto pledge to meet the 2015 commitment to deliver 1 million homes by the end of 2020 and to "deliver half a million more by the end of 2022." The Autumn Budget 2017 set out an ambition "to put England on track to deliver 300,000 new homes a year." In January 2018, the Department for Communities and Local Government (DCLG) was renamed the Ministry of Housing, Communities and Local Government (MHCLG) to reflect a "renewed focus to deliver more homes." The Homes and Communities Agency (HCA) was relaunched as Homes England on 11 January 2018:

By bringing together their existing planning expertise and new land buying powers, the new agency will play a major role in securing land in areas where people want to live, support smaller and more innovative house builders into the market and resource brownfield sites from across the country to deliver homes for families.

The Conservative Government elected in December 2019 included a manifesto pledge to "continue to increase the number of homes being built" and referred to a need to rebalance the housing market towards more home ownership:

...we will continue our progress towards our target of 300,000 homes a year by the mid-2020s. This will see us build at least a million more homes, of all tenures, over the next Parliament – in the areas that really need them.

There is consensus around the long-term under-supply housing and the need to address this, but there is less agreement within the industry about *how* best to achieve the necessary step-change in supply. Commentators agree that there is no 'silver bullet' and call for a range of solutions across several policy areas. The 2017 UK Housing Review Briefing Paper (September 2017) argued that while supply is of critical importance, "so is the rather more neglected issue of affordability, in both the private and social housing sectors." The Resolution Foundation has said that a greater proportion of genuinely affordable homes to rent and own will be needed "to make housing less of a living standards burden for families." In the foreword to the June 2017 IPPR report, What

more can be done to build the homes we need? Sir Michael Lyons said: "We would stress that it is not just the number built but also the balance of tenures and affordability which need to be thought through for an effective housing strategy." This is echoed in <u>research</u> commissioned by the National Housing Federation (NHF) and Crisis from Heriot-Watt University, which identified a need for 340,000 homes each year to 2031 of which 145,000 "must be affordable homes".

The 2015 Government acted to stimulate housing supply through a variety of schemes. These schemes were referred to in the Government's response to Building More Homes which acknowledged that "we have much more to do as a country to build more homes and that the Government has a role to play in making sure our housing market works for everyone." February 2017 saw the publication of the Housing White paper Fixing our broken housing market, which set out "a comprehensive package of reform to increase housing supply and halt the decline in housing affordability." The White Paper identified a threefold problem of "not enough local authorities planning for the homes they need; housebuilding that is simply too slow; and a construction industry that is too reliant on a small number of big players." The White Paper focused on four main areas:

- Building the right homes in the right places.
- Building them faster.
- Widening the range of builders and construction methods.
- 'Helping people now' including investing in new affordable housing and preventing homelessness.

The intervening years have seen numerous consultation exercises and policy developments across a range of areas. The current Government intends to bring forward a Planning White Paper which:

...will make the planning process clearer, more accessible and more certain for all users, including homeowners and small businesses. It will also address resourcing and performance in Planning Departments.

This briefing paper considers key trends in housing supply in the UK and goes on to focus on some of the of the key barriers and potential solutions to increasing supply in England. The paper takes account of the key measures announced by the 2015 Government in <u>Fixing our broken housing market</u> and subsequent developments.

The barriers and solutions cover issues including:

- The potential contribution of the local authority and housing association sectors. The delivery of more than 200,000 homes per year in England has, since 1939, only happened largely as a result of major public sector (local authority) housebuilding programmes.
- How to ensure that more land suitable for development is brought forward at a reasonable price, including how more public land can brought forward more quickly.
- How to properly resource local authority planning departments and tackle a planning system that is widely seen as slow, costly and complex. There is some agreement on the need to incentivise authorities and communities to approve development, and for measures to encourage developers to build-out permissioned land without unnecessary delays.
- Consideration of how essential infrastructure to support housing development can be funded.

- How to encourage and support more small and medium sized building firms into a market that is currently dominated by a small number of large companies.
- How to ensure that the construction industry is in a fit state to deliver the
 housebuilding capacity that England requires. The Government commissioned
 Farmer Review of the UK Construction Labour Model (2016) concluded that "many
 features of the industry are synonymous with a sick, or even a dying patient."

Government action to stimulate housing supply can be found in Library briefing paper 06416: Stimulating housing supply - Government initiatives (England).

Other relevant Library papers include:

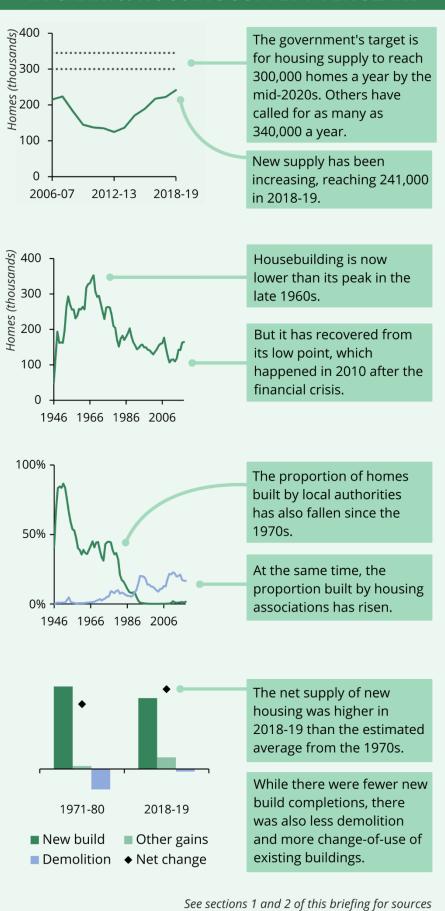
- What is affordable housing?
- What next for planning in England? The National Planning Policy Framework
- Planning Obligations (Section 106 agreements) in England.

Statistics on housing supply

Tables showing the data used in this briefing paper, as well as house building statistics for all UK countries, are available for download at <u>this link</u> or from the landing page for this briefing.

The Library has also produced an interactive dashboard, <u>Local authority data: housing supply</u>, which provides statistics on housing stock, new supply, and supply of affordable housing for local authorities in England.

IN CHARTS: HOUSING SUPPLY IN ENGLAND



1. How much new housing does England need?

Summary

- Household growth is one factor affecting overall housing need. The number of new households in England is projected to grow by 159,000 per year, based on current trends.
- The backlog of existing need for suitable, affordable accommodation is often cited as another pressure on housing need, as is demand for more space by households that can afford it.
- There has been a range of research into the amount of new housing needed, with estimates as high as 340,000 new homes per year.
- The government's target is to supply 300,000 new homes per year by the mid-2020s
- There is geographic variation in household growth and housing need, with more need in London and the south of England.

1.1 Defining housing need

There is no strict definition of **housing need**, but it can be understood as the amount of housing required for all households to live in accommodation that meets a certain normative standard.

Projected growth in the number of households is often used as a proxy for housing need, but this measure doesn't give the whole picture. Projections don't attempt to accurately forecast future changes, and there is also an existing **backlog of need** – for example, households living in unsuitable or overcrowded accommodation. 1

Housing need is different from **housing demand**, the amount of housing space that households will choose to buy, given their preferences and ability to pay.² Many households take up more housing space than they 'need', if they can afford to – for example, by living in a house with a spare bedroom or buying a second home. Dame Kate Barker's evidence to the Treasury Select Committee's inquiry into housing policy emphasised the role of income growth in driving housing demand:

Indeed, house prices respond a lot to income growth because this point is made in the review but not brought out enoughwhen people get richer they want more space. If you simply work on household projections then you will not supply as much space as people would like, given their incomes, and the result of that is that people with money do get the space they want. People without money do not get the space.3

The Government has said that it aims to be supplying 300,000 new homes per year by the mid-2020s, and to supply 1 million new homes by the end of the current parliament.4

DCLG, November 2010. Estimating housing need.

HC 861, 7 December 2016, O2

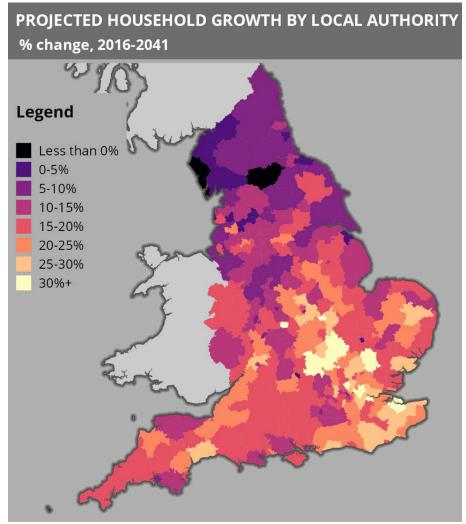
Conservative and Unionist Party Manifesto 2019, p31

1.2 Household projections for England

Projections of the number of households that will form in future are often used as a baseline for talking about housing need.

The Office for National Statistics (ONS) is responsible for producing projections of the number of households in England. According to projections released in September 2018, the number of households in England is projected to rise from 22.9 million in 2016 to 26.9 million in 2041 – an average increase of around 159,000 households per year. ⁵

These figures do not attempt to model the effect of future changes – for example, they don't try to account for the impact on migration of Britain leaving the EU. The projections make assumptions, based upon past trends, about how much the population will grow and the size of households that people will live in.



Source: ONS, Household projections for England: 2016-based

Map © Crown copyright. All rights reserved. House of Commons Library 100040654 (2020)

⁵ ONS, Household projections in England: 2016-based, 18 September 2018

Household projections are not uniform across England. The map on the previous page shows projected change for each local authority as a percentage change from its 2016 population. Growth is projected to be higher in London, the South East and parts of the Midlands and lower in the North. The number of households is projected to fall in three Northern local authorities (Barrow-in-Furness, Copeland and Richmondshire).

Change from previous projections

Before the September 2018 release, household projections were published by MHCLG. The previous set of projections published by MHCLG were higher, putting the average increase in households at 210,000 per year.⁶ A number of methodological changes caused this difference.⁷ Two key changes were:

- New, lower population projections were used. The 2016-based population projections assume lower numbers of births and less net international migration, as well as slower improvements in life expectancy, than the previous set.⁸
- The ONS made different assumptions about the rate of new household formation. The latest projections are informed by more recent, short-term trends in the average household size. The former projections were informed by trends from 1971-2011, during which time the average household size declined. For several reasons relating to data quality, the new projections only look at trends from 2001-11. The average household size was relatively stable during that period, so the new projections assume less new household formation than the previous set.

A number of factors have been suggested for the lower-than-expected growth in households between 2001 and 2011, including families choosing remain in one household where they otherwise might not have done so (e.g. young adults continuing to live with their parents). The recession has been suggested as a cause for this, as has the constrained supply of suitable, affordable housing during this period. Additionally, levels of immigration were higher between 2001 and 2011 than previously; research suggests that recent migrants tend to live in larger household groups than long-term UK residents.

Projections and planning guidance

Guidance for local planning authorities' assessment of housing need is partly based upon the 2014-based projections, rather than the more recent 2016-based version. The Government has set out a <u>standard</u> <u>method for assessing housing need</u> which uses the projections as a baseline, before adjusting for affordability and other factors.

The Commons Library Insight article <u>Housing</u> targets: Can we predict future need? explains changes in the projections and their effects on local targets.

⁶ MHCLG, 2014-based household projections in England, 2014 to 2039

See ONS, <u>Methodology used to produce household projections for England: 2016-based</u>, 20 September 2018

ONS, National population projections: 2016-based statistical bulletin, 26 October 2017

⁹ E.g. by A.E. Holmans in <u>Housing need and effective demand in England</u> (2014) and <u>New estimates of housing demand and need in England</u>, 2011 to 2031.

^o A.E. Holmans in Housing need and effective demand in England (2014)

The Government launched a consultation on the method in October 2018, in which it stated that the lower household projections did not affect its target of building 300,000 homes per year. The consultation document argued that new household formation is constrained by housing supply, and that this is part of the reason for the fall in projections; that there has been historic under-delivery of housing which needs remedying; and that low supply has led to declining affordability. 11

The Government's response to the consultation in February 2019 stated that the standard method would continue to use the 2014-based projections to "provide stability and certainty to the planning system in the short-term". The Government committed to reviewing the formula behind the standard method over the next 18 months. Section 4.1 has more detail on housing supply targets for local planning authorities. 12

1.3 What affects housing need beyond household growth?

Affordability of existing housing

One of the stated reasons for the Government's target of supplying 300,000 homes per year is that this will directly reduce affordability pressures. When giving evidence to the Housing, Communities and Local Government Select Committee on 12 March 2018, the former Housing Minister, Dominic Raab, said:

First, the 300,000 target by the mid-2020s is the point at which we think that the affordability of homes will come down for the nurse, the teacher, and those on low and middle incomes, and particularly for those trying to get on the housing ladder for the first time. 13

However, commentators have questioned the extent to which an increase in housing supply can directly improve affordability. The 2017 UK Housing Review Briefing Paper (September 2017) summarises some of the existing evidence in this area:

Indeed, as the evidence to the Redfern Review from Oxford Economics reminds us, [increased supply] is unlikely to bring house prices down except in the very long term and with sustained high output of new homes relative to household growth. Even boosting (UK) housing supply to 310,000 homes per annum in their model only brings a five per cent fall in the baseline forecast of house prices. Oxford Economics says this has 'important implications for a policy debate that has focused heavily on supply as both the cause of the problem of high house prices and its solution.'14

¹¹ MHCLG, Technical consultation on updates to national planning policy and guidance, 26 October 2018, p8

¹² MHCLG, Government response to the technical consultation on updates to national planning policy and quidance, 1 February 2019, p6

Oral Evidence: MHCLG Housing Priorities, HC 830 Q3, 12 March 2018

²⁰¹⁷ UK Housing Review Briefing Paper, Steve Wilcox, John Perry and Peter Williams, September 2017

More recent research has called for increased supply of *affordable* housing to meet affordability needs. Research commissioned by the National Housing Federation (NHF) and Crisis from Professor Glen Bramley at Heriot-Watt University identified a need for 340,000 homes each year in England to 2031, including a need for 145,000 affordable homes – comprising 90,000 homes for social rent, 30,000 for intermediate rent, and 25,000 for shared ownership. 15

The backlog of existing need

Professor Bramley's figures attempted to account for an existing backlog of housing need, as well as future household growth. The report (published in 2018) estimated that there were 4.75 million households in housing need across Great Britain (and 4 million in England). This figure included estimates of the number of 'concealed' households (i.e. adults who would prefer to live separately from their current households), and households that are overcrowded or living in unsuitable or unaffordable accommodation. The proposed housing need figures were intended to address this backlog over a 15-year timeframe. 16

The report also made use of an alternative methodology that attempted to address a "circularity problem" with official household projections (discussed in section 1.2 above). The official projections are based on past trends in household formation, which are themselves constrained by the availability of suitable housing. The report argued that using official projections to calculate housing need therefore "risks reinforcing the effects of historic undersupply". 17

Geographic variation in need

The NHF/Crisis report also addressed the geographic variation in housing need, summarised in an article for the 2018 UK Housing Review:

While size (population) of a country/region is a factor, the increase should be skewed towards regions where the pressures are greatest, currently the South and London. The exact optimal balance between 'within-London', 'near-to-London' and the 'Greater South East' is an issue for careful consideration. In this exercise we constrain London to a reasonable estimate of its capacity to build additional housing each year, and thereby accept that a higher number will have to be in the South of England. 18

Other commentators have also drawn attention to geographic variation. A research report by the consultancy Residential Analysts (2018) used a range of indicators of housing demand at local authority level to explore trends across the country. The report measured lack of supply using indicators including affordability, overcrowding and population growth, and concluded that "while the lack of supply is frequently assumed to

¹⁵ Bramley, G. for Crisis, <u>Housing supply requirements across Great Britain: for low-</u> income households and homeless people, December 2018, p10

¹⁶ Ibid., pp8-9

¹⁷ Ibid., p14

²⁰¹⁸ UK Housing Review Briefing Paper, October 2018, Mark Stephens, John Perry, Steve Wilcox, Peter Williams and Gillian Young, p7

be a national issue, it is very much a London and South East problem with some other localised hotspots". 19 Other indicators were used to assess areas of lower demand:

To identify where weak demand is most severe we have created a ranking based on three sub-categories. These are: weak demographic demand where the population is ageing and people are leaving, weak housing market demand where house price and sales activity are weak, and weak economic demand where job opportunities are poor and incomes are low with limited growth.

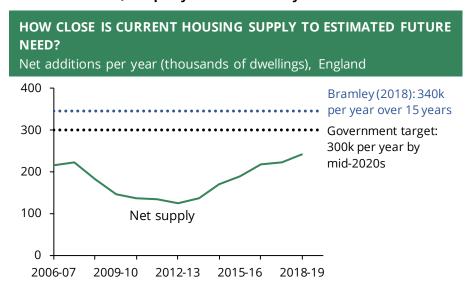
The local authorities most affected by weak demand are typically found in Wales, the north of England, south west Scotland, and Northern Ireland. The underlying causes for these high rankings vary. [...]

New supply is not a panacea for these markets. Indeed, it may even accelerate decline if the more affluent residents leave existing urban areas for new build estates. 20

1.4 Is new supply meeting housing need?

The key measure of housing supply in England is MHCLG's net housing supply series. This measures the total increase in the number of homes in each financial year, factoring in gains from conversions and changeof-use as well as new build.

The chart below shows net supply in each year since 2006-07. Net supply has been increasing in recent years, from a low point of around 125,000 in 2012-13 to around 241,000 in 2018-19. **Annual net** supply would need to increase by around another 24% by the mid-2020s to meet the government's target, and by another 43% to reach the 340,000 per year called for by Crisis and the NHF.



Sources: MHCLG, Live Table 120; ONS, Household projections for England: 2016based; estimated need referenced in this section.

Residential Analysts, A housing crisis? More like a series of local crises needing local solutions, October 2018, pp5-6

Ibid., p13

2. Trends in housing supply

2.1 Growth in housing supply

There were approximately 27.9 million residential dwellings in Great Britain on 31 March 2017. Of these, 23.9 million were in England, 1.4 million were in Wales and 2.6 million were in Scotland. 21

The total housing supply increased by 94% over the sixty years between 1951 and 1961. As the chart on the right shows, there was more growth in the housing stock in 1950s and 1960s than in later decades. The housing stock in Great Britain increased by 18% between 1951 and 1961, and 16% between 1961 and 1971. By contrast, the stock increased by 8% between 2001 and 2011.

Change between the 1991 and 2011 censuses can be examined in finer detail (see map, below). In both England and the UK the overall increase was 16%, but many regions saw less growth than this – the North East (9%) and the North West (11%) had the lowest growth. The South West had the largest increase in dwelling stock in England (22%), while Northern Ireland had the largest in the UK (32%).

GROWTH IN HOUSING STOCK 10-year periods, Great Britain



Source: MHCLG, Live Tables 104, 106 and 107

GROWTH IN THE NUMBER OF DWELLINGS, 1951 to 2011 UK, nations and regions								
	Number of dwellings (thousands)			Change 1951 to	Change 1991 to			
	1951	1991	2011	2011	2011			
England	11,678	19,671	22,814	95%	16%			
North East		1,072	1,164		9%			
North West		2,792	3,111		11%			
Yorkshire & the Humber		2,021	2,294	••	14%			
East Midlands		1,634	1,961	••	20%			
West Midlands		2,079	2,358	••	13%			
East of England		2,093	2,520		20%			
London		2,912	3,318		14%			
South East		3,099	3,683		19%			
South West		1,968	2,403		22%			
Wales	711	1,184	1,384	95%	17%			
Scotland	1,375	2,160	2,495	81%	16%			
Northern Ireland	354	573	759	114%	32%			
UK	14,118	23,588	27,452	94%	16%			

Source: MHCLG, Live Tables 104, 106, 107, 108 and 109.

^{.. =} data not available.

MHCLG, Live Tables 104, 106 and 107

2.2 Components of new housing supply

This section looks at changes in the different components that have contributed to new housing supply in England. The box below clarifies the different statistical sources used in this section.

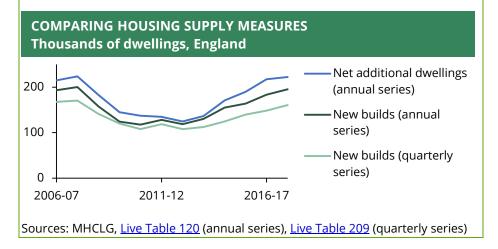
Which housebuilding series?

MHCLG publishes two separate time series on housing: a quarterly publication that covers new builds only and an annual series covering overall net supply of housing.

The annual net supply series covers new builds, conversions, change of use, demolitions and other changes in the dwelling stock. See below for more on how these factors contribute to net supply.

The quarterly series covers new builds only, but its figures are generally lower than the new-build figures given in the annual net supply series. Since 2006-07, it has recorded about 15% fewer dwellings than the annual series.

MHCLG describes the annual series as 'the primary and most comprehensive measure of housing supply', while the guarterly series is a 'leading indicator' of the trend in supply. The guarterly series has some other advantages: it covers a longer time-span, provides a breakdown by tenure and has figures for the whole of the UK. For these reasons, the quarterly series is used in this briefing paper when a comparison of building by time, tenure or geography is likely to be useful.



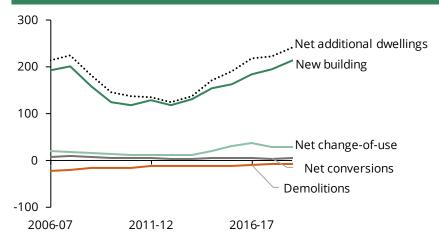
Recent trends in new supply

In 2018-19, England's housing stock increased by 241,340 homes. Change in dwelling stock is not just a product of building new houses. Conversions and change of use can add to the dwelling stock, while demolitions and other damage reduce it.

The chart overleaf shows trends in the components of net supply since 2006-07 in more detail. New building has accounted for less of the net total in recent years, as change of use from non-residential to residential property has become more common. Additions through change of use grew by 65% between 2013-14 and 2014-15, and continued to rise over the next two years. However, change-of-use completions fell by 20% in 2017-18 and by a further 2% in 2018-19.

The growth in change-of-use conversions is due to extensions to permitted development rights (a right to develop without the need to apply for planning permission). Permitted development rights were temporarily extended to include office to residential change of use in 2013, and made permanent in April 2016.





Source: MHCLG, Live Table 120

Notes: The net additional dwellings total also includes adjustments based on the 2011 Census, and a small number of gains labelled as 'other'.

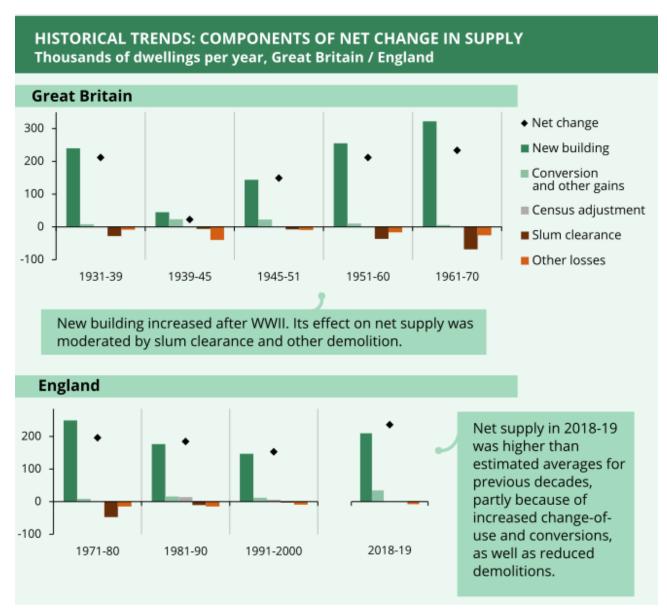
How does this compare with past supply?

Historical data shows how the components of change have changed across the 20th and 21st centuries. The graphic overleaf summarises the trends.

Before 1980, the net increase in housing stock was generally lower than the number of houses completed because of high levels of demolition activity. Losses due to enemy action also played a role during WWII, although overall net changed remained marginally positive. The 1960s saw more demolition activity – mostly slum clearance – and more building than any point previously.

Since 1980, the net increase in housing stock has tended to be higher than the number of completions as activity has shifted away from demolition and towards conversion of existing properties.

There was a net gain of 241,340 dwellings in 2018-19: higher than the estimated average for the seventies, despite the seventies having more new-build completions per year. This is partly because there were considerably more demolitions in the seventies. Additionally, change of use from non-residential into residential property has accounted for an increasing proportion of new housing supply. Change of use produced 29,260 new dwellings in 2018-19 compared to 20,150 in 2006-07.²²



Sources: A.E. Holmans, Historical Statistics of Housing in Great Britain, Table B.17; MHCLG, Live Table 120

Notes: Holmans reports the total number of dwellings for each time period; this chart shows the average per year. 'Slum clearance' refers to demolitions carried out by local authorities using specific powers for removing unfit dwellings under the Housing Act 1930 and Housing Repairs and Rents Act 1954.

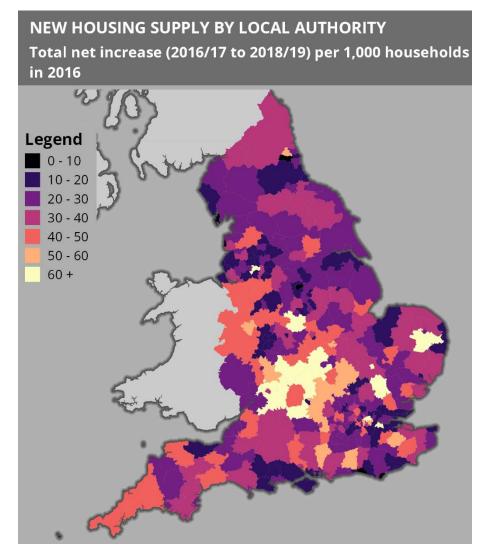
Geographic variation in new supply

MHCLG also publishes statistics on net additional dwellings for local authorities. Larger local authorities tend to build more homes: areas that built the most over the three years from 2016-17 to 2018-19 included Cornwall (9,610 new homes), Birmingham (9,098) and Leeds (8,534).

By comparing housing supply figures to household population, we can see which local authorities have the most new supply relative to their current size. The map overleaf shows the number of new homes supplied over the three-year period compared with the number of households living in the area in 2016.

The areas with the highest level of supply by this measure were located across the South East, East of England, and East and West Midlands. These included the Vale of White Horse (in the South East), Uttlesford (East of England), Dartford (South East) and Stratford-on-Avon (West Midlands).

Areas with lower levels of supply relative to population included Blackpool and Barrow-in-Furness in the North West, but also Brighton and Hove and Eastbourne in the South East and Chesterfield in the East Midlands.



Source: MHCLG, Live Table 122; ONS, Household projections for England: 2016based

Map © Crown copyright. All rights reserved. House of Commons Library 100040654 (2020)

Get housing supply data for your area

The Library has published an online dashboard that provides <u>housing supply</u> statistics for local authorities in England. It includes current housing stock by tenure, components of net supply in the area, and new supply of affordable housing. Find it at commonslibrary.parliament.uk/local-data

2.3 Long-term trends in house building

Housebuilding is the main driver of change in overall housing supply, although other factors are involved (see Components of new housing supply, above).

Housing starts and completions

The first chart on the right shows trends in housebuilding in the UK since 1935. Housebuilding recovered after dropping substantially during WWII, reaching peak levels in the late 1960s (the highest number of completions was 425,830 in 1968). Housebuilding has seen an overall decline since then, with the most recent drop taking place after the 2008 financial crisis. 2013 had the smallest number of completions since 1946, but housebuilding has increased year-on-year since then with completions in 2017 higher than the number in 2008.

Housing completions figures don't instantaneously reflect changes to policy or the economic climate, because the house building process takes time and is influenced by multiple factors. Trends in housing starts tend to be starker. For example, the financial crisis caused housing starts to fall by 46% between 2007-08 and 2008-09, whereas completions decreased more gradually over the following years.

House building by type of developer

The chart overleaf shows housing completions broken down by type of developer: private enterprise, local authorities and housing associations. The annotations show some of the trends and policies that shaped the number and type of homes being built.

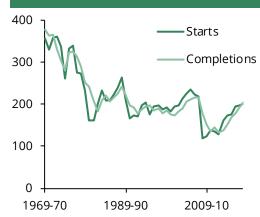
HOUSE BUILDING, UK 1934-2018 Thousands of dwellings



Sources: B.R. Mitchell, British Historical Statistics; MHCLG, Live Table 246 Notes: Total incorporates some financial year data. See data download for full notes.

HOUSING STARTS & COMPLETIONS, UK 1969-70 to 2018-19

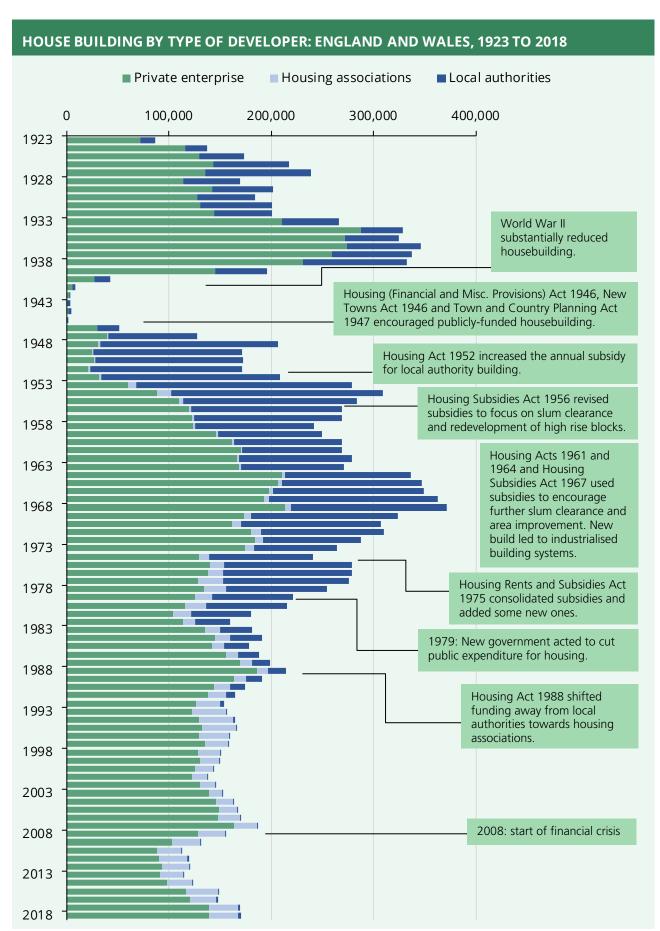
Thousands of dwellings



Source: MHCLG, Live Tables 208 and 209

The type of developer building a property doesn't always correspond to the property's final use. For example, homes built by private enterprise may end up being let in the social rented sector and social housing providers may build homes for the private market.

The proportion of homes built by the social housing sector has changed considerably since 1945. The subsequent charts show trends in the proportion of dwellings built by local authorities and housing associations in the post-war period.

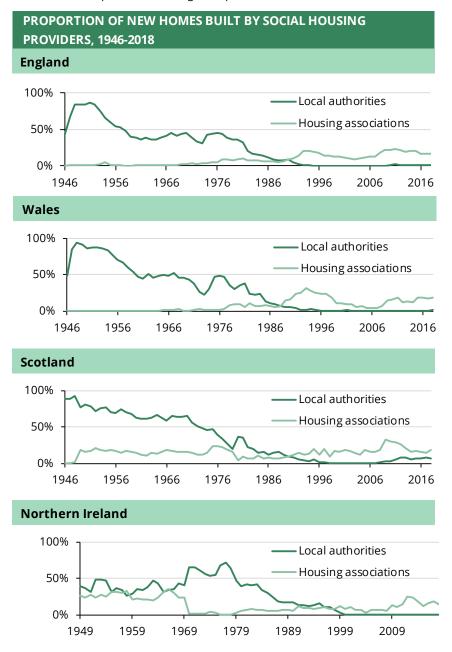


Sources: B.R. Mitchell, British Historical Statistics, MHCLG, Live Tables 244 and 245 Notes: Data is for financial years from 1923/24 to 1944/45, then calendar years. See data download for full notes.

Housebuilding by local authorities has declined substantially across the UK. The proportion of homes built by local authorities peaked in the 1940s and 1950s in Great Britain. In England, the peak was 87% in 1950. In Northern Ireland, the peak came later, in 1977 – unlike the rest of the UK, housing associations were already contributing to a substantial proportion of housebuilding immediately after the war.

By the early 1980s local authority housebuilding made up less than a quarter of the total across the UK. Building by housing associations increased, however, and in 2018 made up 17% of all completions across the UK.

In all nations, the overall proportion of building by the social sector increased relative to the private sector in the years following the financial crisis. The private sector experienced a greater drop in the volume of completions during this period.



Source: MHCLG, <u>Live Tables 244, 245, 246 and 247</u>

2.4 Profile of new builds in England

The English Housing Survey (EHS) provides data on the characteristics of new dwellings built in England (i.e. those built during or after 2005). According to the estimates for 2014, new-builds are more likely to be flats (44% are, compared to 18% of older dwellings). They also tend to be smaller. Over half (54%) of new-builds have one or two bedrooms, compared to 37% of older dwellings. The total number of habitable rooms in a new-build is also likely to be lower: 44% of new homes had three or fewer habitable rooms compared to 23% of older homes.

Floor space is generally lower for new-builds in the owner-occupied and private rented sectors. However, new-builds which are currently in the social rented sector tend to have more floor space than older social rented homes.

In general, new-builds are more likely to be let by a housing association and less likely to be let by a local authority. They are also more likely to be rented privately and less likely to be owner-occupied compared to older dwellings.

HOUSING STOCK P England, 2014	ROFILE BY AGE		
	New dwellings	Old dwellings	2
	(2005+)	(pre-2005)	Mean floor area (m ²) by current tenure
Dwelling type			New dwellings 87
Terrace	24%	30%	Owner occupied 98
Semi-detached	13%	28%	Private rented 72
Detached	19%	23%	Social rented 73
Flat	44%	18%	Old dwellings 94
			Owner occupied 107
Number of bedroon	_		Private rented 77
1	14%	10%	Social rented 67
2	40%	27%	
3	24%	43%	Course MUCI C. English Housing
4 or more	22%	20%	Source: MHCLG, English Housing Survey 2014-15: Housing stock
			report, Annex Tables 2.1, 2.3 and 2.4
Number of habitabl		_	·
3 or less	44%	23%	
4	16%	22%	
5	16%	29%	
6 or more	23%	26%	
Current tenure			
Owner occupied	57%	63%	
Private rented	24%	19%	
Local authority	1%	8%	
Housing association	18%	10%	

2.5 Expenditure on housing

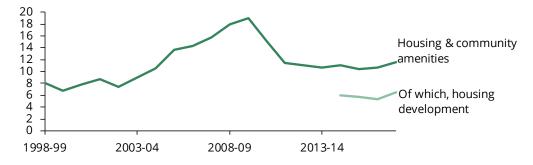
While it is difficult to produce a consistent estimate of public spending on new housing supply, figures on broader expenditure on housing and related areas are available from the Treasury's Public Expenditure Statistical Analyses (PESA).

PESA records spending by the UK government on 'housing and community amenities' – a category that includes spending on items such as water supply, street lighting and planning. However, the bulk of spending in this category is on 'housing development', including building, improvements, land acquisition and administration. Housing development accounted for 58% of housing and community amenities spending in 2018-19.

PESA's longest time series covers spending on housing and community amenities in the UK. As the chart below shows, spending on housing and community amenities increased fairly steadily from 1998-99 onwards, reaching a peak of £19.0bn in 2009-10.23 Spending then began to decline, averaging £10.8bn between 2012-13 and 2016-17. Spending increased by 8% between 2017-18 and 2018-19, reaching £12.5bn.

Data on housing development spending is only available for 2014-15 onwards. £7.4bn was spent in 2018-19, an increase of 15% on 2017-18.

SPENDING ON HOUSING & COMMUNITY AMENITIES AND HOUSING **DEVELOPMENT (UK, £bn 2018-19 prices)**



Source: HM Treasury, PESA 2019, Tables 4.3 and 5.2

The table overleaf shows regional expenditure on housing and community amenities, including per capita expenditure. The most recent data available is for 2017-18. Per capita spending was highest in London (£203) and the North East (£183).

All spending in this section is given in 2018-19 prices. Adjustments made using the Treasury's GDP deflators for October 2018.

IDENTIFIABLE EXPENDITURE ON HOUSING & COMMUNITY AMENITIES England and regions, 2017-18							
	Total (£ million)	£ per head					
London	£1,793	£203					
North East	£484	£183					
West Midlands	£811	£138					
Yorkshire and the Humber	£753	£138					
East Midlands	£601	£126					
East of England	£678	£110					
North West	£790	£109					
South East	£868	£96					
South West	£430	£77					
England	£8,068	£144					

Source: HM Treasury, <u>PESA 2019</u>, Table 9.10; ONS, mid-year population estimates for mid-2018 via nomisweb.co.uk

3. Increasing supply in England: barriers and solutions

Box 1: Manifesto commitments General Election 2019

Conservative Party: A commitment to "continue to increase the number of homes being built" and to "rebalance the housing market towards more home ownership. The Queen's Speech December 2019 included a commitment to build "at least a million more homes over this Parliament."

Labour Party: A commitment to create a new Department for Housing and to "deliver a new social housebuilding programme of more than a million homes over a decade, with council housing at its

Liberal Democrats: A commitment to build at least 100,000 social rented homes per year and ensure that total housebuilding increases to 300,000 homes per year.

Green Party: A commitment to create enough affordable homes, including 100,000 social rented homes each year built to a Passivhaus or equivalent standard.

Although there is consensus around the long-term under-supply of housing and the need to address this, there is less agreement within the industry about *how* best to achieve the necessary step-change in supply. Commentators agree that there is no 'silver bullet' and call for a range of solutions across several policy areas. For example, the <u>UK Housing</u> Review 2015 called for "a comprehensive housing strategy" with "actions coordinated and sustained over at least a decade." 24 Shelter and KPMG in Building the homes we need: a programme for the 2015 government (2015), set out a series of measures aimed at reversing "the model of a high cost, low output housing sector to a low cost, high output one" having identified that there are "a number of selfsustaining and self-reinforcing problems that must all be addressed if the housing shortage is to be rectified." 25

There is no 'silver bullet' that will increase housing supply. A range of policy responses is required.

As discussed in **1.2** of this paper, there is a lot of focus on the need to increase supply but affordability in the private and social sectors is also regarded as critical.

The 2015 Government set out an ambition to deliver 1 million net additions to the housing stock in England by the end of the Parliament, which was expected to be in 2020.²⁶ This translated into around 200,000 net additions per year. This 'target' was arrived at after consideration of the household formation statistics.²⁷ Critics said that the figure did not take account of the backlog of housing need.²⁸ Research by Heriot-Watt University for the National Housing Federation

Supply is 'critical' but affordability in the private and social sectors also needs to be considered.

²⁴ <u>UK Housing Review 2015</u>, Steve Wilcox, John Perry and Peter Williams, March 2015

²⁵ Shelter and KPMG (2015), <u>Building the homes we need: a programme for the 2015</u> government, p32 and p50

Net additions includes, for example, conversions and changes of use in addition to newly built housing.

²² Mar 2016 - Economics of the United Kingdom Housing Market - oral evidence,

²⁸ Shelter and KPMG (2015), <u>Building the homes we need: a programme for the 2015</u> government, pp19-20

(NHF) and Crisis, calls for 340,000 new homes each year up to 2031.²⁹ This research identifies a need for 145,000 affordable homes per year of which 90,000 should be for social rent.30

The previous Conservative Government was elected in 2017 with a manifesto pledge to meet the 2015 commitment to deliver 1 million homes by the end of 2020 and to "deliver half a million more by the end of 2022." The current Government elected in December 2019 is committed to building at least a million more homes over this Parliament:

...we will continue our progress towards our target of 300,000 homes a year by the mid-2020s. This will see us build at least a million more homes, of all tenures, over the next Parliament – in the areas that really need them. And we will make the planning system simpler for the public and small builders, and support modern methods of construction.31

In addition to guestioning whether a target to deliver 1 million homes is ambitious enough, doubt was expressed over whether this number was achievable. The House of Lords Select Committee on Economic Affairs put this guestion to the then Housing Minister, Brandon Lewis, during its Building More Homes inquiry. The Committee concluded that the target "was not based on a robust analysis" and went on to recommend that the housing crisis required the development of at least 300,000 new homes annually "for the foreseeable future". 32 The Committee called on the Government at that time to "recognise the inability of the private sector, as currently incentivised, to build the number of homes needed." 33 Knight Frank's housebuilder survey 2018 reported that 61% of respondents thought that between 200,000 and 250,000 net additional homes would be achievable by 2022 in current market conditions:

A quarter believe net supply will be fewer than 200,000, and 13% said levels would reach 250,000-300,000. Only 1% of respondents thought more than 300,000 was achievable by 2022.34

The 2015 Government took action to stimulate housing supply through a variety of schemes.³⁵ In its response to Building More Homes, the Government referred to these schemes and also to additional funding and measures announced during the <u>Autumn Statement 2016</u>.³⁶ The response acknowledged that "we have much more to do as a country

The current commitment is to build one million homes by the end of the Parliament.

National Housing Federation (NHF) Press Release, England short of 4 million homes, 18 May 2018

³⁰ Ibid.

Conservative and Unionist Party Manifesto 2019, p31

³² Select Committee on Economic Affairs, 1st Report of Session 2016-17, Building More Homes, HL Paper 20, 15 July 2016, para 84

³³ Ibid., para 85

³⁴ Knight Frank, <u>Housebuilding Report 2018</u>, July 2018, Figure 3, page 3.

For more information see Library briefing paper 06416: Stimulating housing supply -Government initiatives (England)

Government response to the House of Lords Economic Affairs Committee Report: "Building more homes" CM 9384, December 2016

to build more homes and that the Government has a role to play in making sure our housing market works for everyone." 37

February 2017 saw the publication of the Housing White paper Fixing our broken housing market, 38 which set out "a comprehensive package of reform to increase housing supply and halt the decline in housing affordability." 39 When giving evidence to the Public Accounts Committee in February 2017, Melanie Dawes, Permanent Secretary at DCLG, was guestioned on when the gap between net additions to the stock and the demand for new housing would be eliminated. She replied:

It will continue as it has done for decades. I agree, and that will show itself primarily in affordability and in some places in homelessness. I am simply being honest with you. For something on this scale and of this magnitude, we do not have some neat line that tells us when those paths will cross. 40

The following sections highlight <u>some</u> of the key barriers and potential solutions to increasing housing supply which have been identified by commentators. As noted above, there is a lack of consensus around all the issues and possible approaches. Some proposals, such as building on the green belt, are particularly contentious. The paper has been updated to include reference to proposals contained in the Housing White Paper, and subsequent developments, where appropriate.

A request made by the economist, Dame Kate Barker, when giving evidence to both the House of Lords Economic Affairs Committee⁴¹ and the Treasury Committee, during its inquiry into housing policy following the Autumn Statement 2016, 42 was for housing policy to be joined up between the Treasury, Department for Work and Pensions (DWP), Department for Communities and Local Government (now the Ministry of Housing, Communities and Local Government, MHCLG) and the Bank of England.

3.1 The local authority and housing association contribution

The table on page 19 of this paper demonstrates that the delivery of more than 200,000 homes per year in England has, since 1939, only happened largely because of major public sector (local authority) housebuilding programmes. The Shelter and KPMG report Building the homes we need: a programme for the 2015 government (2015) states that, since World War II, private housebuilding has been through three major periods of expansion followed by contractions and after each crash the recovery has been slower, with the result that:

Since 1939, the delivery of 200,000 new homes per year in England has largely been due to major public sector building programmes.

Cm 9352, Fixing our broken housing market, February 2017

³⁹ Cm 9362, <u>Autumn Statement 2016</u>, November 2016, para 3.11

⁴⁰ HC 958, 22 February 2017, Q132

⁴¹ Select Committee on Economic Affairs, 1st Report of Session 2016-17, <u>Building More</u> Homes, HL Paper 20, 15 July 2016, para 59

HC 861, 7 December 2016, Q50

...for more than half the period, private house building has either been contracting or stagnant, and total output has ratcheted steadily down with each cycle.43

In this context, the contribution of the local authority and housing association sectors could be significant in achieving the necessary stepchange in housing supply. The House of Lords Select Committee on Economic Affairs was emphatic on this point:

To achieve its target the Government must recognise the inability of the private sector, as currently incentivised, to build the number of homes needed.44

Local authorities and housing associations need to make a much bigger contribution to housebuilding if it is to reach required levels.45

A further argument used to support the development of more social and affordable rented housing, is its potential to reduce Housing Benefit expenditure over the long-term. 46 While there is agreement that overall supply is important, commentators are increasingly focusing on the need to deliver more truly affordable housing to tackle living standards and "loosen the grip of poverty." 47

The local authority and housing association sectors are keen to do more and argue that they have the capacity to deliver.

The National Housing Federation's (NHF)⁴⁸ submission to the 2016 Autumn Statement expressed a desire in the housing association sector to work with the Government to "deliver 335,000 homes over the lifetime of this Parliament" with an offer of "£6 of private investment for every £1 of public money, maximum flexibility in the way we use our existing resources and a guarantee that all profits are reinvested in homes and communities." 49 The NHF welcomed the commitment contained in the Social Housing Green Paper (August 2018) to "protect and grow" the contribution of social housing to the housing market. 50

The NHF's submission to the 2018 Budget referred to the "series of welcome commitments made to the housing association sector" over the previous 12 months. 51 These commitments included:

An increase in funding for affordable housing of £2 billion – increasing the Affordable Homes Programme to £9.1 billion. 52 Alongside the £2 billion announced in Budget 2017, the Government said that this support could be used for social housing in addition to affordable rent and low-cost home ownership products.

⁴³ Shelter and KPMG (2015), <u>Building the homes we need: a programme for the 2015</u> government, p20

⁴⁴ Select Committee on Economic Affairs, 1st Report of Session 2016-17, <u>Building More</u> Homes, HL Paper 20, 15 July 2016, para 85

⁴⁵ Ibid., para 56

⁴⁶ Ibid., para 201

⁴⁷ Joseph Rowntree Foundation, <u>Affordable housing: why current plans to invest don't</u> go far enough, 27 March 2018

The representative body of housing associations.

⁴⁹ NHF, <u>An offer for everyone</u>, October 2016

⁵⁰ Cm 9671, MHCLG, <u>A new deal for social housing</u>, August 2018, p11

⁵¹ NHF, <u>Submission: Budget 2018</u>, 28 September 2018

⁵² Announced at Budget 2017.

- Confirmation of a five-year rent settlement from 2020.53
- A further £2 billion initiative announced in September 2018. Under this scheme, associations can apply for funding and enter into longer-term partnerships up to 2028/29.54 The NHF described this as lending further "long term certainty to associations' operating environment".55

The submission called for measures to build on Homes England's strategic partnerships and the £2 billion up to 2028/29 to deliver "ten**year certainty over housing investment**". There was also an emphasis, as there had been in previous submissions, on a more flexible funding system:

We are keen to see Homes England consolidate its existing funding streams into a single fund, and to remove restrictions around where future funding for social rent can be spent. Instead, Homes England should be allowed to work with local areas, to deliver according to local need.56

To achieve the 145,000 new affordable homes needed per year identified in the Heriot-Watt research⁵⁷, the NHF estimated that around £8.1 billion of grant funding would be needed annually.

The current Government has committed to "renew the Affordable Homes Programme". 58 The NHF's submission to the 2020 **Budget** identifies certainty over funding for the Programme beyond 2021 as a priority:

This would provide stability to housing associations and give their boards the confidence to continue with their ambitious development plans, avoiding a cliff-edge where development would stop.59

The submission makes a case for £12.8 billion in investment per year for ten years to build one million additional social rent and shared ownership properties:

To deliver the homes we need requires £12.8bn of government investment per year, in real terms, for the first ten years. This funding should be long term, flexible, available around the country, and should offer a higher level of grant per home, an average of 44%.

This ambitious kind of funding programme would unlock further borrowing from housing associations. They could then more than match government funding to build the truly affordable homes we need to tackle homelessness and reduce the cost of living for many hardworking families. No part of England would be left

From April 2020 social landlords will be able to apply annual rent increases for five vears of CPI+1%. Setting Social Rent (Capital Economics, February 2018) concluded that higher increases could be sustainable in some areas to provide more properties.

⁵³ Summer Budget 2015 announced that social housing providers would have to reduce their rents by 1% each year for four years up to 2020. Analysis of the impact on associations by Savills Housing Consultancy, and seen by *Inside Housing*, reported that the sector's financial capacity had reduced by 9% since the rent cut began in April 2016. Inside Housing, Sector's capacity down 9% since rent cut, research shows", 9 March 2018

⁵⁴ PM to address the National Housing Federation summit, 18 September 2018

NHF, Submission: Budget 2018, 28 September 2018

⁵⁶ Ibid.

⁵⁷ See p27

Background notes to the Queen's Speech, December 2019, p48

NHF Submission: Budget 2020 – A Home for Everyone, February 2020

behind, with communities around the country seeing beautiful, great quality homes to rent and own.

Investing in new homes could also add £120bn to the economy each year, distributed across the country. As Britain negotiates a new deal with the EU, a social housing development programme can quickly create new jobs in construction and other industries; bringing investment to our local economies. It would also allow housing associations to invest in new technologies, Modern Methods of Construction and more. Effectively, every pound spent by the government would generate up to £8.22, boosting the economy in a balanced and sustainable way. 60

The NHF's submission to the 2018 Budget suggested closing the funding gap by capturing a greater proportion of land value and to using this to fund affordable housing. The NHF estimated that this approach could reduce the annual investment needed to £2.43 billion.61

Previous NHF submissions have also focused on the need to **secure** affordable housing on public land. This 'ask' was included in the NHF's 2017 and 2018 Budget submissions, alongside a call for a national minimum threshold for affordable housing required on new housing developments. 62 The revised version of the NPPF states that where major development involving the provision of housing is proposed, planning policies and decisions "should expect at least 10% of the homes to be available for affordable home ownership." 63

The NHF's 2018 submission called on the Government to "use its position of influence to ensure that publicly held land makes the biggest possible contribution to tackling the housing crisis" – the NHF said that that Homes England should be directed to deliver 50% affordable housing across its land disposal and development programme. 64

Reflecting on the 2018 Budget, Kate Henderson, CEO at the NHF, expressed disappointment that the opportunity to overhaul how land is sold had not been taken to ensure the delivery of more social rented homes. 65

Unlocking private finance – associations use public funding to lever in private finance for housing development. In its 2016 submission to the Autumn Statement, the NHF argued that there was a "strong case" for the continuation of the Affordable Homes Guarantee scheme (AHGS) which had given them access to long-term, competitively priced finance to deliver affordable homes.66

The 2018 submission welcomed the announcement in Autumn Budget 2017 of a further £8 billion of guarantees but urged the Government to For more information on ideas about capturing land value see section 3.2 of this paper.

After the Autumn 2017 Budget, the NHF said that there was "a distinct lack of radial solutions to the longstanding issues of public sector land and the sanctity of the greenbelt.

⁶⁰ Ibid.

⁶¹ NHF, Submission: Budget 2018, 28 September 2018

⁶² NHF, Submission: Autumn Budget 2017, 22 September 2017

⁶³ MHCLG, National Planning Policy Framework, February 2019, para 64 [exemptions to this requirement will be allowed in certain circumstances]

NHF, Submission: Budget 2018, 28 September 2018

⁶⁵ Inside Housing, "Budget a 'missed opportunity' on housing says NHF", 30 October

⁶⁶ NHF, <u>An offer for everyone</u>, October 2016

"announce how this will be used, and to ensure support for affordable homes forms an important part." 67

Shelter and KPMG proposed the establishment of a national Housing and Infrastructure Bank funded from Housing ISAs along the lines of the Dutch Bank, Nederlandse Gemeenten (BNG):

A similar structure could be set up in the United Kingdom, with ownership of the bank exclusively in the hands of the government, shared with local authorities or as a not-for-profit vehicle. The bank would need to raise finance so that it could extend loans to housing associations and other providers of new affordable housing. This could come from issuing bonds to the capital markets, as is the case with BNG, and the bank could also use special savings accounts (housing ISAs) to raise finance from retail deposits, as in the french livrét A scheme. The Bank could be a new institution, or part of an existing or planned institution such as the Green Investment Bank, British Investment Bank or homes and communities Agency (HCA).68

The local authority contribution to new housing supply contracted after the early 1980s, but many authorities are keen to explore how they can increase their contribution. The self-financing settlement, which became operational from April 2012, gave authorities the opportunity, within certain parameters, to use their rental income to support housing investment. 69 These opportunities were limited by the imposition of borrowing caps and, more recently, the requirement on social landlords to reduce rents by 1% in each year for four years from April 2016.

A report by the Chartered Institute of Housing (CIH) and the Chartered Institute of Public Finance and Accountancy (CIPFA), Investing in Council Housing (2016), estimated that the 2012 settlement originally offered the potential for authorities to develop 550,000 new build properties over 30 years. Inflationary changes by 2016 had reduced this to 160,000 units, while rent reductions reduced capacity further to 45,000 units. 70 Financial uncertainty, coupled with challenges posed by the 2015 Government's proposals on selling higher-value properties and changes to Housing Benefit entitlement, 71 which, in turn, threatened local authorities' rental streams, meant that authorities had taken a cautious approach to new housing development.

After 2012 there were various calls for a relaxation of local authority **borrowing caps**. 72 Opponents of the caps argued that authorities should be able to borrow to build social housing within the existing

Authorities that were keen to develop new social housing had taken a cautious approach due to borrowing caps and social sector rent reductions.

NHF, Submission: Budget 2018, 28 September 2018

⁶⁸ Shelter and KPMG (2015), <u>Building the homes we need: a programme for the 2015</u> government, p75

⁶⁹ See Library briefing paper 06776, <u>Local housing authorities - the self-financing</u> regime: progress and issues

⁷⁰ CIH and CIPFA, <u>Investing in Council Housing</u>, July 2016

The Government has said that the higher value sales policy will not be implemented and Local Housing Allowance rates will not be extended to cover claimants living in the social rented sector.

See Library briefing paper 06776, Local housing authorities - the self-financing regime: progress and issues

prudential regime. Governments, until late 2018, resisted these calls on the basis that additional borrowing would have an impact on the Public Sector Borrowing Requirement (PSBR).73

In **Building More Homes**, the House of Lords Economic Affairs Select Committee described restrictions on authorities' ability to borrow to build housing as "arbitrary and anomalous" and recommended "that the Government allows local authorities to borrow under the prudential regime to build all types of housing." 74

When challenged on borrowing caps, the 2015 and 2017 Governments referred to the fact that authorities were not utilising their existing borrowing headroom. Evidence submitted to the Communities and Local Government Select Committee's inquiry, Capacity in the homebuilding industry (April 2017), suggested that this was a reaction to funding cuts and uncertainty: "They argue that the chance for increased borrowing headroom is no longer seen as an opportunity to take additional action, but as a necessary protection from further cuts and intervention." 75 In an article for *Inside Housing* on 26 July 2018, John Perry explained in some detail why authorities might not be using their full borrowing capacity. 76

However, the Autumn 2017 Budget announced that councils in areas with high affordability pressure would be able to bid for increases in their borrowing caps from 2019-20. Up to £1 billion in additional borrowing was possible to the end of 2021-22.77 Bidding guidance for local authorities outside of London was published on 26 June 2018. A <u>parallel prospectus</u> was published for London; the capital secured half of the additional borrowing capacity.

This was followed by Prime Minister May announcing, during her speech to the Conservative Party Conference on 3 October 2018, that borrowing caps would be lifted to support more housebuilding.⁷⁸ The then Chancellor announced the lifting of borrowing caps with effect from 29 October 2018 during the Budget:

...the Housing Revenue Account cap that controls local authority borrowing for house building will be abolished from 29 October 2018 in England, enabling councils to increase house building to around 10,000 homes per year. The Welsh Government is taking immediate steps to lift the cap in Wales.⁷⁹

The announcement was greeted warmly within the sector. The Resolution Foundation commented on the potential impact:

The Office for Budget Responsibility (OBR) estimates that councils could complete an additional 20,000 new units by 2023-24 (and

The 2015 and 2017 Governments argued that local authorities were not using their existing borrowing headroom.

⁷³ See: <u>HL3457 – Written Question - 7 December 2016</u>

⁷⁴ Select Committee on Economic Affairs, 1st Report of Session 2016-17, Building More Homes, HL Paper 20, 15 July 2016, para 220

⁷⁵ HC 46, Tenth Report of session 2016-17, 29 April 2017, para 54

⁷⁶ Inside Housing, Why councils don't use all their existing borrowing capacity?", 26 July 2018 [subscription required]

⁷⁷ HC 587, November 2017, para 5.23

⁷⁸ Prime Minister's Conference Speech, 3 October 2018

HMT, HC 1629, 2018 Budget, para 4.56

we estimate a further 7,000-plus units could be started by this point). Construction on this scale would represent a significant step-change for local authorities: in England and Wales they built a mere 1,900 new homes in 2017-18.80

The Resolution Foundation's <u>blog</u> identified potential savings for individuals and the State due to lower social rent levels compared to private rents and consequent Housing Benefit savings. Several factors were identified as explanations for the OBR's assessment of "uncertainty around local authorities' use of the extra borrowing room as 'medium to high" including:

- The continuation of the Right to Buy which could temper councils' appetite to build. Some authorities may prefer to build through local housing companies.
- The requirement for additional funds to combine with borrowing:
 - "money available for affordable homes is still below the levels we saw in 2008-2010, and much already allocated to ongoing activities, councils may not be able to take full advantage of new borrowing opportunities without additional grant finance."
- Existing in-house capabilities of many councils to manage complex building programmes should not be over-estimated.81

The 2019 UK Housing Review Autumn Briefing Paper commented on the prospects for a growth in council housing:

Although many councils are building without grant, growth probably does depend on additional grant funding at levels which allow building for social rent.82

Prior to the 2018 Budget, research conducted by Capital Economics for the Local Government Association (LGA) was reported as having identified that councils could generate £320 billion for the economy over the next 50 years if they were able to build "a new generation of high quality council housing". The research found:

- Every £1 invested in a new social home generates £2.84 in the wider economy.
- Every new social home would generate a saving of £780 per year in Housing Benefit.
- Every new social home would generate a fiscal surplus through rental income.83

160 English local authorities had a Housing Revenue Account (HRA) as at 29 October 201884 – there are reports of authorities seeking to reopen their HRAs following the lifting of borrowing caps.

John Perry, housing policy advisor at the Chartered Institute of Housing argues that the Government should adopt international

⁸⁰ Resolution Foundation blog, <u>Lifting the lid on the borrowing cap</u>, 31 October 2108

⁸¹ Ibid.

⁸² Perry J, Stephens M; Williams P; Fitzpatrick S; Young G: <u>2019 UK Housing Review</u> Autumn Briefing Paper, p9

⁸³ LGA, "Potential £320 billion windfall from new generation of high quality council housing", 28 October 2018

Written question -181173, 29 October 2018

accounting conventions to take borrowing for council housing investment out of the main measure of government debt.85

There is no correlation between an authority's need and desire to invest in its existing stock or develop new housing and its ability to utilise additional borrowing capacity under self-financing. London Councils' evidence to the Communities and Local Government Select Committee's inquiry into Financing New Housing Supply (2010-12) highlighted this issue and **proposed that authorities** should be able to share their borrowing capacity:

This would in effect merely re-distribute existing debt around local authorities and would not add to the aggregate HRA-related debt. However, at the moment it is not possible and would need central government's approval to happen. As such a move would not add to the aggregate debt, and would allow boroughs to act far more like the housing business managers that HRA devolution implies, the freedom to swap headroom in this manner is something that we would strongly urge the Government to actively consider in the coming months.86

This approach, which the Committee recommended, was also supported by Labour Party-commissioned Lyons housing review $(2014)^{.87}$

A further area where authorities argue for flexibilities is to enable them to replace properties sold through the Right to Buy (RTB), for example by:

...allowing councils to keep all of the receipts from sales and relaxing rules on how these are reinvested, for example by extending the three year time limit and removing restrictions which prevent receipts from being used to fund more than 30 per cent of the cost of a new home.88

On publication of the March RTB 2018 statistical bulletin the former Housing Minister, Dominic Raab, issued a Written Statement commenting on the failure to meet the three-year replacement target in which he raised the possibility of additional flexibility on authorities' use of capital receipts.89

Subsequently, the Government published a consultation paper on Use of receipts from Right to Buy sales in August 2018 with submissions invited up to 9 October 2018. The Government response is yet to be published.

A joint report published by the CIH, National Federation of ALMOs (NFA) and the Association of Retained Council Housing (Arch), Local authority new build programmes and lifting the HRA borrowing caps In February 2018 *Inside Housing* reported that the Welsh Government was "in talks" on moving unused borrowing capacity around the sector.

Statistics on the RTB show that the aim of replacing all properties sold under the incentivised RTB is not on track.

⁸⁵ John Perry, Public Finance, Lifting the HRA borrowing cap should come with accounting changes", 22 October 2018

⁸⁶ HC 1652, Eleventh Report of 2010-12 Volume I, Financing New Housing Supply, May 2012, Ev 134-5

⁸⁷ The Lyons housing review, 2014 p145

^{88 &}lt;u>CIH submission to the Autumn Statement 2016</u>, October 2016

Social Housing Update: Written Statement - HCWS614, 29 March 2018

(January 2020), describes the rules on the use of RTB receipts as "a severe impediment" to local authority building programmes. 90

The <u>CIH submission to the Autumn Statement 2016</u> noted that many councils were exploring alternative models for housebuilding such as housing companies and other means of funding development outside of the HRA. The CIH called on the Government to "consider options to support this kind of development." 91 The Smith Institute predicted in 2017 that on current trends up to half of all councils in England could have a local housing company by 202092, although this was before the lifting of the HRA borrowing caps. The LGA published Innovation in council housebuilding in October 2018 which provides examples of councils' innovative approaches to housing development.

<u>Fixing our broken housing market</u> expressed support for local housing companies:

There are a number of good examples of Local Development Corporations, local housing companies and/or joint venture models building mixed sites, which include new market housing for sale or private rent, as well as affordable housing. We welcome innovations like these, and want more local authorities to get building. To that end we will seek to address the issues that hold them back. However, we want to see tenants that local authorities place in new affordable properties offered equivalent terms to those in council housing, including a right to buy their home.93

Commentators are concerned that a requirement to offer the Right to Buy to tenants occupying properties built by council owned housing companies could threaten the viability of schemes. 94 Support for local authority housing companies was reiterated in A new deal for social housing (August 2018), as was the requirement to ensure that residents should have the opportunity to become homeowners. 95 The current Government's 2019 manifesto referred to rebalancing the housing market towards more home ownership. 96 There was no commitment in the manifesto to building a specific number of homes at social rents, but a forthcoming Social Housing White Paper will "set out further measures to empower tenants and support the continued supply of social homes." 97

The representative bodies of both housing associations and local authorities agree that to make a significant contribution to housing supply, the sectors require certainty around public policy matters. The House of Lords Select Committee on Economic Affairs concluded:

The Housing White Paper said the Government would seek to support local authority owned housing companies and help them to build. (para 3.28)

⁹⁰ CIH; NFA; Arch, <u>Local authority new build programmes and lifting the HRA</u> borrowing caps, January 2020, p4

CIH submission to the Autumn Statement 2016, October 2016

⁹² Smith Institute, Delivering the renaissance in council-built homes – the rise of local housing companies, October 2017

Cm 9352, Fixing our broken housing market, February 2017, para 3.28

⁹⁴ See for example: <u>LGA Briefing on the Housing White Paper</u>, February 2017

⁹⁵ MHCLG, A new deal for social housing, 14 August 2018, paras 154-156

Conservative and Unionist Party Manifesto 2019, p30

Ibid.

Government must recognise the effect that constant changes in public policy have on the housing market; housebuilders, housing associations and local authorities are unlikely to commit to large building programmes amid such uncertainty.98

3.2 Land supply and capturing value

Around 10% of land in England is classed as 'urban' and 1% has domestic buildings on it. 99 While there is sufficient land to build on, land is scarce in economic terms as its supply is inherently limited and fixed. This leads, it is argued, to developers having to undergo 'fierce' competition for land "while remaining uncertain as to what planning permission they will be able to secure." 100 The price of land is certainly viewed as a barrier to housebuilding. The gain in value that planning permission offers is said to encourage strategic land trading, rather than development, "resulting in the most profitable beneficiaries of residential development being the land owner, not the developer." 101 High land prices can, in turn, force down the quality and size of new homes and present difficulties for small and medium sized enterprises (SMEs) when seeking to compete for sites to develop. The New Economics Foundation (NEF) in What lies beneath (July 2018), argued that unaffordable land is "at the heart of the housing crisis" and that "any solution to the housing crisis will never succeed unless it takes major steps to address our broken land system." 102

Shelter and KPMG suggest that combined features of the land market mean that there is little competitive pressure at the consumer end of development process:

...the development process is highly vulnerable to shocks, requiring developers to minimise build costs and maximise sale prices by building at a rate that is not related to demand for homes, but demand for homes at certain prices. This strategy is only possible because barriers to entry and market concentration mean there is little competitive pressure at the consumer end of the development process, which might otherwise drive down margins. Competition is focused on acquiring land, rather than satisfying consumers, the result is a vicious circle in which high land prices ensure housing output remains low and house prices high – which in turn feedback to sustain higher land prices. 103

One potential response to this could be a Land Value Tax (LVT). Essentially, under this system land-owners would be required to make payments based on the current market value of land, irrespective of whether, or how well, the land is used. Proponents argue that:

⁹⁸ Select Committee on Economic Affairs, 1st Report of Session 2016-17, <u>Building More</u> Homes, HL Paper 20, 15 July 2016, para 61

UK National Ecosystem Assessment, 2011, p23

¹⁰⁰ Shelter and KPMG (2015), <u>Building the homes we need: a programme for the 2015</u> government, p8

¹⁰¹ Ibid.

¹⁰² NEF, What lies beneath: how to fix the broken land system at the heart of our housing crisis, July 2018, p2

¹⁰³ Shelter and KPMG (2015), <u>Building the homes we need: a programme for the 2015</u> government, p39

The necessity to pay the tax obliges landowners to develop vacant and under-used land properly or to make way for others who will. 104

In What lies beneath (July 2018), the NEF proposed taxation mechanisms "to redistribute unfair gains which accrue to landowners through public investment and land value increases." 105

There is some support amongst economists for an LVT to replace business rates, and, ultimately, Council Tax and Stamp Duty Land Tax. These ideas have not garnered wide political support. 106

A March 2018 briefing note by thinktank Civitas proposed that councils should be allowed to buy sites at valuations that exclude potential future planning permission. This, it is argued, could reduce upfront development costs for 100,000 units from an estimated £24 billion to £15 billion using a new code for valuing land. 107

There does appear to be some support for reforms to the Land Compensation Act 1961 and for changes to the prospective use value that landowners can charge for sites. Labour's Green Paper, Housing for the Many (April 2018) contained the following commitment:

A Labour Government will establish an English Sovereign Land Trust to work with local authorities to enable more proactive buying of land at a price closer to existing use value. As part of this we will consider changes to the rules governing the compensation paid to landowners. 108

Labour's 2019 manifesto reiterated the commitment to setting up a Land Trust with powers to buy land cheaply for low-cost housing. 109

The NHF's submission to Budget 2018 said "the cost and availability of land remains the single biggest barrier housing associations face to building more homes, more quickly." 110 The NHF called for:

- Reform of the Land Compensation Act 1961 to enable a fairer proportion of the uplift in land value to be shared with the community, including for affordable housing.
- A commitment to deliver 50% affordable housing on public sector land.
- A transparent database of land ownership. 111

The New Economics Foundation has suggested that taxation mechanisms could "either involve capturing one-off increases in value that come with new development or capturing some or all land value increases over time."

¹⁰⁴ Land Value Taxation Campaign [accessed on 4 January 2017]

¹⁰⁵ NEF, What lies beneath: how to fix the broken land system at the heart of our housing crisis, July 2018, p2

¹⁰⁶ Institute for Economic Affairs, <u>The case for a Land Value Tax</u>, 15 February 2016

¹⁰⁷ Civitas, Reform of the land compensation rules: How much could it save on the cost of a public-sector housebuilding programme? March 2018

Labour Party, Housing for the Many, April 2018, p22

¹⁰⁹ Labour Manifesto 2019 – Tackle poverty and inequality

¹¹⁰ NHF, <u>Submission: Budget 2018</u>, 28 September 2018

¹¹¹ Ibid.

Former Conservative Planning Minister, Nick Boles, expressed some support for giving authorities the ability to buy land at current use value¹¹² and, in Green, Pleasant and Affordable (June 2018), Neil O'Brien, writing for the Conservative think tank, Onward, said:

Give councils borrowing power to buy land and grant themselves planning permission, to enable councils to capture more of the gains from development. Reform the 1961 Land Compensation Act to clarify that local and central government can purchase land at current market use values, not inflated or speculative "hope" values. Reform Section 106 to relax constraints on what councils can charge. 113

The Housing, Communities and Local Government Select Committee conducted an inquiry into land value capture which reported on 13 September 2018. 114 The Government response was published in November 2019. 115 The Committee concluded that there was scope for central and local government to claim a greater proportion of land value increases through "reforms to existing taxes and charges, improvements to compulsory purchase powers, or through new mechanisms of land value capture." 116 The previous Conservative Government agreed that there was scope to claim a greater proportion of land values but intended to "evolve the existing system of developer contributions to make them more transparent, efficient and accountable". There was an intention to "continue to explore options for further reforms to better capture land value uplift, providing it can be assured that the short-run impact on land markets

On the Committee's call to reform the Land Compensation Act 1961 to allow authorities to compulsorily purchase land at a fairer price, the 2017 Government said:

does not distract from delivering a better housing market." 117

Through the Housing and Planning Act 2016 and Neighbourhood Planning Act 2017, the Government has recently taken forward wide-ranging reforms to make the compulsory purchase process clearer, fairer and faster for all. These reforms include extensive changes to the Land Compensation Act 1961. We are keen to let these recent reforms bed in but will continue to monitor their practical application and remain open to considering practical improvements to the framework. 118

In January 2020 the UK Collaborative Centre for Housing Excellence (CaCHE) published a briefing paper on Capturing increases in land value. 119 The paper looks at the arguments for capturing increases in land values and reviews evidence on the impact of policies to date and what more might be done. The paper includes consideration of experience overseas and within the nations of the UK.

There is some support for reforms to the Land Compensation Act 1961 to enable land purchase at current use value.

¹¹² Financial Times, "Tory MP's housing reforms divide industry," 14 November 2017

¹¹³ Neil O'Brien MP, Onward, <u>Green, Pleasant and Affordable</u>, June 2018, p8

¹¹⁴ HC 766, Tenth Report of 2017-19, 13 September 2018

¹¹⁵ CM 9734, November 2018

HC 766, Tenth Report of 2017-19, 13 September 2018

^{117 &}lt;u>CM 9734</u>, November 2018, para 11

¹¹⁸ Ibid., para 29

¹¹⁹ Crook T: <u>Capturing increases in land value</u>, 13 January 2020, CaCHE

There is support for an increase in transparency of the land supply **system** through the release of data on land market activity and for incentives to promote the development of stalled sites. Better data would, it is argued, create a more level playing field and enable small builders to find sites more easily. 120 The Lyons Housing Review of 2014 recommended that the Land Registry should open up land ownership information to the public and that it should be made a legal requirement to register land option agreements, prices and transactions:

Greater transparency about ownership, options and transactions would deliver a number of important benefits that would result in better operation of the land market. It would assist in effective plan making by enabling local authorities to properly assess land availability and the record of landowners, agents and developers in bringing forward sites. It would greatly assist local authorities and other developers in land assembly, and provide information on achievable prices to landowners. It would also improve understanding of the viability of schemes to assist in negotiations of planning obligations. This would also increase the chance of planning gain being financed by a landowner rather than a developer. 121

Fixing our broken housing market set out measures the 2015 Government intended to take to increase the transparency of land ownership and interests, including:

- A target for HM Land Registry to achieve comprehensive land registration by 2030 with all publicly held land in areas of high housing need registered by 2020, with the rest to follow by 2025.122
- Consult on improving the transparency of contractual arrangements used to control land with legislation to follow "at the earliest opportunity."
- The release of the commercial and corporate ownership data set and the overseas ownership data set free of charge, and publication of a draft Bill on the reform of restrictive covenants and other interests. 123

The annex to the White Paper contained consultation guestions on these proposals. Responses could be submitted up to 2 May 2017.

Is land banking a problem?

Land banking describes the practice of land-owners who retain land while its value grows until it can be built on more profitably, sold on at an increased price, or is simply retained as an asset.

Several studies have considered whether land banking takes place. For example, a report by Molior for the London Mayor in 2012 found that of the 210,000 existing planning permissions for new homes in London, The Housing White

Paper contained

measures aimed at improving the transparency of land ownership and interests in land. (paras 1.17-21)

¹²⁰ Shelter and KPMG (2015), <u>Building the homes we need: a programme for the 2015</u> government, p13

The Lyons Housing Review, 2014, p63

¹²² In June 2019 the Government said it was working with the Land Registry to meet the White Paper commitments on land registration. Housing: Written question -258995, 3 June 2019

¹²³ Cm 9352, Fixing our broken housing market, February 2017, paras 1.17-21

55% were in the control of building firms while 45% were in the control of non-building firms such as investment funds, historic land owners, government and developers who do not build. 124 Molior concluded that accusations of land banking directed at builders were "misplaced." An update report in 2014 found a smaller percentage of planning permissions held by non-developers. 125

It is acknowledged that developers retain stocks of land with planning permission as a strategy for managing pipelines and smoothing out peaks and troughs in resource allocation. There are also holdings of strategic land banks which are sites without planning permission which are generally held under option, i.e. not recorded as in the developer's ownership. Shelter and KPMG concluded that incentives to get strategic land through planning are "very high" and expected any issues to be:

...more at the strategic and local planning level, with a lack of visibility over land control and intent meaning that it is less each to match planning strategy with land that is controlled by developers and hence more likely to be able to be brought forward quickly for development. 126

Sir Oliver Letwin's review of build-out rates, the <u>final report</u> of which was published in October 2018, found no evidence of speculative land banking by large developers:

The other allegation – that the 'real option' value attaching to the non-depreciating asset of land is inducing the major house builders to engage in "land banking" in the sense of "locking away" land from the market before receiving implementable permissions is (albeit in a slightly less obvious way) equally implausible.

It is of course true that, although the land market can be highly volatile, land (unlike most assets) does not depreciate, and has generally tended to increase in value across the cycle, and has a 'real option' value. By holding rights over land that benefits from (or is soon likely to benefit from) some form of permission to build houses, the company which holds that land obtains a valuable ability to make profit by building on it at whatever time is thought likely to maximise the profitability of doing so. It would therefore be perfectly possible for financial investors of a certain kind to seek to make a business out of holding land as a purely speculative activity.

But I cannot find any evidence that the major house builders are financial investors of this kind. 127

Release of public sector land for housing

Government activity since 2010 in relation to land supply has been focused on ensuring that land in public ownership is released for **housebuilding**. Evidence submitted by the Home Builders Federation to the Lords Economic Affairs Committee said that between a guarter and

¹²⁴ Molior/GLA, <u>Barriers to housing delivery</u>, December 2012

¹²⁵ Molior/GLA, <u>Barriers to housing delivery update</u>, July 2014

¹²⁶ Shelter and KPMG (2015), <u>Building the homes we need: a programme for the 2015</u> government, p37

Rt Hon Sir Oliver Letwin, <u>Independent Review of Build Out Rates – draft analysis</u>, June 2018

a third of all potential residential land was controlled by the public sector. 128 In June 2011, the then Minister for Housing announced a plan to release enough public land to build up to 100,000 new homes by 2015. 129 The Autumn Statement 2015 saw a commitment to sell land for more than 160,000 new homes up to 2020, while the Housing Minister told the Economic Affairs Committee that the 2015 Government was aiming for 320,000 homes on public land in the Parliament. 130

The Coalition Government's land release programme attracted criticism from both the National Audit Office and the Public Accounts Committee (PAC). 131 Progress in disposing of sites was described as "slow" and many of the potential sites were considered to be at high risk of falling out of the programme. The PAC concluded that the disposals programme up to 2015 "could not demonstrate the success of the programme in addressing the housing shortage or achieving value for money." 132 The PAC did identify some improvements in guidance and monitoring arrangements related to the delivery of the disposals programme. 133

MHCLG published a progress report on the Public Land for Housing Programme 2015-2020 in May 2019. Ordnance Survey has been commissioned to monitor the progress of homes built on land released through the 2011-15 and 2015-20 programmes. Performance data was released on 6 February 2020 – the PQ response below provides an update on the Government's future intentions:

The Public Land for Housing programme (2015-2020) supports the government's Estate Strategy aim to identify and release surplus central government land. The aim of the programme is to release land with capacity for at least 160,000 homes in England from the central government estate by 31 March 2020. This followed delivery of the 2011-15 Public Land for Housing programme through which surplus land with capacity for 109,000 homes against a target of 100,000 homes was released.

The new performance data released on the Public Land for Housing Programme was published on Thursday 6th February 2020, (data release attached) and shows that since the start of the current programme to the end of June 2019, departments had sold 508 sites with capacity for c48,000 homes. We confirmed to the Public Accounts Committee in 2019 that land release for 160,000 homes will be achieved to a longer timeframe due to the complexities of disposal and the evolving demands placed on departments' estates.

Full details of the data requested are set out in the data tables document attached. To note in regards to data on affordable housing, once a site has been sold by the department, the

Performance data released on 6 February 2020 shows that land release for 160,000 homes by the end of March 2020 will not be met.

¹²⁸ Select Committee on Economic Affairs, 1st Report of Session 2016-17, <u>Building More</u> Homes, HL Paper 20, 15 July 2016, para 154

DCLG Press Release, 8 June 2011

Select Committee on Economic Affairs, 1st Report of Session 2016-17, <u>Building More</u> Homes, HL Paper 20, 15 July 2016, para 162

¹³¹ HC 634, Twenty-second report of 2016-17, 2 November 2016

¹³² Ibid., para 8

¹³³ Ibid., p3

allocation of affordable housing is agreed between local authorities and developers on a site by site basis.

We are currently considering options for a future programme that supports the government's emerging priorities, reflecting on lessons learnt from both programmes. Decisions on a future programme, including targets for departments, will be made at Spending Review. 134

On release of the data on 6 February 2020, 135 the New Economics Foundation (NEF) commented on the lack of affordable housing built on public land:

- While the government has sold enough public land for developers to build 131,000 homes, only 2.6% of those homes will be for social rent.
- 15% of homes built on public land will be classified as 'affordable housing'. However, the government does not have data on what kind of affordable housing the majority of this is. Since the government changed the definition of 'affordable' to include homes rented at 80% market rates. social rent is widely understood to be the only housing genuinely affordable to people on low incomes. Such affordable housing also includes 'shared ownership' homes, which in London are accessible to those earning up to £80,000 per year.
- As a percentage of total affordable housing built on soldoff public land, social rented housing will still only make up 17% of all affordable homes built. 136

In Building the social homes we need (November 2019), the NEF argued for, amongst other things, the ring-fencing of public land for the provision of social housing where appropriate. 137

In Building the homes we need: a programme for the 2015 government (2015) Shelter and KPMG suggested that local authorities could set up joint ventures to lease land to affordable house builders, or institutional investors, while retaining the freehold. Leasing the land would mean that authorities could receive a share of any rental income:

Capital Economics modelling shows that such a model could be set up which requires no upfront grant funding to build the affordable homes and returns between 15% and 30% of rental income to the local authority dependent on location. The downside to local authorities would simply be the opportunity cost of not selling the land to a developer for full market value at that point (although freehold ownership would be retained). 138

The Lords Select Committee on Economic Affairs expressed support for these types of initiatives and referred to calls from Orbit Group, a large

¹³⁴ Government Departments: Land: Written Question – HL1573, 26 February 2020

MHCLG, <u>Public Land for Housing Programme 2015-2020 data release</u>, 6 February

¹³⁶ NEF, <u>Sold off public land is creating miniscule amounts of affordable housing</u>, 18 February 2020

Beswick J: McCann D; Wheatley H: NEF, Building the social homes we need, November 2019

¹³⁸ Shelter and KPMG (2015), <u>Building the homes we need: a programme for the 2015</u> government, p76

housing association, for the identification and release of government owned land specifically for the building of rented properties. Orbit's suggested model would involve deferring the land costs for a period, e.g. 30 years, to ensure rents charged are affordable. 139

The 2017 Government's response (November 2018) to the Select Committee's inquiry into land value capture set out the local authority and Homes England role in land assembly:

The revised National Planning Policy Framework encourages local authorities to take a proactive approach to land assembly, supported where necessary by the use of compulsory purchase powers, where doing so would help to secure better development outcomes. This work is supported by MHCLG's Land Release Fund which supports councils to bid for funding for land remediation and small-scale infrastructure, which will help bring sites forward for housing that would not have otherwise been developed. Additionally the £1.3billion Land Assembly Fund, launched in September 2018, enables the acquisition of land needing work to get it ready for the market.

Homes England also have an important role in assembling land for housing. They use mechanisms enabling control of the pace of development on land it disposes through the Public Land for Housing Programme. Instead of freehold sales, Homes England in many cases use building leases, which grant developers permission to build homes on its land. Freeholds are passed directly to homeowners. Conditions within the building lease set development milestones. In the event of failure by developers to meet milestones or other requirements within the lease, Homes England have the power to terminate leases and bring the land back to the market. Homes England already have broad compulsory purchase powers under section 9 of the Housing and Regeneration Act 2008 which can be used to assemble land for housing development and regeneration projects. In the Housing White Paper, Homes England committed to making more proactive use of these powers. 140

A PQ response issued on 3 March 2020 provided an update on local authority land release activity:

In addition, at Budget 2016, an announcement was made that councils would collaborate with central government on a local authority land ambition, working with their partners to release surplus local authority-owned land with the capacity for at least 160,000 homes by the end of March 2020. As of August 2019, two-thirds of local authorities in England were forecasting the release of land for approximately 128,000 homes by the end of March 2020. We will report on the final local authority land ambition numbers in Summer 2020 once the final set of data has been collected. We are considering options for the future of the local authority land ambition after March 2020, including estimating the amount of surplus local authority land that could be used for housing.

Information on land held by individual sectors is continually refined. 141

¹³⁹ Select Committee on Economic Affairs, 1st Report of Session 2016-17, <u>Building More</u> Homes, HL Paper 20, 15 July 2016, para 176

¹⁴⁰ CM 9734, November 2018, paras 43 and 44

¹⁴¹ Land: Public Sector: Written guestion – 18549, 3 March 2020

NEF's 2018 report was critical of the sale of public land to the highest bidder and called for public land to be "put to the service of long-term" public good":

Recommendation: End the fire sale public land, instead using surplus land to form the basis for a People's Land Bank. This should be used in partnership with communities to meet local need, primarily affordable housing. The freehold for public land should remain in the public sector, with long leases provided to Local Authorities, Housing Associations and community land trusts, increasing affordable housing and providing long term income stream for the public sector. This would enable governments to begin to break the link between economic growth and housing unaffordability. 142

The NEF also expressed support for the **establishment of a Land** Commission:

Recommendation: Following Scotland's lead, an English Land Commission should be established to identify policies for an equitable distribution of land, and land values, and a fairer land system. 143

The Lords Select Committee supported the relaxation of the requirement to achieve best market value when releasing public land but concluded that this would only work "if there is a central scheme that approves and compensates public bodies who sell land below market value." 144

The annex to the Housing White Paper contained consultation guestions on disposal at less than best value:

We will consult on using powers in the Growth and Infrastructure Act 2013 to issue a new General Disposal Consent, which would enable authorities to dispose of land held for planning purposes at less than best consideration without the need for specific consent from the Secretary of State. The consultation will seek views on a threshold below which specific consent would not need to be obtained. We will also consult on revising the existing £2m threshold for the disposal of other (non-housing) land. 145

The Housing Communities and Local Government Select Committee also concluded that public land should not always be sold to the highest bidder.

The Government owns tens of thousands of acres of land across the UK and so there is much that can be learned from Germany and the Netherlands with regard to capturing increases in value from publicly-owned land. The Government should reflect on the experience of Freiburg and Amsterdam to ensure that, where public land is put forward for residential development, the maximum value is captured for new infrastructure and public services. This may not always equate to selling public land to the highest bidder, but instead on the basis of the proposed levels of

NEF, What lies beneath: how to fix the broken land system at the heart of our housing crisis, July 2018, p5

Select Committee on Economic Affairs, 1st Report of Session 2016-17, Building More Homes, HL Paper 20, 15 July 2016, para 177

¹⁴⁵ Cm 9352, Fixing our broken housing market, February 2017, para A47

affordable housing or commitment to providing the necessary infrastructure. 146

The 2017 Government's response is reproduced below:

Government recognises that, in some instances, it may be appropriate to dispose of land at less than best consideration (undervalue) where this is justified in the wider public interest, for example, to enable the regeneration of land to deliver new housing. The Government is also consulting on giving local authorities additional freedom to make the most of existing brownfield land and dispose of surplus land that could instead accommodate new homes. 147

Consultation on "the disposal of surplus local authority land rationalising and updating the rules which govern disposal of public land at less than best value" was conducted between 29 October 2018 and 14 January 2019. 148 The Government response was published in May 2019. On disposing of public land at less than best value, the Government said: "We are considering the responses to this part of the consultation and will announce the way forward in due course." 149

The NHF's submission to the 2018 Budget called on the Government to commit to deliver at least 50% affordable housing on all publicly owned land. 150

Direct commissioning

Housing organisations welcomed the inclusion of housing development in the Coalition Government's National Infrastructure Plan 2014. 151 This plan set out an intention to trial a new delivery model with the Homes and Communities Agency (HCA, now Homes England) taking the lead role. Essentially, direct commissioning involves Homes England leading on site delivery (public land) on which the development of new homes is directly commissioned by Government. An extension of direct commissioning was announced on 4 January 2016. 152 This approach was also aimed at supporting smaller companies and new entrants to the housebuilding market.

The Lords Select Committee on Economic Affairs called for direct commissioning to form a bigger part of the housebuilding programme:

We welcome the trial of direct commissioning but it should be a much bigger part of the housebuilding programme. The implementation of our recommendations on the financing of local The 2015 Government launched a £45m Land Release Fund and an Accelerated Construction Programme. (White Paper para 1.26).

¹⁴⁶ HC 766, Tenth Report of 2017-19, 13 September 2018, para 118

¹⁴⁷ CM 9734, November 2018, para 41

¹⁴⁸ MHCLG, Planning Reform: supporting the high street and increasing the delivery of new homes, October 2018

MHCLG, Government response to consultation on Planning Reform: supporting the high street and increasing the delivery of new homes, May 2019, p22

¹⁵⁰ NHF, <u>Submission: Budget 2018</u>, 28 September 2018

¹⁵¹ Published on 2 December 2014.

¹⁵² PM: The Government will directly build affordable homes, 4 January 2016

authority building would help with this. Direct commissioning would also provide opportunities for smaller builders. 153

The Communities and Local Government Select Committee guestioned the Chairman of what was the HCA (now Homes England), Sir Edward Lister, about progress with the pilots during its inquiry into capacity in the homebuilding industry over 2016-17. Sir Edward said that progress had been slower that they would have liked. 154 Direct commissioning appears to have been overtaken by the accelerated construction programme. The Office of Budget Responsibility (OBR) confirmed a reduction in funding for this program in its November 2017 report. 155

New Towns and Garden Cities

The Conservative Manifesto 2015 contained a commitment to support locally-led garden cities and towns in places where communities want them. The package of support available was set out in the prospectus: Locally-led Garden Villages, Towns and Cities (March 2016). The aim was for development to take place on brownfield and/or public land. There was a commitment to work with bidders in exchange for guaranteed delivery and there was a possibility of additional planning freedoms to support housing growth in certain circumstances.

The Lyons Housing Review (2014) referred to "a growing consensus, clearly reflected in the evidence to this review that a new programme of Garden Cities and New Towns would make an important contribution to delivering the homes we need." 156

Dame Kate Barker also said she supported a return to thinking about new towns in her evidence to the Treasury Select Committee:

Dame Kate Barker: There are two things I would favour the most. One would be a return to thinking about new towns. I stress "towns" rather than villages. I am not opposed to garden villages, because we need a whole range of solutions. In some ways, however, I do not find them totally attractive, because we have a view in England—maybe it is not right—that what we like is quite close urban areas and then open countryside. While garden villages remove the objection that you are building next to somebody, they will inevitably impinge on open countryside. They may very well not be places large enough to sustain a secondary school, which means you have to bus children all around. They may not be places where there is huge local economic activity.

Chair: I also mentioned expansion of existing villages.

Dame Kate Barker: Yes, I would very much prefer to see existing towns and villages expanded rather than moved to garden villages, given some thought about the appropriate transport links and, as I say, education. 157

The White Paper said the Government would legislate to allow locally accountable New Town Development Corporations to be set up (para 1.36). Following a consultation exercise, new Regulations came into force on 23 July 2018.

¹⁵³ Select Committee on Economic Affairs, 1st Report of Session 2016-17, <u>Building More</u> Homes, HL Paper 20, 15 July 2016, para 172

HC 46, Tenth Report of 2016-17, 29 April 2017, para 46

OBR, Economic and Fiscal Outlook, November 2017, para 4.111

¹⁵⁶ The Lyons Housing Review, 2014, p90

¹⁵⁷ HC 861, 7 December 2016, Q5

Dame Kate emphasised that she would want to see "as much land as possible brought in at existing use value" to use the resultant planning gain to fund infrastructure. 158

New powers introduced on 23 July 2018 mean that councils can seek Government approval to launch a New Town Development Corporation which will be responsible for delivering new towns and garden communities in their area. The measure was described as "part of the government's wide-ranging programme of planning reform and targeted funding to deliver 300,000 homes a year by the mid-2020s." 159 Dominic Raab, then Housing Minster, said:

We need to build the homes our communities need and I'm committed to giving councils the tools they need to deliver.

That's why we're giving councils the option of applying to establish development corporations. These will be locally accountable and must listen to the views of the community to ensure that the right homes are built in the right places. 160

The 2017 Government consulted 161 on draft guidance on the use of New Town Compulsory Purchase Order powers to "provide additional clarity and certainty to those with an interest in proposed new settlements, including promoters, investors, infrastructure providers, landowners and local communities." 162 The outcome of the consultation was published in May 2019 – the Government said that a revised version of the guidance would be published "in due course". 163

Autumn Budget 2017 included the following commitment:

The government will bring together public and private capital to build five new garden towns, using appropriate delivery vehicles such as development corporations, including in areas of high demand such as the South East. 164

In December 2017, the then Housing Minister, Alok Sharma, said that the Government was supporting "24 locally-led garden cities, towns and villages, which have the potential to deliver around 220,000 homes." He announced a further £3 million to support the delivery of 14 garden villages as part of the existing programme. 165

The then Secretary of State, James Brokenshire, announced a new garden communities programme on 15 August 2018. 166 He provided an update on progress in response to a PQ on 6 March 2019:

Across England, we are currently supporting twenty-four locallyled garden communities, to be exemplars of high quality, good

Paragraph 72 of the revised NPPF encourages authorities to take a strategic approach to developing new settlements.

¹⁵⁸ Ibid., Q8

¹⁵⁹ MHCLG, New powers for councils to deliver new homes for local families, 4 June

¹⁶⁰ Ibid.

¹⁶¹ MHCLG, <u>Planning reform: supporting the high street and increasing the delivery of</u> new homes, October 2018 (consultation closed on 14 January 2019)

¹⁶² CM 9734, November 2018, para 37

MHCLG, Government response to consultation on Planning reform: supporting the high street and increasing the delivery of new homes, May 2019, para 85

¹⁶⁴ HC 587, 23 November 2017, para 5.17

¹⁶⁵ DCLG Press Release, 4 December 2017

MHCLG Press Release, 15 August 2018

design and best practice. This support has included the provision of £31 million of capacity funding to the garden towns and villages and nearly £300 million of infrastructure funding to Ebbsfleet Garden City, hands on expertise, support and delivery advice from experts within Homes England; and, crossgovernment brokerage to resolve barriers to delivery. Our support has helped foster ambition to accelerate the pace of delivery, with over 12,500 new homes now started. 167

3.3 Funding infrastructure

A large-scale housebuilding programme requires investment in infrastructure. The Public Accounts Committee's June 2019 report, Planning and the broken housing market, referred to the Department's "rough estimate" of needing around £12 billion from the public purse to support infrastructure for 200,000 new homes a year, with the remainder coming from developers. 168 The tools local authorities have at their disposal to get developers to contribute to the cost of infrastructure are section 106 agreements 169 and the Community Infrastructure Levy – see section 3.4 for more information on these tools.

The Autumn Statement 2016 announced a new Housing Infrastructure Fund (HIF) of £2.3 billion by 2020-21:

...funded by the NPIF [national productivity investment fund] and allocated to local government on a competitive basis, will provide infrastructure targeted at unlocking new private house building in the areas where housing need is greatest. This will deliver up to 100,000 new homes. The government will also examine options to ensure that other government transport funding better supports housing growth. 170

Bidding for the HIF opened in 2017. The Autumn Budget 2017 allocated an additional £2.7bn to bring total funding up to £5bn. 171 Budget 2018 announced a further £500 million for the HIF bringing total funding to £5.5 billion "unlocking up to 650,000 new homes". The background notes to the December 2019 Queen's Speech said that through the HIF "the Government has already allocated £3.07 billion to unlock over 280.000 homes". 173

The current Secretary of State, Robert Jenrick, has said that a new version of the HIF will be created:

In the previous Parliament we created the housing infrastructure fund, which was a huge success and has delivered billions of pounds of infrastructure. We have committed to create a new

The Housing White Paper committed to a more coordinated approach across government to provide the right infrastructure to unlock housing delivery. (para 2.18)

¹⁶⁷ Housing: Construction: Written question – 226042, 6 March 2019

Public Accounts Committee, HC 1744, Planning and the broken housing market, Session 2017-19, 26 June 2019, para 14

¹⁶⁹ Developers and local authorities agree a contract relevant to a specific development that will mitigate its impact. This can include the provision of affordable housing and payment for additional infrastructure.

Autumn Statement 2016, para 3.11

¹⁷¹ HC 587, 23 November 2017, para 5.18

¹⁷² HC 1629, October 2018, para 4.56

Background notes to the Queen's Speech, December 2019, p50

version of that, which the Chancellor and I will be announcing shortly and will be larger and longer-term than its predecessor. 174

The notes to the December 2019 Queen's Speech refer to a "a new £10bn Single Housing Infrastructure Fund" which will provide "roads, schools and GP surgeries needed to support new homes." 175

The Lyons Housing Review (2014) pointed out that much of the infrastructure for the post-1949 New Town developments was publicly funded with Government loans over 60 years. 176 Lyons went on:

A key challenge will be balancing the large up-front infrastructure costs against the longer term receipts and uplift. The lessons from the New Towns and the financial modelling conducted by some entrants to the Wolfson Prize shows that new settlements could be largely self-financing over the long term if they have an effective means of land value capture. This will need to be underpinned by reforms to powers for compulsory purchase which we propose. However, up-front financing will be required to support early, up-front costs incurred by the new development. 177

The Housing & Finance Institute launched a pilot scheme with the aim of unblocking infrastructure delays on housing developments. The scheme brought together various parties and was focused on housing developments that had been delayed due to a lack of water, sewage, electricity, gas or road connectivity. In November 2017, the Institute published a consultation paper which set out eight core areas of recommendations from its research work. The consultation ran until 31 December 2017. 178

Fixing our broken housing market said that the Government would amend national planning policy so that local authorities will be expected to identify development opportunities arising out of new infrastructure. The NPPF states:

The supply of large numbers of new homes can often be best achieved through planning for larger scale development, such as new settlements or significant extensions to existing villages and towns, provided they are well located and designed, and supported by the necessary infrastructure and facilities. Working with the support of their communities, and with other authorities if appropriate, strategic policy-making authorities should identify suitable locations for such development where this can help to meet identified needs in a sustainable way. In doing so, they should:

a) consider the opportunities presented by existing or planned investment in infrastructure, the area's economic potential and the scope for net environmental gains... 179

¹⁷⁴ HC Deb 13 January 2020, c736

Background notes to the Queen's Speech, December 2019, p48

¹⁷⁶ The Lyons Housing Review, 2014, p92

¹⁷⁷ Ibid., p93

¹⁷⁸ Housing & Finance Institute, <u>Proposed recommendations to improve the delivery of</u> housing related infrastructure, November 2017

¹⁷⁹ MHCLG, National Planning Policy Framework, February 2019, para 72

The revised NPPF requires local plans to set out policy requirements for **developer contributions** towards infrastructure and affordable housing:

Plans should set out the contributions expected from development. This should include setting out the levels and types of affordable housing provision required, along with other infrastructure (such as that needed for education, health, transport, flood and water management, green and digital infrastructure). Such policies should not undermine the deliverability of the plan. 180

There is also recognition in the revised NPPF of the need for authorities to plan for the provision of high quality digital infrastructure. 181

Section 3.2 of this paper touches on the debate around capturing increases in land value for the public benefit once planning permission is granted. Currently, the Community Infrastructure Levy (CIL) and section 106 agreements (see section 3.4 below) are the main means through which this increase in value is captured. Evidence submitted to the Housing, Communities and Local Government Committee's inquiry into land value capture by the Chartered Institute of Housing argued that there is scope for an improved system to achieve a higher contribution towards the cost of infrastructure:

Analysis by the Centre for Progressive Capitalism identified that Section 106 agreements and CIL together captured £2.8 billion of the increase in land value for public benefit, leaving £9.3 billion as windfall profit, largely accruing to landowners/traders. They estimate that, at that rate, £185 billion of increased value over the next 20 years would be lost, which otherwise would be able to contribute towards the infrastructure required for that development, and the benefit of local communities. A system is required that enables a more balanced share of the increase in land value between landowner, developer and the public. 182

The Committee made several recommendations on funding infrastructure for housing developments, including changes to section 106 and CIL (see section 3.4):

- Consideration to be given to introducing a Local Infrastructure Tariff (LIT). The 2017 Government said it would continue to explore options, including a LIT but that there was no precise model for it. 183
- Further consideration of how Strategic Infrastructure Tariffs (SITs) could be used to capture value for specific large infrastructure projects. The 2017 Government consulted on proposals to take forward SITs for Combined Authorities early in 2018 – a summary of responses and the Government response was published in October 2018. 184 In the longer term there was an intention to

¹⁸⁰ MHCLG, National Planning Policy Framework, February 2019, para 34

¹⁸¹ MHCLG, National Planning Policy Framework, February 2019, para 112

Written evidence submitted by the Chartered Institute of Housing to the HCLG Committee inquiry into land value capture, LVC 052, March 2018

¹⁸³ CM 9734, November 2018, para 17

¹⁸⁴ MHCLG, Government response to supporting housing delivery through developer contributions, October 2018

allow joint planning committees to charge the SIT and to "review options for giving other groups the power to levy a tariff." Guidance was to be amended to encourage groups of charging authorities to use existing powers to support the delivery of strategic infrastructure by pooling their local CIL receipts. 185

- Build on reforms to the Compulsory Purchase Order (CPO) process to make it faster and less expensive. The Committee said that CPO powers could be important in enabling the provision of necessary infrastructure on sites. The 2017 Government confirmed that CPO powers would be kept under review. 186
- Consideration of how Tax Increment Financing (TIF) could be used "more extensively to fund infrastructure in enterprise zones". The 2017 Government said there were no plans to change this process. 187

3.4 The planning system

The planning system in England is frequently cited as a 'blocker' to achieving the necessary rates of housing delivery. The system regulates, amongst other things, where housing development takes place, density levels, the necessary supporting infrastructure, and the obligation to provide a proportion of affordable housing as part of a development.

It is an area that has attracted a good deal of Government attention. The Coalition Government's Localism Act 2011 abolished nationally set housing targets and regional planning bodies. National planning policy is now set out in the National Planning Policy Framework (NPPF), originally published in March 2012 – the current revised version was published in February 2019. The NPPF and its accompanying Planning Practice Guidance gives some broad guidance to local authorities about calculating the supply of housing.

Following the election of the Conservative Government in May 2015, there were several planning related consultations and announcements. Changes to the planning system by the 2015 Government were made through the Housing and Planning Act 2016 and Energy Act 2016. Additional reforms were included in the *Neighbourhood Planning Act* 2017.

The 2015 Government's response to the Lords Economic Affairs Committee's report **Building More Homes** (2016), set out how the reforms made up to that point had impacted:

The Government strongly believes that our planning reforms to date have done much to streamline the planning system and remove barriers to development. 83 per cent of major applications were determined on time between April and June 2016, which is the highest percentage on record.

In addition, in the year to 30 June 2016, the reformed planning system has given permission for 277,000 new homes. Finally, our

For an overview of the revised NPPF see Library paper: What next for planning in England? The National Planning Policy Framework.

¹⁸⁵ CM 9734, November 2018, para 21

¹⁸⁶ Ibid., paras 23-28

¹⁸⁷ Ibid., para 38

reforms to Permitted Development Rights have led to a strong contribution to housing supply from conversions and changes of use in addition to new house building. 188

The response went on say that the forthcoming Housing White Paper "will set out a further package of reforms to ensure that our planning system better supports housing delivery. 189 Fixing our broken housing market was published in February 2017. A summary of its proposals on planning, together with initial reactions, can be found in Library briefing paper Planning reform in the housing white paper (7896).

It is questionable whether there is a groundswell of support for another round of major planning reform. The industry requires certainty and where this is lacking housing supply can be constrained. The Lyons housing review (2014) said:

The evidence submitted to the review overwhelmingly cautioned against further fundamental and wholesale reform of the system which would lead to widespread uncertainty and undermine a rapid increase in housing supply. 190

Witnesses to the Lords Economic Affairs Committee expressed a variety of opinions on the need for planning reforms. Some thought that reform was "critical" while others thought that planning "was not a problem". 191 The current Government intends to bring forward a Planning White Paper which:

...will make the planning process clearer, more accessible and more certain for all users, including homeowners and small businesses. It will also address resourcing and performance in Planning Departments. 192

Planning conditions

Planning is clearly an essential part of the delivery process, but many argue that reforms to planning alone will not provide the answer to the housing supply crisis. For example, the Home Builders Federation (HBF) pointed to an increase in the number of planning permissions granted over 2016/17 but still described the planning system as a 'constraint:'

Permissions for 76,242 homes were granted in England between July and September, with the total number for the 12 months to September reaching 289,011, the highest since the survey began in 2006.

[...]

This is an encouraging headline figure but few of those recently permitted will yet be buildable. Permissions are recorded once one of the 'conditions' attached to them by the Local Authority is satisfied- or 'discharged'. Many will have dozens of 'precommencement' conditions attached and so builders will not

The number of planning permissions granted has increased but this does not mean that work on the sites will start quickly.

¹⁸⁸ Government response to the House of Lords Economic Affairs Committee Report: "Building more homes" CM 9384, December 2016

¹⁸⁹ Ibid.

¹⁹⁰ Lyons housing review, 2014 p43

¹⁹¹ Select Committee on Economic Affairs, 1st Report of Session 2016-17, <u>Building More</u> Homes, HL Paper 20, 15 July 2016, para 148

¹⁹² Background notes to the Queen's Speech, December 2019, p48

legally be entitled to commence construction until they are all discharged- a process which could take some months and is dependent on the ability and capacity of the authority to provide this service. 193

The HBF welcomed measures in the Neighbourhood Planning Act 2017 to introduce a new process for agreeing pre-commencement conditions, but said it would like to see a limit on the number of conditions authorities can impose, and authorities prevented from imposing **'spurious' conditions** that, the HBF argued, could be dealt with later in the construction process to enable builders to get on site more guickly:

Many conditions – such as the Local Authority needing to approve a final children's play area design – should not be holding up building work and could be agreed once work is underway through the imposition of a 'pre-occupation' condition. Information collected by HBF shows how authorities are holding up construction with demands for scale drawings of the placement of picnic tables and refuse bins in children's play areas and detailed statements on the 'engagement and recruitment of local artists' to provide public art on the new estate. 194

The Secretary of State has powers to prohibit conditions that do not meet national policy tests. A deemed discharge provision has operated since 2015.

A consultation process ran between 30 January and 27 February 2018 during which comments were invited on draft regulations to create an exemption to the requirement in the *Neighbourhood Planning Act 2017* that local planning authorities obtain the written agreement of an applicant before imposing a pre-commencement condition on a grant of planning permission. 195 The Government response was published in May 2018. The Town and Country Planning (Pre-commencement Conditions) Regulations 2018 came into force on 1 October 2018.

Section 106 agreements and the Community Infrastructure Levy

There is a divergence of opinion on the merits of section 106 agreements¹⁹⁶ and Community Infrastructure Levy (CIL)¹⁹⁷ requirements.

Data from the National Housing Federation's survey of housing associations indicates the importance of section 106's contribution to affordable housing development in 2018/19:

- 51% (21,442) of affordable starts were delivered through Section 106 agreements
- 54% (20,757) of affordable completions were delivered through Section 106 agreements 198

For more information on planning obligations see Library Paper 7200: **Planning** Obligations (Section 106 agreements) in England.

¹⁹³ HBF, New home planning 'permissions' up – but system remains a constraint, 3 January 2017

¹⁹⁴ Ibid.

¹⁹⁵ MHCLG, <u>Improving the use of planning conditions: consultation on draft</u> regulations, January 2018

Developers and local authorities agree a contract relevant to a specific development that will mitigate its impact. This can include the provision of affordable housing and payment for additional infrastructure.

¹⁹⁷ A local authority may set a levy on all new building in their area. The money raised is used to fund general infrastructure.

¹⁹⁸ NHF, How many homes did housing associations deliver in 2018/19? June 2019

It is worth noting that the extent to which section 106 can be used to deliver affordable housing is limited where private housing development is already constrained.

Witnesses to the Lords Economic Affairs Committee commended the flexibility of CIL. However, others, including small builders, believe that section 106 and CIL are ineffective and act as an obstacle to development. The National Audit Office (NAO) reported that at January 2019 only 47% of local authorities had implemented the CIL. 199 One company, Pocket Living, told the Lords Committee that it took 16 weeks to get planning consent and a further 22-44 weeks to negotiate the section 106 agreement. 200 Small builders face the same level of complexity as larger developers – the Committee was told that an increasing number buy-in expertise to navigate the system.²⁰¹

David Orr, then CEO of the National Housing Federation, referred to the complexity of section 106 agreements which make it difficult to calculate the value of the contributions made. Professor Paul Cheshire of the London School of Economics told the Committee that section 106 and CIL should be replaced by a single, national development charge of 20% of the sale value of land. 202

The Lords Committee recommended that, as part of its ongoing reviews of planning obligations and CIL, the Government should aim for simplicity, transparency and a system that is responsive to **smaller builders.** The value of developer contributions should act as a sufficient incentive to local authorities to grant planning permission.²⁰³

In November 2015, the Government <u>asked</u> Liz Peace, former chief executive at British Property Federation, to chair an independent group to conduct a review of the CIL. The aim was to assess the extent to which CIL does, or can, provide an effective mechanism for funding infrastructure, and to recommend changes. ²⁰⁴ The group's report was submitted to Ministers in October 2016 and published in February 2017.²⁰⁵ The group recommended a twin track approach - combining a low level local infrastructure tariff (LIT) and section 106 - describing this as "the best of both worlds". 206

The Incidence, Value and Delivery of Planning Obligations and Community Infrastructure Levy in England in 2016-17 was published by MHCLG on 5 March 2018. At the same time, the Ministry launched

¹⁹⁹ NAO, Planning for more homes, HC 1923, February 2019, para 2.18

²⁰⁰ Select Committee on Economic Affairs, 1st Report of Session 2016-17, <u>Building More</u> Homes, HL Paper 20, 15 July 2016, para 115

²⁰¹ Ibid., para 116

²⁰² Ibid., paras 140-46

²⁰³ Select Committee on Economic Affairs, 1st Report of Session 2016-17, <u>Building More</u> Homes, HL Paper 20, 15 July 2016, para 147

²⁰⁴ HM Government, Review of the Community Infrastructure Levy: Terms of Reference, November 2015

²⁰⁵ MHCLG, <u>Community Infrastructure Levy review: report to government</u>, 7 February

²⁰⁶ A new approach to developer contributions: a report by the CIL review team, October 2016: paragraph 3.5.5

a consultation on proposals to reform developer contributions to support housing delivery and infrastructure – a summary of responses and the Government response was published in October 2018.²⁰⁷ The consultation paper set out the perceived shortcomings of the existing system, including delay in negotiating and renegotiating section 106 planning obligations and lack of transparency. It set out the 2017 Government's objectives for reform, centred on reducing complexity and increasing certainty; supporting swifter development; increasing market responsiveness; improving transparency; and allowing local authorities to introduce a Strategic Infrastructure Tariff to help fund or mitigate strategic infrastructure.

A further technical consultation on draft regulations to reform developer contributions ran from December 2018 to January 2019. The summary of responses to this consultation and the Government's view of the way forward was published in June 2019.

The following changes have been implemented:

- Restrictions on pooling section 106 planning obligations and CIL were lifted in September 2019. The regulations allow local authorities to use both the Levy and section 106 planning obligations to fund the same item of infrastructure. 208
- The regulations made amendments in relation to the calculation of CIL where planning permission has been 'amended', including providing for credits to be moved between phases of planning permissions. 209
- The regulations introduced Infrastructure Funding Statements, requiring local authorities to report on developer contributions received and allocated, and increase transparency over the indexation of CIL rates.²¹⁰

Viability tests

There has been an increased focus on the role viability tests can play where developers seek to reduce/remove the affordable housing contribution from a proposed development. To assist a sluggish housing market in the wake of the financial crisis, the Coalition Government acted to allow certain section 106 agreements to be renegotiated where they rendered a scheme unviable – this was a temporary measure.

The UK Housing Review 2018 considered some examples of developers using viability assessments to reduce their affordable housing contributions and concluded that, although the examples looked at were "illustrative rather than representative" ...this is "clearly an area of potentially great significance". 211

For more information on viability tests see Library Paper 7200: <u>Planning</u> **Obligations (Section** 106 agreements) in England.

²⁰⁷ MHCLG, Government response to supporting housing delivery through developer contributions, October 2018

Community Infrastructure Levy (Amendment) (England) (No. 2) Regulations 2019

²⁰⁹ Ibid.

²¹⁰ Ibid.

²¹¹ Stephens; Perry; Wilcox; Williams and Young, 2018 UK Housing Review, Heriot-Watt University and the Chartered Institute of Housing, March 2018, p26

The New Economics Foundation also recommended the closure of "viability loopholes" as a way of reducing the cost of land:

Reforming the planning system by closing viability loopholes, which enables developers to evade building affordable housing, and strengthening the obligations on developers are ways that land price increases can be collectivised. Developers would have to factor these more fixed contributions to affordable housing and other community benefits into their bids on land, making it cheaper overall. 212

The Planning Practice Guidance (PPG) on the use of viability tests was updated alongside the publication of the first revision of the NPPF on 24 July 2018. The guidance made it clear that plans should set out "the levels and types of affordable housing provision required, along with other infrastructure". The PPG was updated in September 2019 and currently states:

Plans should set out the contributions expected from development. This should include setting out the levels and types of affordable housing provision required, along with other infrastructure (such as that needed for education, health, transport, flood and water management, green and digital infrastructure).

These policy requirements should be informed by evidence of infrastructure and affordable housing need, and a proportionate assessment of viability that takes into account all relevant policies, and local and national standards, including the cost implications of the Community Infrastructure Levy (CIL) and section 106. Policy requirements should be clear so that they can be accurately accounted for in the price paid for land. To provide this certainty, affordable housing requirements should be expressed as a single figure rather than a range. Different requirements may be set for different types or location of site or types of development. 213

The National Housing Federation said that if the changes on viability are well implemented they "should increase the numbers of affordable homes". 214 There is still some concern about the 'front-loading' of the process:

I'm still concerned though that 'front loading' the process means considerable efforts are required upfront to assessment viability. That's a big ask for hard-pressed local authorities who have only just managed to achieve 50% coverage of up-to-date local plans. And the options for application-specific assessment remains. 215

The Housing, Communities and Local Government Select Committee's inquiry into land value capture welcomed moves to increase transparency in the viability process but emphasised "the need to ensure the changes lead to real improvements". The Committee asked for a report on the impact of these reforms from Government in

²¹⁵ Ibid.

²¹² NEF, What lies beneath: how to fix the broken land system at the heart of our housing crisis, July 2018, p4

²¹³ MHCLG, <u>Planning Practice Guidance – Viability</u>, 1 September 2019

²¹⁴ NHF, <u>Initial thoughts on the new National Planning Policy Framework</u>, 26 July 2018

12 months' time. The 2017 Government agreed to report back at the end of 2019.²¹⁶

Resourcing authorities' planning capacity

One area where there appears to be a good deal of agreement in the industry is on the need for proper resourcing of local authority planning departments. The Lords Economic Affairs Committee noted that cuts in local government expenditure "have fallen particularly heavily on planning departments." 217 Local authority witnesses told the Committee that they were "under resourced and "desperately short of ...staff." There is a view that the balance of power has shifted towards developers when negotiating planning matters.²¹⁸

A potential solution would be to introduce a more flexible planning fee system to allow authorities to invest in their planning **capacity**. The Lords Economic Affairs Committee recommended that the Government:

- a) allows local authorities to set and vary planning fees in accordance with the needs of their local area. To prevent abuse there should be an upper limit or cap on the level of fees. To allow sufficient discretion to local authorities, this cap should be significantly higher than the current fees that can be charged; and
- b) provides that the money raised from these fees is ring-fenced for expenditure on planning and development.

Fixing our broken housing market set out the 2015 Government's intention to increase nationally set planning fees:

Local authorities will be able to increase fees by 20% from July 2017 if they commit to invest the additional fee income in their planning department. We are also minded to allow an increase of a further 20% for those authorities who are delivering the homes their communities need and we will consult further on the detail. Alongside we will keep the resourcing of local authority planning departments, and where fees can be charged, under review.²¹⁹

The 20% fee increase was introduced on 17 January 2018.

Consultation on additional increases in planning application fees in those areas where local planning authorities are delivering the homes their communities need was launched in September 2017.²²⁰ A summary of responses to this process, together with the Government's view on the way forward was published on 5 March 2018.²²¹ The

Planning departments are under resourced and under-staffed. The balance of power in negotiations has shifted towards developers.

Planning authorities have been able to charge higher fees since 17 January 2018. Based on activity at that time, the uplift was estimated to generate over £75 million of additional fee income annually.

²¹⁶ CM 9734, November 2018, para 12

²¹⁷ Select Committee on Economic Affairs, 1st Report of Session 2016-17, <u>Building More</u> Homes, HL Paper 20, 15 July 2016, para 119

²¹⁸ Ibid., para 120

²¹⁹ Cm 9352, Fixing our broken housing market, February 2017, para 2.15

²²⁰ MHCLG, <u>Planning for the right homes in the right places: consultation proposals</u>, 14 September 2017

²²¹ MHCLG, Government response to the Planning for the right homes in the right places consultation, 5 March 2018

Government said it would assess the impact of the fee increase introduced in January when considering any further increases.²²²

The Housing White Paper also set out an intention to consult on the introduction of a fee for making a planning appeal on the basis that "unnecessary appeals can be a source of delay and waste taxpayer's money." 223

When guestioned on an uplift in planning fees, the current Government has referred to the forthcoming Planning White Paper:

We announced a Planning White Paper which will look into the resourcing and capacity of local planning authorities and how planning application fees can support this. We will be making an announcement in due course.224

Delivering a variety of sites for development

The Home Builders Federation (HBF) has proposed that **authorities** should not rely on one large site to meet local housing needs given the significant infrastructure requirements that this can entail, and should instead be approving a range of site sizes. 225 This position was supported in a report from Nathaniel Litchfield & Partners (NPL), Start to Finish – How guickly do large-scale housing sites deliver? (November 2016):

Large-scale sites can be an attractive proposition for plan-makers. With just one allocation of several thousand homes, a district can at least on paper – meet a significant proportion of its housing requirement over a sustained period. Their scale means delivery of the infrastructure and local employment opportunities needed to sustain mixed communities.

But large-scale sites are not a silver bullet. Their scale, complexity and (in some cases) up-front infrastructure costs means they are not always easy to kick start. And once up and running, there is a need to be realistic about how quickly they can deliver new homes. Past decades have seen too many large-scale developments failing to deliver as guickly as expected, and gaps in housing land supply have opened up as a result.²²⁶

NLP suggested that if authorities' Local Plans and five-year land assessments are placing reliance on large-scale developments, including Garden Towns and Villages, to meet housing need, then "the assumptions they use about when and how quickly such sites will deliver new homes will need to be properly justified." 227

Revised Planning Practice Guidance has a section on Fees for planning applications.

²²² Ibid., p31

²²³ Cm 9352, Fixing our broken housing market, February 2017, para 2.17

Planning Permission: Fees and Charges: Written question – 1164, 24 February 2020

²²⁵ HBF, New home planning 'permissions' up – but system remains a constraint, 3 January 2017

²²⁶ NLP, <u>Start to Finish – How quickly do large-scale housing sites deliver?</u>, November 2016 p1

²²⁷ Ibid.

On 5 March 2018, the 2017 Government announced proposed revisions to the NPPF to encourage the use of smaller sites. The revised NPPF says that authorities should:

- identify, through the development plan and brownfield registers, land to accommodate at least 10% of their housing requirement on sites no larger than one hectare; unless it can be shown, through the preparation of relevant plan policies, that there are strong reasons why this 10% target cannot be achieved;
- use tools such as area-wide design assessments and Local Development Orders to help bring small and medium sized sites forward:
- support the development of windfall sites through their policies and decisions – giving great weight to the benefits of using suitable sites within existing settlements for homes; and
- work with developers to encourage the sub-division of large sites where this could help to speed up the delivery of homes.²²⁸

The NHF raised some potential issues with the impact of the NPPF on securing affordable housing in rural areas:

Proposals for 'entry-level exception sites' are retained in the final NPPF – and threaten the established rural exception site policy. The latter have stricter affordability and local connection criteria. and are already at odds with some landowners' land price expectations. Entry-level exception sites are likely to fetch higher prices, making the already-demanding process of securing rural exception sites even harder.

Also on small sites, the Government has maintained the exemption on affordable housing contributions from 'non-major' (i.e. fewer than 10 homes) developments, with some limited exceptions. This prolongs the challenge of providing affordable rural homes where market developments tend to be smaller. 229

The duty to cooperate and housing market areas The Lyons Housing Review (2014) called for more cooperation across local authority boundaries when identifying land suitable for development:

The responsibility of councils to identify sufficient land for new homes in local plans should be strengthened, as should their ability to deliver these plans. Where there is a failure to cooperate across boundaries to meet needs in a housing market area, councils will be required to produce a joint strategic plan, with the Secretary of State having the ability to intervene and instruct the Planning Inspectorate to ensure that it happens. This will address the weaknesses in the current Duty to Cooperate and ensure that places that need it can exercise a "Right to Grow". 230

The duty to cooperate has been criticised for not being a duty of any substance.²³¹ It is a duty which does not require agreement, it simply requires that evidence is shown that attempts to cooperate have been

Smaller sites are often built out relatively quickly and can make an important contribution to meeting the housing requirement of the

Provisions in the Neighbourhood Planning Act 2017 allow the Secretary of State to direct a group of authorities to work together to produce a joint plan.

²²⁸ MHCLG, National Planning Policy Framework, February 2019, para 68

²²⁹ NHF, <u>Initial thoughts on the new National Planning Policy Framework</u>, 26 July 2018

²³⁰ The Lyons Housing Review, 2014, p8

[&]quot;The duty to cooperate: What next?" The Planner 14 March 2016

made. As noted in an article in the Planner, there is little incentive for a neighbouring authority to cooperate and its enforcement relies on planning inspectors taking a "robust approach". 232

In its final report to Government, the Local Plans Expert Review Group (LPEG)²³³ said that it received "strong representations" that the duty to cooperate was "not effective in ensuring agreement between neighbouring authorities about the distribution of housing needs and that this was one of the most significant constraints to effective plan making." ²³⁴ The LPEG recommended changes to planning policies to strengthen the duty, as well as an expectation that where there has been no agreement across boundaries on distributing housing needs, the Government should take and use powers to direct the preparation of a high level Joint Local Plan for the housing market area.²³⁵

Shelter and KPMG also referred to the limitations of local boundaries in Building the homes we need: a programme for the 2015 government:

If local authorities could capture more of the returns of their spending across a functional economic or "travel to work" area, it may incentivise those areas usually resistant to a certain type of development to coordinate.236

The NPPF was amended to include an expectation that statements of common ground will be prepared in line with planning guidance:

In order to demonstrate effective and on-going joint working, strategic policymaking authorities should prepare and maintain one or more statements of common ground, documenting the cross-boundary matters being addressed and progress in cooperating to address these. These should be produced using the approach set out in national planning guidance, and be made publicly available throughout the plan-making process to provide transparency. 237

Incentives to develop: speeding up and monitoring build-out rates

Witnesses to the Lords Economic Affairs Committee inquiry considered that the system does not provide authorities with sufficient **incentives to allow developments** and that this lack of incentives also affects local residents and developers. Three linked problems were identified:

Local opposition creates pressure on local councils to resist development.

²³² "The duty to cooperate: What next?" The Planner 14 March 2016

²³³ The Local Plans Expert Group (LPEG) was established by the then Communities Secretary, Greg Clark and the Minister of Housing and Planning, Brandon Lewis MP, in September 2015, with a remit to consider how local plan making can be made more efficient and effective.

²³⁴ Local Plans Expert Review Group, <u>Local Plans Report to Government</u>, March 2016, p3

²³⁵ Ibid.

²³⁶ Shelter and KPMG (2015), <u>Building the homes we need: a programme for the 2015</u> government, p48

²³⁷ MHCLG, National Planning Policy Framework, February 2019, para 27

- The lack of any immediate financial benefit to the local authority from the planning process. In contrast, a 'windfall' created by the granting of planning permission is retained by the landowner. The Community Infrastructure Levy (CIL) can act to address this disparity but it is not transparent, and it is not always clear to residents what a development has funded. One suggestion is to reward developing authorities with the retention of business rates.
- A lack of incentives for builders to develop permissioned land.²³⁸

In terms of solutions, there is some support for a 'use it or lose it' approach. For example, the Labour Party Manifesto 2015 included a commitment to:

...introduce greater transparency in the land market and give local authorities new 'use it or lose it' powers to encourage developers to build.239

The Lyons Housing Review (2014) proposed disincentives to holding a planning permission and not building it out, in addition to measures to incentivise swift delivery of land allocated in a plan, for example:

- Shortening the lifetime of planning permission to 2 years with higher fees for renewal.
- Requiring greater substantive progress to demonstrate that works have started on site.
- Giving local authorities the option to charge Council Tax on the land-owner in respect of the number of proposed dwellings where development has not started on sites with planning permission within an expected timeframe.
- Compulsory Purchase Order powers strengthened and streamlined to make it easier for public bodies to acquire land where it is not brought forward and where it is a priority for development.²⁴⁰

These options were also considered by the Lords Economic Affairs Committee. Developers expressed opposition, arguing that a range of factors outside their control can influence build-out rates.²⁴¹ **The** Committee supported giving local authorities the power to levy Council Tax on developments that remain incomplete within a given time period.²⁴² The 2015 Government's response did not address this specific recommendation but said that the Housing White Paper would set out a further package of reforms to "ensure that our planning system better supports housing delivery". 243 The Government also said: "We are also clear that it is the responsibility of the house

²³⁸ Select Committee on Economic Affairs, 1st Report of Session 2016-17, <u>Building More</u> Homes, HL Paper 20, 15 July 2016, paras 110-14

Labour Party Manifesto 2015, p46

The Lyons Housing Review, 2014, p67

²⁴¹ Select Committee on Economic Affairs, 1st Report of Session 2016-17, <u>Building More</u> Homes, HL Paper 20, 15 July 2016, paras 131-33

²⁴² Ibid., para 139

²⁴³ Government response to the House of Lords Economic Affairs Committee Report: "Building more homes" CM 9384, December 2016

building industry to be more transparent and forthcoming in agreeing a trajectory for build-out rates on sites with local authorities." 244 **The** revised NPPF set out an expectation of how authorities should monitor the supply and delivery of new housing within their

To maintain the supply of housing, local planning authorities should monitor progress in building out sites which have permission. Where the Housing Delivery Test indicates that delivery has fallen below 95% of the local planning authority's housing requirement over the previous three years, the authority should prepare an action plan in line with national planning guidance, to assess the causes of under-delivery and identify actions to increase delivery in future years.

To help ensure that proposals for housing development are implemented in a timely manner, local planning authorities should consider imposing a planning condition providing that development must begin within a timescale shorter than the relevant default period, where this would expedite the development without threatening its deliverability or viability. For major development involving the provision of housing, local planning authorities should also assess why any earlier grant of planning permission for a similar development on the same site did not start.245

More information on the Housing Delivery Test can be found in section 4.2 of this paper.

Lyons specifically commented on the **need to persuade communities** of the benefits of housing development:

The public is frequently concerned that houses are often built in the wrong place, for the wrong people and without adequate attention to the pressures created for existing infrastructure. As new housing changes and shapes the places in which people live, communities should make the decisions about how they grow. It is the job of elected local authorities to do this with their communities and to ensure the homes they need are provided. We therefore recommend that local authorities play a much more energetic role in leading housing development for their communities. 246

Also relevant here are references in the previous section to the desirability of incentives to encourage authorities to work across boundaries with a better focus on functional economic areas:

In housing, the responsibility for need assessments and land use planning rests at the individual local authority level, when the reality is that people live and work across administrative boundaries.²⁴⁷

Shelter published updated research on <u>Planning permissions and</u> completions in August 2019.²⁴⁸ In February 2020, the Local Government The LGA argues that the planning system is not a barrier and that developers with permissioned land are failing to build it out.

²⁴⁴ Ibid.

²⁴⁵ MHCLG, National Planning Policy Framework, February 2019, paras 75-76

²⁴⁶ The Lyons Housing Review, 2014, p8

²⁴⁷ Shelter and KPMG (2015), <u>Building the homes we need: a programme for the 2015</u> government, p48

²⁴⁸ Shelter, Research note, <u>Planning permissions and completions</u>, August 2019

Association (LGA) published an analysis of planning permissions to show that "more than a million homes granted planning permission in the past decade have not yet been built". 249 Based on this, the LGA argues that "the backlog of unbuilt homes shows the planning system is not a barrier to house building"²⁵⁰ Instead, the LGA is calling on the Government to use the forthcoming Planning White Paper to give councils more powers to deal with unbuilt land with planning permission.²⁵¹

<u>Fixing our broken housing market</u> (February 2017) said **that the 2015** Government wanted development to happen as soon as possible where planning permission is granted.²⁵² The White Paper contained proposals aimed at achieving this, several of which picked up on some of the themes set out above. The <u>outcome of consultation</u> on these proposals was announced on 5 March 2018; relevant changes were included in the revised NPPF published on 24 July 2018 (further minor revisions were made to the NPPF which is now dated February 2019):

- The Government considered the implications of amending the NPPF to encourage authorities to shorten the timescale in which developers should implement planning permission from the default three years to two years, with an exception where this could hinder viability. 253 Following mixed responses, the NPPF was amended to "encourage local authorities to consider shorter timescales for implementing planning permissions where appropriate." 254
- A proposal to simplify and speed up the completion notice process under which planning permission can be withdrawn where no substantive progress is made on a site²⁵⁵ was to be taken forward through changes to primary legislation when an opportunity arose. Guidance, in the meantime, supports local authorities in their use of completion notices under current procedures.256
- Authorities will have strengthened compulsory purchase powers which the Government wants to see authorities use to promote development on stalled sites.²⁵⁷ The NPPF encourages authorities to identify opportunities for land assembly, "supported where necessary by compulsory purchase powers." 258

²⁴⁹ LGA, <u>Unimplemented planning permissions: Permissions under construction (units)</u> England, January 2018

²⁵⁰ LGA Press Release, 20 February 2020

²⁵¹ Ibid.

²⁵² Cm 9352, Fixing our broken housing market, February 2017, para 2.41

²⁵³ Ibid., para 2.41

²⁵⁴ MHCLG, Government response to the housing White Paper consultation: Fixing our broken housing market, 5 March 2018, p48

²⁵⁵ Cm 9352, Fixing our broken housing market, February 2017, para 2.42

²⁵⁶ MHCLG, Government response to the housing White Paper consultation: Fixing our broken housing market, 5 March 2018, pp48-50

²⁵⁷ Cm 9352, Fixing our broken housing market, February 2017, para 2.44

²⁵⁸ MHCLG, National Planning Policy Framework, February 2019, para 119

- Planning application forms have been amended to include information on estimated start dates and build out rates for schemes including housing development.²⁵⁹
- A duty on developers was proposed to provide planning authorities with basic information on progress in delivering the permitted number of homes after planning permission is granted.260
- There was a proposal to add new requirements to the Authority Monitoring Report produced by local authorities to provide more standardised information on the delivery of the housing plan.²⁶¹
- Consultation has taken place on an amendment to the NPPF to encourage authorities to consider how realistic it is that a site will be developed when granting planning permission for housing. This would be relevant in regard to sites where there is evidence of previous non-implementation of planning permissions for housing.²⁶²
- Consultation took place on whether an applicant's track record in delivering previous housing permissions should be taken into account in regard to large-scale sites. 263 The NPPF was amended to make clear that, for major sites, the planning history of the site and the non-implementation of earlier similar schemes "may be a relevant consideration in the determination of an application." ²⁶⁴

The Letwin review of the gap between housing completions and planning permissions granted

On 14 January 2018, MHCLG launched an independent review chaired by Sir Oliver Letwin which looked to "explain the gap between the number of planning permissions being granted against those built in areas of high demand." 265 Some of the responses received to questions posed in the Housing White Paper (2017) informed the work of this review.²⁶⁶

Sir Oliver published an <u>Independent review of build out: preliminary</u> update on 13 March 2018, in which he said that the first stage of the work would focus on an analysis of the reasons why build out rates "are as they are". A draft analysis was published in June 2018: Independent review of build out: draft analysis – at this point Sir Oliver highlighted absorption rates on large sites as a key determinant of build-out rates. The final report was published alongside Budget 2018: Independent review of build out: final report. In summary, Sir Oliver recommended that the Government should:

²⁵⁹ Cm 9352, Fixing our broken housing market, February 2017, para A97

²⁶⁰ Ibid., para A97

²⁶¹ Ibid., para A97

²⁶² Ibid., para A99

²⁶³ Ibid., para A102

²⁶⁴ MHCLG, Government response to the housing White Paper consultation: Fixing our broken housing market, 5 March 2018, p45

²⁶⁵ MHCLG, <u>Independent review to tackle barriers to building</u>, 14 January 2018

²⁶⁶ MHCLG, Government response to the housing White Paper consultation: Fixing our broken housing market, 5 March 2018, p44

- adopt new planning rules to apply to all future large sites (initially over 1,500 units) in areas of high housing demand which would require developers to provide a diversity of offerings;
- establish a National Expert Committee to advise authorities on the interpretation of diversity requirements on large sites and to arbitrate on disagreements between authorities and developers;
- provide incentives to diversify existing sites of over 1.500 units in areas of high housing demand and consider allocating a small amount of funding to a large sites viability fund to prevent the interruption of development where a site could become nonviable due to new diversity provisions;
- give local authorities a power in areas of high housing demand to designate areas in their local plans as land that can only be developed as a single large site and to create master plans and design codes for these sites to ensure a high degree of diversity;
- give authorities statutory powers to purchase land designated for such large sites compulsorily at prices which reflect the value of those sites once they have planning permission and a master plan reflecting the new diversity requirements; and
- give local authorities powers to control the development of designated large sites.²⁶⁷

The 2017 Government's response to the findings was issued on 14 March 2019. James Brokenshire, then Secretary of State, promised guidance for councils on building a diverse range of homes on large sites and a new Accelerated Planning Green Paper. 268 This has been overtaken by the new Government's commitment to introduce a Planning White Paper.

Lichfields, the planning consultancy, published Start to Finish in February 2020 which considers the factors influencing build-out rates on large sites. 269

Better use of green belt land

Government statistics on green belt land in England for 31 March 2018 estimated that it covered 1.63 million hectares, i.e. around 12.5% of the land area of England.

The Government's policy on protection for the green belt is set out in chapter 13 of the NPPF. The fundamental aim of green belt policy is to prevent urban sprawl by keeping land permanently open. The NPPF states that that the construction of new buildings should be regarded as "inappropriate" for the green belt, although there are some exceptions, which are listed. 270

Greenbelt policy is generally regarded as having been effective in preventing urban sprawl and maintaining a clear physical distinction

²⁶⁷ CM 9720, 29 October 2018

MHCLG Press Release, 14 March 2019

²⁶⁹ Litchfields, Start to Finish (Second edition), February 2020

²⁷⁰ Para 145 of the NPPF. Background information on green belt policy can be found in Library Briefing Paper 0934: Green Belt

between town and country. The 2010 Natural England and CPRE report, Green Belts: A greener future, concluded green belt policy was "highly effective" in its principal purpose, but called for "more ambition" to further enhance the green belt protection for future generations.²⁷¹

It is inevitable that discussions about securing a sufficient supply of land suitable for housing development often turn to the question of whether some areas of green belt land should be utilised for this purpose. The guestion was put to Dame Kate Barker during the Treasury Select Committee's 2016 evidence session on housing policy:

Dame Kate Barker: I have not said anything about the green belt. I would not put too much weight on the green belt, on both sides. The people who do want to build on green belt talk about it as though the whole thing was some wonderful environmental preserve, and the people who do want to build over it talk as though it was all complete scrub and purposeless. Neither of those things are true. Green belt is a planning designation, and there are lots of places in which the green belt is quite important. It should be used up rather thoughtfully, but I find it hard, particularly—

Chair: I am sorry. Can I just interpret that? You used the phrase "rather thoughtfully". You mean that it should be built on, but thoughtfully.

Dame Kate Barker: You should ask yourself about each piece of green belt, whether the planning purpose that caused it to be put in is as true today as it was originally. The sentence I disliked most in the original green belt policy, which was called PPG2, explained that the key characteristic of the green belt was its "permanence". That is quite an odd thing to say about a piece of land that is a planning designation.

If we are going to use the green belt, however, particularly around London, I would prefer for us to take very strategic views. You have to build quite a significant place, a place big enough to have a proper transport link. I find the lack of solution for London overspill around London very difficult. Commuting into London gets harder and harder all the time; I say this with feeling.

If we are going to build around London, my preference would be to do something that was less piecemeal and more strategic, linked to either the transport links we are already thinking about putting in—Crossrail is an obvious one—or where we are thinking of having some new transport links altogether. I am sort of reluctant to see further building around that is not really going to help resolve some of the problems. Transport linkages are a real issue.272

Witnesses to the Lords Economic Affairs Committee's inquiry expressed divergent views. Martin Wolf, chief economics correspondent at the Financial Times said that building on the green belt was "probably not the whole solution" but noted that a lot of protected fields are "not particularly beautiful" and that building on them could form part of the

²⁷² HC 861, 7 December 2016, Q7

²⁷¹ Natural England and CPRE, <u>Green Belts: A greener future</u>, 2010, p90

solution.²⁷³ Trudi Elliot of the Royal Town Planning Institute said that green belt land served "a very important purpose" and building on it "is a complex issue that is not really helped by some of the simplistic debate we have about it." 274

Shelter and KPMG (2015) pointed out that the value of land mainly depends on what it can be used for. In this context, the planning system drives the motivations of key participants in the development process:

...restrictions on land use reduce the supply of land at the right price in the right places. for example, green belt designation in the south east restricts development around London and forces expansion beyond the green belt with people commuting across it in huge numbers.²⁷⁵

Paul Cheshire, Professor Emeritus of Economic Geography, LSE, argues that building on the least attractive and lowest amenity parts of green belts could solve housing supply and affordability **problems**. ²⁷⁶ His evidence to the Lords Economic Affairs inquiry stated that it is "imperative" for land supply decisions and demand to "systematically respond to price information since this is the signal allowing our economy to provide enough of any good or service: with the single exception of land for development." ²⁷⁷ He set out a method for achieving this outcome:

...the price differential between land in any use and its alternative proposed use, if it exceeds some threshold, should constitute a 'material consideration'. There would then be a presumption that the alternative development would be permitted unless (and this is an important 'unless') it can be demonstrated that the environmental or amenity benefits generated by keeping the land in its existing use were of sufficient value to society to refuse the proposed development. It would be necessary to decide on an appropriate 'threshold' level for price differentials not to trigger a potential presumption of development. If the threshold was set at, say, £1 million, this would represent a significant hurdle to changes of use since the costs associated with such changes would not normally be as much. One can envisage, for example, agricultural land on the urban fringe or land zoned for industrial use in places where there is an undersupply of housing, so housing land prices exceed agricultural or industrial land prices by £1m or more. In neither case is it likely that basic infrastructure investment to make the land suitable for development in the new use would exceed £1m per Ha. So, if one was envisaging developing agricultural land on the urban fringe, a threshold of £1m could be viewed as the equivalent of a tax on Greenfield development, reducing the total urban land take. 278

There are calls on all sides for green belt principles to be re-evaluated in a 21st century context. The Royal Town Planning Institute, in a

²⁷³ Select Committee on Economic Affairs, 1st Report of Session 2016-17, <u>Building More</u> Homes, HL Paper 20, 15 July 2016, para 149

²⁷⁴ Ibid., para 150

²⁷⁵ Shelter and KPMG (2015), <u>Building the homes we need: a programme for the 2015</u> government, p35

276 "Greenbelt myth is the driving force behind housing crisis" The Conversation, 13

September 2013

²⁷⁷ Select Committee on Economic Affairs, 1st Report of Session 2016-17, <u>Building More</u> Homes, HL Paper 20, 15 July 2016, [written evidence EHM0156]

²⁷⁸ Ibid., [written evidence <u>EHM0156</u>]

November 2016 policy statement called for the purpose of green belts to be revisited:

But it is important to revisit the purposes that green belts need to fulfil over the coming generation. The value of green belts is not simply about what is ugly and what is attractive, as some argue. We need to talk about who green belts are for, and about their social impact, along with their continued role in shaping and managing urban growth.

Green belt boundaries may well need to change, but only through careful reviews over wider areas than single local authorities, and where safeguards are put in place to ensure that development is sustainable, affordable and delivered in a timely manner, and without prejudice to the renewal of brownfield land. 279

Following consultation on proposed amendments to the green belt provisions in the NPPF, set out in the 2017 Housing White Paper, the Government announced on 5 March 2018:

In the revised Framework we are proposing to make clear the criteria that must be satisfied before the release of Green Belt land may, in exceptional circumstances, be justified. We are proposing to state that, as well as optimising density and co-operating with neighbouring authorities, local authorities should give priority to suitable brownfield and land well-served by public transport.

We are proposing to create an expectation that loss of land from Green Belt should be off-set by means of compensatory improvements to environmental quality and access on remaining Green Belt land. We are proposing to make it explicit that rural exception sites can be created in Green Belt, and that development under neighbourhood development orders and changes of land-use for outdoor sport and recreation or provision of burial grounds is 'not inappropriate' in Green Belt if it preserves its openness and would not conflict with its purposes.²⁸⁰

3.5 Support for SME developers

Most of England's new housing is built by a small number of large firms. By 2012, 70% of homes in England were built by large firms operating on similar business models.²⁸¹ This concentration of market power is felt to inhibit competition and can exacerbate the impact of market shocks when all the large firms simultaneously reduce output. Section 3.2 of this paper considers the barriers that smaller and medium sized enterprises (SME) face in trying to compete for land.

Housebuilding requires considerable up-front investment, meaning that in most cases, new housing developers need access to finance. In common with the rest of the economy, finance was less readily available in the construction sector after the financial crisis, although this situation has improved.²⁸²

²⁷⁹ RTPI, Where should we build new homes? November 2016

²⁸⁰ MHCLG, Government response to the housing White Paper consultation: Fixing our broken housing market, 5 March 2018, pp23-25

²⁸¹ Shelter and KPMG (2015), <u>Building the homes we need: a programme for the 2015</u> government, p9

²⁸² BBA, <u>High street bank lending</u>, July 2016

For the housebuilding industry, a particular concern is access to finance for SME developers. The Aldermore Group, a bank specialising in finance to small businesses, commented in 2016:

...smaller developers continue to struggle with access to finance, with a recent industry survey showing that more than 50,000 construction and real estate firms have begun the year in 'significant' financial distress...unless more is done by lenders to increase funding to smaller regional developers, the potential for the industry to reach... [the Government's house building target]...will be less likely.²⁸³

Problems accessing finance can have an impact on house builders' ability to produce high quality housing, as well as on the overall capacity of the house building industry. With reduced access to upfront investment, house builders may choose to use cheaper, less skilled construction workers or lower quality materials. Both strategies together with cost saving can have a direct impact on the quality of completed homes.

Budget 2014 included a commitment:

To support SME access to finance, the government will create a £500 million Builders Finance Fund, which will provide loans to developers to unlock 15,000 housing units stalled due to difficulty in accessing finance.²⁸⁴

In July 2015, the then Housing Minister announced that the Fund would be extended; Spending Review and Autumn Statement 2015 said that the £1 billion Fund would be extended to 2020-21.285

October 2016 saw the launch of a £3 billion Home Building Fund under which builders, including SME builders, can obtain loan finance to assist with development costs and infrastructure work. <u>Autumn Budget 2017</u> announced a further £1.5 billion for this Fund "providing loans" specifically targeted at supporting SMEs who cannot access the finance they need to build." ²⁸⁶ The 2017 Budget also said: "The government will explore options with industry to create £8 billion worth of new guarantees to support housebuilding, including SMEs and purpose built rented housing." 287

In <u>Building the homes we need: a programme for the 2015 government</u> Shelter and KPMG recommended the **provision of government** guarantees for bank lending:

This would work through a guarantor bank, which would guarantee certain tranches of the loans to SME builders, conditional on the funding being used to develop homes. The loan guarantees would be made by government, but this doesn't mean that government would take all of the risk. Risk sharing arrangements would be put in place, to reduce the government's

²⁸³ Mortgages for business, <u>Smaller property developers struggling to access finance</u>, 18 January 2016

²⁸⁴ HC 1104, Budget 2014, March 2014, para 1.141

²⁸⁵ Cm 9162, November 2015, p41

²⁸⁶ HC 587, 23 November 2017, para 5.21

²⁸⁷ Ibid., para 5.22

risk and ensure that the guarantor bank remains incentivised to lend to those firms most likely to succeed. 288

This proposal was described as a 'mirror' of the Help to Buy: Mortgage Guarantee scheme (now closed). KPMG and Shelter argued that the biggest impact of such as scheme would be to improve the percentage of loan to value (LVT) that SMEs could achieve. Capital Economics estimated that reducing SME builders' funding costs and restoring their credit allocation to pre-2007 ratios would support the development of an extra 3,000 homes per year.²⁸⁹

SME developers are less able to withstand market shocks. This is illustrated by the fact that their share of total housing starts declined after each of the last two house price crashes. A factor that would reduce risk and improve confidence in the development process is house price stability. Shelter and KPMG called for the launch of a review led by the Bank of England "on the impact of house price volatility on the economy and the policies that would be required to stabilise prices relative to incomes over the long term." 290 They also called for a review of property taxation to consider "potential extra revenue for the affordable house building programme but also in the context of economic and housing market stability." 291

When giving evidence to the Treasury Select Committee on housing policy, Dame Kate Barker was asked what key housing measure she would introduce if given the opportunity, she said:

Dame Kate Barker: I fear that I would be Chancellor of the Exchequer for a very short time, because I would probably wish to put capital gains tax on your first property.

Chair: So it is the absence of a tax on imputed rent, for which most people consider the gains relief as a rough and ready substitute, that most concerns you. This is the abolition of schedule A.

Dame Kate Barker: Yes, it is. 292

The Lords Economic Affairs Select Committee considered changes to the taxation system and, while supporting amendments to Council Tax, the Committee concluded that "it is wrong to create specific tax rules, as is the case with recent changes to capital gains tax and inheritance tax, around housing." 293

The Home Builders Federation (HBF) published an analysis of the position of SME builders and possible measures to tackle the issue: Reversing the decline of small housebuilders: Reinvigorating entrepreneurialism and building more homes (2017).

²⁸⁸ Shelter and KPMG (2015), <u>Building the homes we need: a programme for the 2015</u> government, p64

²⁸⁹ Capital Economics, <u>Increasing investment in affordable homes</u>, 2014, section 6.4

²⁹⁰ Shelter and KPMG (2015), <u>Building the homes we need: a programme for the 2015</u> government, p67

²⁹¹ Ibid.

²⁹² HC 861, 7 December 2016, Q50

²⁹³ Select Committee on Economic Affairs, 1st Report of Session 2016-17, <u>Building More</u> Homes, HL Paper 20, 15 July 2016, para 253

On 29 January 2020, the Secretary of State, Robert Jenrick, confirmed the British Business Bank's ENABLE Build Programme would shortly begin guaranteeing new loans for local, independent construction businesses to deliver new homes.²⁹⁴ The Government has established this £1 billion guarantee scheme to allow smaller housebuilders to enter the market.

The Housing Minister, Christopher Pincher, referred to Government support for SMEs during a Westminster Hall debate on Housing and Planning on 3 March 2020:

We are supporting SME housebuilders with a package of measures to help the sector to grow and develop, including the home building fund, the housing growth and housing delivery fund, the ENABLE Build guarantee scheme, and our ongoing reforms to the planning system, more of which he will hear about in due course. We believe that SMEs have a key part to play by increasing their output, as the biggest home builders in our country will not meet the Government's housing building target alone. SMEs are well placed to help to deliver new homes, welcomed in their communities rather than resisted, and those homes will be built to last.295

3.6 The construction industry

For any package of solutions to deliver a step-change in housing supply, the construction industry must have capacity to be able to deliver. Several issues have been identified within the industry which require strategic intervention to address them.

Labour market and skills

The 2015 Government expressed concern that the "structure of industry training" is not sufficient to deliver the skilled workforce required to build enough adequate housing;²⁹⁶ The Chartered Institute of Builders reported that the construction sector would need to hire an additional "157,000 new recruits by 2021 in order to keep up with demand." ²⁹⁷

Arcadis, a built-environment design consultancy, elaborated on these concerns in 2015:

- Arcadis argued that if the government's target for building new houses was to be met, the industry would need to recruit 224,000 new people by 2019.
- The fact that the number of people joining the sector has **been declining** for some years led Arcadis to argue that there is a weak "pipeline of talent" into the house building sector.

The Chartered Institute of Building (CIOB) published The Real Face of Construction 2020 in February 2020. This report sets out the influence of the **UK** construction sector.

²⁹⁴ MHCLG Press Release, 29 January 2020

²⁹⁵ HC Deb 3 March 2020 c248WH

²⁹⁶ The Construction Index, Ministers tell industry leaders to sort out skills shortage, 1 February 2016

²⁹⁷ Infrastructure and Projects Authority, <u>Government construction strategy 2016-20</u>, March 2016, p9

- Arcadis found that many construction workers were **retiring** early, meaning that around 700,000 new recruits would be required just to replace the 2015 workforce by 2019.
- Another issue is a lack of relevant skills needed to build houses among existing construction workers. Arcadis reported that the following trades or professions were constraining house-building due to under-supply of labour: bricklayers, plasterers, architects and quantity surveyors.
- Training or re-training existing workers is more difficult in the construction sector compared with other sectors due to above average rates of self-employment and "the fragmentation of the supply chain". These factors make organising widespread training difficult.298
- Arcadis reported that many **construction workers were** operating in different sectors. But there was also evidence that people with relevant skills were operating in shrinking sectors (such as manufacturing), suggesting a potential source of new labour for the construction sector. 299

A further factor is the industry's reliance on non-UK born EU workers: 11% of construction workers were non-UK EU citizens, compared to 7% in the whole economy in 2016.³⁰⁰

Construction and house building trade associations have expressed concern that the UK's new relationship with the EU could adversely affect the supply of migrant labour, which, combined with the other labour issues mentioned above, could cause considerable "damage" to the sector's capacity. The Federation of Master Builders (FMB) said:

...It is now the government's responsibility to ensure that the free-flowing tap of migrant workers from Europe is not turned off...³⁰¹

In October 2019 the FMB reportedly called for construction industry input into Brexit preparations. 302

The Construction Sector Deal (July 2018) detailed the 2017 Government's framework for construction sector policies and made a number of commitments around skills and the construction labour force:

Reform the CITB to enable greater strategic leadership of training in the sector, based on recommendations from a review published in November 2017.

The CIOB's 2017 call for evidence found respondents were critical of construction quality training with 74% saying it was not taught effectively by educational establishments.

²⁹⁸ The Construction Index, Ministers tell industry leaders to sort out skills shortage, 1 February 2016

²⁹⁹ Arcadis, People and money: fundamental to unlocking the housing crisis, 2015, pp4-

House of Commons Library Briefing Paper CBP8069, Employment of other EU nationals in the UK, August 2017, p20

³⁰¹ Inside Housing, Builders: immigration rules must protect construction workers, 1 July 2016 [subscription required]

³⁰² PoliticsHome, Construction input needed for Brexit preparations, say FMB, 2 October

- An 'aspiration' of 25,000 new construction apprenticeships by 2020. Create 50 new apprenticeships standards that better reflect the skills needed by the modern construction work force.
- The Confederation of British Industry and the Trade Union Congress to work in partnership with Government to establish a National Retraining Partnership to work to give existing construction workers the skills they need for modern construction work.
- A new construction 'T-Level' technical qualification will be developed which will enable vocational construction training to be recognised.
- Invest £34 million to "scale up innovative training models across the country to support the delivery of 1.5 million new homes by 2022."303

On 16 November 2018, the Government reported on the allocation of £22 million from the Construction Skills Fund to 26 'hubs' at live construction sites which would train up "thousands of workers". 304

Innovation in construction

Innovation in construction methods and materials can mean more homes being produced quickly, cost-effectively and to modern standards. Among other things, this can increase the life-span of housing, improve energy efficiency and reduce the need for major repairs.

The UK construction industry has been accused of being slow to adopt technological and other innovations which are frequently used by house building industries in other countries.³⁰⁵

These innovations include:

- Increased use of data and data management in the design and planning of house building. This formed an important part of the Construction strategy 2016-20.
- Innovation in the way the workforce and businesses involved in house building are organised might provide a way to standardise house building and make the industry more efficient, according to Innovate UK.
- Mass produced modular components are a feature of commercial building but are less regularly used in house building in the UK. These methods reduce the time required to build houses and require less manpower. They also help to ensure standardised levels of quality and durability.

Adopting modern construction methods can also lead to increased productivity in the sector, meaning that fewer people are required to build the same number of houses.

The Housing White Paper said that the Government would consider how the planning system operates to support modern methods of construction (MMC) developments. (para 3.40)

BEIS, Construction Sector Deal, July 2018, pp14-16

³⁰⁴ MHCLG Press Release, 16 November 2018

³⁰⁵ Innovate UK, Construction industry summit, blog post, 18 September 2015

The 2015 Government launched its Accelerated Construction prospectus on 3 January 2017:

> Through our new Accelerated Construction programme, we now want to provide a tailored package of support to ambitious local authorities who would like to develop out surplus land holdings at pace. The programme aims to deliver up to 15,000 homes (housing starts) on central and local surplus public sector land in this Parliament through £1.7 billion of investment. In doing so, we want to use Accelerated Construction to tackle broader constraints to seeing more homes built. The programme is designed to support our market diversification objectives by supporting non-major builders and help tackle the construction skills gap, including through greater use of Modern Methods of Construction (MMC).306

During a speech to the Northern Powerhouse Summit on 5 July 2018, then Business Secretary, Greg Clark, announced £420 million **investment in construction technology**. The Government is contributing £170 million and industry is contributing £250 million to innovation in construction techniques and materials. 307

The Government response to the HCLG Select Committee's report. Modern methods of construction 308 was published in September 2019. 309 Pages 4-6 provide a progress update on the Government's MMC programme at that time.

The Farmer Review's recommendations 2016

A combination of these issues led the 2015 Government to commission research from the Construction Leadership Council into how the industry's skills and manpower problems might be overcome. The Farmer Review of the UK Construction Labour Model: 'Modernise or die' was published in December 2016. The review concluded that the construction industry and clients that rely on it were "at a critical juncture". The following symptoms of failure and poor performance were identified:

- Low productivity.
- Low predictability.
- Structural fragmentation.
- Leadership fragmentation.
- Low margins, adversarial pricing models and financial fragility.
- Dysfunctional training funding and delivery model.
- Workforce size and demographics.
- Lack of collaboration and improvement culture.
- Lack of R&D and investment in innovation.

The Housing White Paper said that the Accelerated Construction Programme and Home Builders' Fund would create new opportunities for the use of modern methods of construction. (para 3.40)

³⁰⁶ DCLG, Accelerated Construction: expressions of interest, 3 January 2017

The Planner, "£420 to be invested in smart construction", 5 July 2017

³⁰⁸ HC 1831, Modern methods of construction, Session 2017-10, 3 July 2019

³⁰⁹ <u>CP 168</u>, September 2019

Poor industry image.³¹⁰

Amongst these, the review identified the industry's workforce size and demographic as "the real ticking time bomb." There was potential, according to the review, for the workforce to decline by 20-25% within a decade:

This scenario has never been faced by UK construction before and would be a capacity shrinkage that would render the industry incapable of delivering the levels of GDP historically seen. Just as importantly, it would undermine the UK's ability to deliver critical social and physical infrastructure, homes and built assets required by other industries to perform their core functions.³¹¹

The review proposed the establishment of a **tripartite covenant** "between the construction industry, its end clients (private and public) and government" with the latter acting as a strategic initiator to pump prime change.³¹²

The review's ten headline recommendations are set out below:

- 1 Construction Leadership Council (CLC) to have strategic oversight of the implementation of the review's recommendations and evolve to coordinate and drive the process of delivering the industry change programme.
- 2 Construction Industry Training Board (CITB) to be comprehensively reviewed and a reform programme instituted.³¹³
- Industry, clients and government to work together leveraging CLC's Business Models workstream activity, to improve relationships and increase levels of investment in R&D and innovation by changing commissioning trends from traditional to pre-manufactured approaches.
- Industry, clients and government, supported by academic expertise and leveraging CLC's Innovation workstream activity, to organise to deliver a comprehensive innovation programme. Programme to be aligned to the market and generate a new shape of demand across the industry with a priority on residential construction.
- A reformed CITB to look to reorganise its grant funding model for skills and training aligned to what a future modernised industry will need. Bodies to play a more active role in ensuring training courses produce talent appropriate for a digitally enabled world.

A review of CITB opened in February 2017 and closed in March 2017. The Government decided that CITB should be retained but reformed. The report of the review was published in November 2017.

A new route into construction launched in September 2019. An apprenticeship levy has operated since 6 April 2017. (Housing White Paper para 2.33)

³¹⁰ Farmer Review of the UK Construction Labour Model: 'Modernise or die', December 2016, p7

³¹¹ Ibid., p8

³¹² Ibid., p10

Building Support: the review of the Industry Training Boards was published in November 2017

- 6 A reformed CITB or stand-alone body should be challenged and empowered to deliver a more powerful public facing story and image for the holistic 'built environment' process. To include an outreach programme to schools and draw on existing industry exemplars and a vision for the industry's future state.
- Government to recognise the value of the construction sector as 7 part of its industrial strategy and be willing to intervene by way of appropriate further education, planning and tax/employment policies to help establish and maintain appropriate skills capacity.
- 8 Government to provide an 'initiation' stimulus to innovation in the housing sector by promoting the use of pre-manufactured solutions through policy measures. To be prioritised either through the conditional incentivisation of institutional development and investment in the private rented sector: the promotion of more pre-manufactured social housebuilding through Registered Providers; direct commissioning of premanufactured housing; or a combination of any of the above.
- 9 Government, as part of its housing policy planning, should work with industry to assemble and publish a comprehensive pipeline of demand in the new-build housing sector. This should be along the same lines as the National Infrastructure Pipeline, seeking to bring private developers and investors into this as far as possible to assist with longer term innovation and skills investment planning.
- 10 In the medium to longer-term, particularly if a voluntary approach does not achieve the necessary step-change, government to consider introducing a charge on business clients for the construction industry to further influence commissioning behaviour and to supplement funding for skills and innovation at a level commensurate with the size of the industry. The charge should be set at no more than 0.5% of construction value with a clear implementation timetable. Clients would be able to avoid payment by showing how they are contributing to industry capacity building and modernisation. 314

A <u>schedule of responses to the review</u> was published in 2016 while the Government's response was published in a letter of 19 July 2017:

Since its publication in October, we have been incorporating the review's findings and recommendations into policy development. The attached annex sets out more fully how the Government has responded to each of Mark's recommendations. In particular, Mark's recommendations influenced the measures in the Housing White Paper to support increased housing supply, and helped inform the review of the Construction Industry Training Board (CITB).315

The Government will work with the CLC to challenge housebuilders and companies to deliver more training. (Housing White Paper para 2.33)

³¹⁴ Farmer Review of the UK Construction Labour Model: 'Modernise or die', December 2016, p11

Government Response to the Farmer Review, 19 July 2017

4. Housing White Paper: additional proposals

The sections below cover key commitments in the 2017 Housing White Paper which are not referred to elsewhere in this paper.

4.1 A standard method for calculating housing need

The Neighbourhood Planning Act 2017 contains provisions to ensure that all areas must be covered by a plan – new powers enable intervention to ensure that plans are put in place. The White Paper said that the current approach to assessing housing requirements as part of the planning process is "particularly complex and lacks transparency" – the NPPF does not provide guidance on how housing need should be calculated. 316 The Government proposed:

- a more standardised approach to the assessment of housing need which is "more realistic about current and future housing pressures." This assessment will take account of the needs of specific groups, e.g. older people and the disabled. The proposed methodology will be subject to consultation;
- councils will be incentivised to use the new approach; and
- by April 2018 the new methodology for calculating objectively assessed need would apply as the baseline for assessing five-year housing land supply and housing delivery.³¹⁷

Consultation on <u>Planning for the right homes in the right places</u> took place between 14 September and 9 November 2017. The paper included proposals on a standard method of calculating local authorities' housing need. A summary of responses and the Government's view on the way forward was published on 5 March 2018: Government response to the planning for the right homes in the <u>right places consultation</u>. The Government published <u>How is a minimum</u> annual local housing need figure calculated using the standard method? alongside the revised NPPF in July 2018. In addition, the 2017 Government said that consideration would be given to adjusting the methodology after new household projections were released in September 2018.³¹⁸

On publication of the new household projections, the Government noted that they would "lead to a significant reduction in the overall numbers generated by the standard method for assessing local housing need." A <u>Technical consultation on updates to national planning policy</u> and guidance, was published on 26 October 2018 – responses were accepted up to 7 December 2018. The paper set out the Government's reasons for deciding **not** to change its aspirations in terms of new

Savills made the point that assessed need in England using the new methodology should add up to at least 300,000 new homes per year.

³¹⁶ Cm 9352, Fixing our broken housing market, February 2017, para 1.12 ³¹⁷ Ibid., paras 1.12-16

³¹⁸ MHCLG, National Planning Guidance website, [accessed 8 August 2018]

housing supply. 319 The Government response to the technical consultation (February 2019) argued that, although more than half the respondents to the consultation had disagreed with the proposal that the demographic baseline for the standard method should be the 2014based household projections, this was "the most appropriate approach for providing stability and certainty to the planning system in the shortterm". The Government said that the more recent projections should not be used as a justification for lower housing need.

The NPPF 2019 refers to delivering a sufficient supply of homes, saying at paragraph 60 that the standard method should be used "unless exceptional circumstances justify an alternative approach which also reflects current and future demographic trends and market signals." The <u>PPG on housing need assessment</u> was updated again in February 2019, setting out why the baseline for the standard method is the 2014-based household projections. It says that plans not based on the standard method will be scrutinised more closely at examination; any method relying on the 2016-household projections will not be considered to be consistent with paragraph 60.

The pressure of expectation placed on authorities with high demand and low affordability was welcomed by some, including the NHF. However, commentators raised the issue of local authorities in areas of lower demand cutting their land supplies where new housing could drive improvements in quality and regeneration. The fact that the figure of assessed need does not break down into housing types was also raised.320

4.2 A housing delivery test

A new test was proposed to "ensure local authorities and wider interests are held accountable for their role in ensuring new homes are delivered in their area." 321 The test would be designed to show whether the number of houses built is below target and provide a mechanism for establishing why this is happening and, where necessary, trigger policy responses to ensure more land comes forward:

The first assessment period will be for financial years April 2014 – March 2015 to April 2016 – March 2017.

To transition to a housing delivery test we propose to use an area's local plan (or, where relevant, the figure in the London Plan or a statutory Spatial Development Strategy) where it is up-to-date (less than 5 years old) to establish the appropriate baseline for assessing delivery. If there is no up-to-date plan we propose using published household projections for the years leading up to, and including, April 2017 - March 2018 and from the financial year April 2018 - March 2019, subject to consultation, the new standard methodology for assessing housing need.

In line with responses to our previous consultation, housing delivery will be measured using the National Statistic for net

³¹⁹ MHCLG, <u>Technical consultation on updates to national planning policy and</u> guidance, 26 October 2018

³²⁰ NHF, Initial thoughts on the new National Planning Policy Framework, 26 July 2018

³²¹ Cm 9352, Fixing our broken housing market, February 2017, para 2.47

additional dwellings over a rolling three year average. Where under-delivery is identified, the Government proposes a tiered approach to addressing the situation that would be set out in national policy and guidance, starting with an analysis of the causes so that appropriate action can be taken:

- From November 2017, if delivery of housing falls below 95% of the authority's annual housing requirement, we propose that the local authority should publish an action plan, setting out its understanding of the key reasons for the situation and the actions that it and other parties need to take to get home-building back on track.
- From November 2017, if delivery of housing falls below 85% of the housing requirement, authorities would in addition be expected to plan for a 20% buffer on their fiveyear land supply, if they have not already done so.
- From November 2018, if delivery of housing falls below 25% of the housing requirement, the presumption in favour of sustainable development in the National Planning Policy Framework would apply automatically (by virtue of relevant planning policies being deemed out of date), which places additional emphasis on the need for planning permission to be granted unless there are strong reasons not to.
- From November 2019, if delivery falls below 45% the presumption would apply.
- From November 2020, if delivery falls below 65% the presumption would apply.

The phased introduction of the housing delivery test consequences will give authorities time to address under delivery in their areas, taking account of issues identified in their action plans and using the 20% buffer to bring forward more land. 322

In response to feedback on the test, the 2017 Government said:

While acknowledging respondents' concerns that housing delivery is not wholly within the control of local authorities, the Government believes that, as part of the wider changes to planning policy, the Housing Delivery Test has a significant role to play in helping to deliver authorities' housing commitments. The Government welcomes the general support for these specific recommendations, and proposes to reflect them in the revised Framework and guidance

Concern that a plan's annual requirement does not take fluctuations into account has been recognised. Where appropriate, stepped trajectories and requirements will be taken account of in the baseline. Steps will also be taken to prevent penalising ambitious authorities. The Government acknowledges the concerns raised about using household projections and new standard methodology for Local Housing Need as the baseline in the absence of an up to date plan. However, this will not apply where local authorities have an up to date plan in place and the Government expects authorities to move toward Local Housing Need based plans as soon as possible. In assessing delivery, the Government will also ensure that the delivery of communal

accommodation is also included in the Housing Delivery Test calculation.323

The <u>Housing Delivery Test measurement rule book</u> was published on 24 July 2018. The planning consequences of not meeting the Housing Delivery Test are set out in paragraph 75 of the revised NPPF.

4.3 Build to rent

The 2017 Housing White Paper identified a need for more good quality privately rented homes. The 2015 Government wanted to build on the work of the Private Rented Sector Taskforce to attract "major institutional investment in new large-scale housing which is purposebuilt for market rent." 324 A separate consultation exercise was initiated, <u>Planning and affordable housing for Build to Rent - a consultation</u> paper, the key proposals of which were to:

- amend the NPPF so authorities know they should plan proactively for Build to Rent developments where there is a need and to make it easier for developers to offer private rented homes at affordable rents instead of other forms of affordable housing; and
- ensure family friendly tenancies of three or more years are available for tenants that want them on schemes benefiting from changes introduced by the Government. 325

The <u>outcome</u> of this consultation was published in August 2017. 326 The revised NPPF includes build-to-rent schemes in the definition of affordable housing. 327

³²³ MHCLG, Government response to the housing White Paper consultation: Fixing our broken housing market, 5 March 2018, p52

³²⁴ Cm 9352, Fixing our broken housing market, February 2017, paras 3.20-21

³²⁵ Ibid., para 3.23

³²⁶ MHCLG, Planning and affordable housing for build to rent: Summary of consultation responses, August 2017

³²⁷ MHCLG, National Planning Policy Framework, 24 July 2018, Annex 2

About the Library

The House of Commons Library research service provides MPs and their staff with the impartial briefing and evidence base they need to do their work in scrutinising Government, proposing legislation, and supporting constituents.

As well as providing MPs with a confidential service we publish open briefing papers, which are available on the Parliament website.

Every effort is made to ensure that the information contained in these publicly available research briefings is correct at the time of publication. Readers should be aware however that briefings are not necessarily updated or otherwise amended to reflect subsequent changes.

If you have any comments on our briefings please email <u>papers@parliament.uk</u>. Authors are available to discuss the content of this briefing only with Members and their staff.

If you have any general questions about the work of the House of Commons you can email hcenquiries@parliament.uk.

Disclaimer

This information is provided to Members of Parliament in support of their parliamentary duties. It is a general briefing only and should not be relied on as a substitute for specific advice. The House of Commons or the author(s) shall not be liable for any errors or omissions, or for any loss or damage of any kind arising from its use, and may remove, vary or amend any information at any time without prior notice.

The House of Commons accepts no responsibility for any references or links to, or the content of, information maintained by third parties. This information is provided subject to the <u>conditions of the Open Parliament Licence</u>.